

Legal Department

American Electric Power 1 Riverside Plaza Columbus, OH 43215-2373 AFP.com

May 24, 2021

Ms. Tanowa Troupe, Secretary Ohio Power Siting Board 180 East Broad Street Columbus, Ohio 43215

RE: In the Matter of the Letter of Notification for the Hillsboro-Millbrook Park 138 kV Circuit Rebuild Project Case No 21-268-EL-BLN Proof of Compliance with O.A.C. 4906-6-07 and 4906-6-08

Dear Ms. Troupe:

AEP Ohio Transmission Company, Inc. hereby files this proof of compliance with the notice requirements set forth in Rules 4906-6-07 and 4906-6-08 of the Ohio Administrative Code for the above-referenced project applications:

- 1. In accordance with O.A.C. 4906-6-07(A)(1), AEP Ohio Transmission Company, Inc. served a copy of the Letter of Notification to each required chief executive officer or public agency head on May 14, 2021 and May 17, 2021.
- 2. In accordance with O.A.C. 4906-6-07(A)(2), AEP Ohio Transmission Company, Inc. served a copy of the Letter of Notification to the main public libraries on May 14, 2021.
- 3. In accordance with O.A.C. 4906-6-07(A)(3), AEP Ohio Transmission Company, Inc. maintains information on the website for each project as to how to request a copy of the Letter of Notification.
- 4. In accordance with O.A.C. 4906-6-08(A), AEP Ohio Transmission Company, Inc. published public notices of the Letter of Notification in newspapers of general circulation in the project's area on May 18, 2021 and May 19, 2021.
- 5. In accordance with O.A.C. 4906-6-08(B), AEP Ohio Transmission Company, Inc. mailed a letter describing the project to each property owner and affected tenant via first class mail on May 17, 2021. The letter met all the requirements of this rule.

Tanner S. Wolffram Christen M. Blend Senior Counsel – Regulatory Services (614) 716-2914 (P) (614) 716-1915 (P) tswolffram@aep.com cmblend@aep.com

Respectfully submitted,

/s/ Tanner S. Wolffram

Tanner S. Wolffram (0097789)
Christen Blend (0086881)
Counsel for AEP Ohio Transmission Company, Inc.

cc: Jon Pawley



May 11, 2021

IMPORTANT INFORMATION ABOUT YOUR PROPERTY

«Landowner»
«Mailing_Address»
«City», «State» «Zip_Code»

RE: Letter of Notification

Hillsboro-Portsmouth 138-kV Transmission Line Rebuild Project Filed as Hillsboro-Millbrook Park 138 kV Circuit Rebuild Project

Case No. 21-0268-EL-BLN

Dear Neighbor,

You are receiving this letter because public records show you own property or live near a proposed electric transmission project.

AEP Ohio representatives announced the Hillsboro-Portsmouth 138-kV Transmission Line Rebuild Project last fall. The project upgrades 52 miles of 138-kilovolt (kV) transmission line in Adams, Highland, Pike and Scioto counties. The improvements help increase electric reliability in the area and replace 1943-1960 vintage wooden poles and wire. Construction begins this fall and conclude in fall 2025.

We have filed the project with the Ohio Power Siting Board (OPSB) as the Hillsboro-Millbrook Park 138 kV Circuit Rebuild Project.

Please see Page 3 of this document for key regulatory information associated with this project.

You may comment on this project by:

- Calling Maggie Beggs at (380) 205-5178.
- Sending an email to mrbeggs@aep.com.
- Sending your comments directly to the OPSB at 180 East Broad Street, Columbus, Ohio, 43215-3793. You may also contact the OPSB at (866) 270-6772 or contactopsb@puc.state.oh.us. (Note: You can file petitions to intervene in the OPSB process to the siting board up to 10 days following the public notice announcing the project).

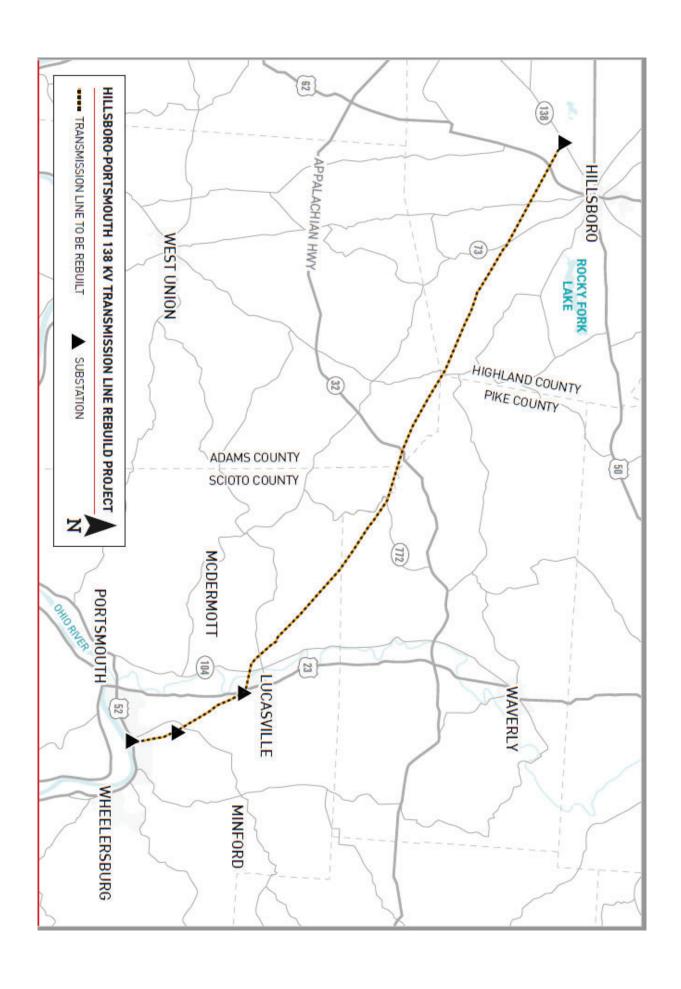
The following map shows the project area. Please use this map only as a general guide due to its reduced scale and limited detail.

Feel free to contact me and I would be happy to answer any questions about this project.

Sincerely,

Maggie Begge

Maggie Beggs Project Outreach Specialist AEP Ohio





Hillsboro-Millbrook Park 138 kV Circuit Rebuild Project Regulatory Information Q&A

Representatives of AEP Ohio Transmission Company, Inc., (AEP Ohio Transco) have prepared and filed a Letter of Notification to the State of Ohio Power Siting Board (OPSB) for this proposed project. We must complete this filing when we make certain changes to our transmission facilities, according to Rule 4906-6-01, et. seq., of the Ohio Administrative Code.

What is the name and docket number for this project filing?

The company has filed this project with the OPSB as the Hillsboro-Millbrook Park 138 kV Circuit Rebuild Project Case No. 21-0268-EL-BLN.

What happens now that the letter has been filed?

The Letter of Notification to construct, operate and maintain this facility awaits review by the OPSB.

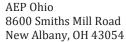
Where can I find physical copies of the Letter of Notification?

Copies of the actual Letter of Notification, including specific details about the location and construction, are available for public inspection at the following locations:

- Hillsboro Public Library, 10 Willettsville Pike, Hillsboro, OH 45133
- W. Gordon Ryan Library, 103 Lucasville-Minford Road, Lucasville, OH 45648
- Portsmouth Public Library, 1220 Gallia Street, Portsmouth, OH 45662
- Ohio Power Siting Board, 180 East Broad Street, Columbus, Ohio, 43215-3793 (866) 270-6772 contactopsb@puc.state.oh.us

Where can I find electronic copies of the Letter of Notification?

Electronic versions of the Letter of Notification are available at http://www.aeptransmission.com/ohio/ and at the OPSB website at http://opsb.ohio.gov. Search under current cases for Case No. 21-0268-EL-BLN.





May 11, 2021

«OFFICE» «ATTENTION» «ADDRESS» «CITY», «STATE» «ZIP»

RE: Letter of Notification

Hillsboro-Millbrook Park 138 kV Circuit Rebuild Project

Case No. 21-0268-EL-BLN

Dear «ADDRESSEE»:

You are receiving this letter because we wanted to let you know about a proposed transmission project in your area.

AEP Ohio representatives announced the Hillsboro-Portsmouth 138-kV Transmission Line Rebuild Project last fall. The project upgrades 52 miles of 138-kilovolt (kV) transmission line in Adams, Highland, Pike and Scioto counties. The improvements help increase electric reliability in the area and replace 1943-1960 vintage wooden poles and wire. Construction begins this fall and concludes in fall 2025.

Please see the attached Letter of Notification, which we must submit to the Ohio Power Siting Board (OPSB) when we make certain changes to our transmission facilities. The submission complies with Rule 4906-6-01, et. seq., of the Ohio Administrative Code. We filed this project as the Hillsboro-Millbrook Park 138 kV Circuit Rebuild Project, Public Utilities Commission of Ohio Case No. 21-0268-EL-BLN.

The Letter of Notification to construct, operate and maintain this facility awaits review by the OPSB. Please make this Letter of Notification available to the public. We are also communicating with landowners in the project area.

Please contact me at (380) 205-5178 or mrbeggs@aep.com if you would like an electronic copy of the Letter of Notification or if you have any questions about this project.

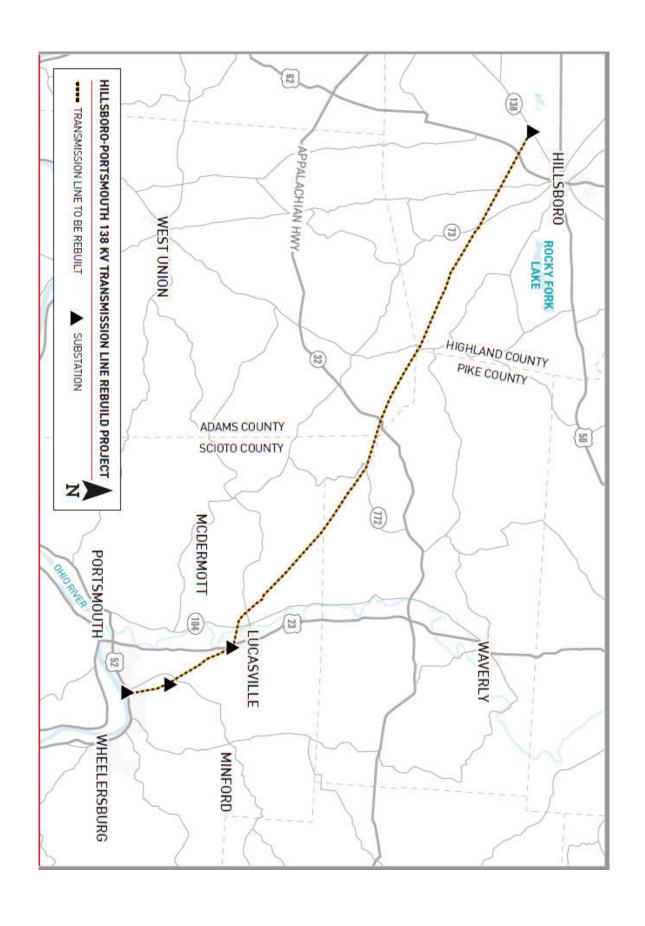
Sincerely,

Maggie Beggs

Project Outreach Specialist

Maggie Begge

AEP Ohio



Affidavit Proof of Publication

I, Walt Dozier, do herby attest that the AEP Legal Notices did appear in the following newspaper(s) as ordered:

West Union Peoples Defender

05/19/2021

State of Ohio County of Franklin

On this day, the ______ day of May 2021 before me, ________, the undersigned Notary Public, personally appeared Walt Dozier, proved to me on the basis of satisfactory evidence to be the person whose name was subscribed to the within instrument and acknowledged that he executed it.

Witness my hand and official seal.

Notary Public

CHANA L POWELL Notary Public State of Ohio My Comm. Expires November 25, 2025

Affidavit Proof of Publication

I, Walt Dozier, do herby attest that the AEP Notices did appear in the following newspaper(s) as ordered:

Hillsboro Times Gazette

5-18-2021

Date

State of Ohio County of Franklin

On this day, the ______ day of April 2021 before me, was the undersigned Notary Public, personally appeared Walt Dozier, proved to me on the basis of satisfactory evidence to be the person whose name was subscribed to the within instrument and acknowledged that he executed it.

Witness my hand and official seal.

Notary Public

CHANA L POWELL Notary Public State of Ohio My Comm. Expires November 25, 2025

Affidavit Proof of Publication

I, Walt Dozier, do herby attest that the AEP Notices did appear in the following newspaper(s) as ordered:

Portsmouth Daily Times

5-18-2021

State of Ohio County of Franklin

On this day, the _____ day of April 2021 before me, WALL DOZIEZ, the undersigned Notary Public, personally appeared Walt Dozier, proved to me on the basis of satisfactory evidence to be the person whose name was subscribed to the within instrument and acknowledged that he

executed it.

Witness my hand and official seal.

CHANA L POWELL Notary Public State of Ohio My Comm. Expires November 25, 2025

APG MEDIA OF OHIO

Affidavit of Publication The State of Ohio Pike County Ohio

Account: 810067 Ticket: 626403 RE: AEP-Ohio

Before, the undersigned, a Notary Public of said County and State, duly commissioned, qualified, and authorized by law to Administer oaths, personally appeared Paula Keplar, Who Being first duly sworn, deposes and says: that he or she is the Agent Of The Pike County News Watchman published, issued and entered as second class Mail in the city of Piketon: that he or she is authorized to make this Affidavit and sworn statement: that the notice or other legal advertising, A true copy of which is shown here to, was published in The Pike County News Watchman On the following date(s)

Signature of sworn person above

Sworn to and subscribed before me this

Signature of Notary Public

Cost of Advertising: \$430.95 Published on: 5/19/21

APG Media of Ohio 9300 Johnson Rd Athens, Ohio 45701 FED ID 61-1731416



ACOVSD from Page 1

allow them to make that decision on that, I think decision on that. I think that's the only right thing in this situation to do. Do I have an issue with the way you have spent the dol-lars? Absolutely I do not. I understand that this build-ing is 45 years old, I went here. I understand all of that, but I think it's time in this day and this era, with the way that the taxes are that you allow us to make that decision again. You have a fiduciary responsi-bility to the taxpayer," said

Johnson.

Allow the taxpayer to make that decision and to put it back to you, she said.

"My name is Susan Pow-" ell. I'm also a taxpayer. My husband and I own about husband and I own about 530 acres, and we farm that, just the two of us. We work really hard to do that, but it takes \$10,000 of — we pay taxes and insurance — and we have to pay that out before we ever see a direct profit. So see a dime of profit. So, if we have a bad year, we still have to pay \$10,000, and we get what's left. I understand maintenance. understand maintenance, we do it on the farm every day. I understand that, and I understand there's a lot of responsibilities here. I get that, too, but I'm also with Holly Johnson. I think that it should go back on the ballot and let us vote for it. I have no problem paying taxes, my children paying taxes, my children are grown, but I have grandchildren that go to school. I have no problem with that. But it should be my choice, my choice to vote on where that money one. You shouldn't be able goes. You shouldn't be able to move money like this," said Powell.

I think it's wrong, she

said.
"This is like coming "This is like coming in the back door. People can't be here at 5 o'clock to come here and state their point and purpose for this, they're at work. I luckily can take the time off from the farm to come, but I

think it should be given the think it should be given the right to every voter in this county to do that. They should have that right, and you're not giving the people a right, you're just trans-ferring money over to do what you need to do and I what you need to do, and I get that. But ask me first. You're spending my money without asking me. You without asking me. You need to give people a voice, a chance, they'll vote and they'll do what's right. I'll vote and do what's right, but give me my chance," said Powell.

Powell said it should be her concerturity and her

her opportunity and her chance to vote on how her tax dollars are spent. "My name is Talitha

"My name is Ialitha Parks. I actually have a concern [about] the gen-eral awareness of our com-munity. They have no idea what's going on. I've tried to speak with some of them and the people who have complained about taxes and stuff like that, and I said, well, have you attend-ed any of the school board ed any of the school board meetings, are you aware of what's going on? They actu-ally have no clue. I know it was printed in the paper, but I, myself, couldn't even understand it. I had to ask my husband to simplify it for me and that's why it for me and that's why I'm here, also, 5 o'clock I started a new job today. I had to ask off early to be had to ask off early to be able to be here to attend. If there was a way that we could make sure that our community is aware of what's going on, I think most of them would agree with Holly and [Susan]. I love children, "exid Parks

love children," said Parks. Anybody who knows her knows that their interest

knows that their interest is what she puts first, first and foremost, she said. "I believe our community would do the same if it was allowed to go on the levy, something that we as a community could yote upon. So, I think that, first of all, there's not enough awareness, not a lot of peo-ple know what's going on, so this is kind of happening in the back door, or behind their back. I think that

they're going to be pretty they re going to be pretty upset when they realize what's going on. I know the people that I've spoker with have. So, there's a lot of property owners who have no clue what's going on or whet's being decided. on or what's being decided for them. So, even if everybody doesn't agree with us, they should be able to understand in their own understand in their own language what is being asked of them and what is being done on their behalf. If there was some type of communication, some type of other parting leads of other posting [aside from the newspaper], or anything like that that we could do to make the com munity more aware," said

Our children are our community, so it needs to be done with as much involvement from our com-munity as possible, she

said. "We do appreciate your input, that's why we opened this up this evening. It's been being evening. It's been being discussed for several months. I don't know how many of you read the board minutes in the newspaper, but it's been in there a few times. We've spent a lot of money in the last few yourse, with you shillers. vears with new chillers. roofing; a lot of people use these buildings every day, so you have to understand so you have to understand the wear and tear is a lot. If we don't have that money to fix them up — we're so proud of our buildings, and they're lovely as old as they are — they are lovely because we've been able to maintain them. This was a way we thought we could continue to do that, could continue to do that, and still give the taxpayers some money back for what you've been paying," said ACOVSD Board member Judy Campbell.

The board completed the rest of their agenda items.

The board completed the rest of their agenda items. With no more business before the board, the meet-

ing was adjourned. Meeting minutes will be approved by the board at the next meeting, subject

Adams County Library News

Get ready for some

Get ready for some summer reading! The Adams County Public Library's 2021 Summer Reading Program "Tails and Tales" begins Tues-day, June 1 and will end Saturday, July 31, Children, teens, and adults can sign up at their local library branch or online via Beanstack to read books and earn prizes. The reading comple-tion goals for each age group are as follows: Kids (0-9) = 300 pages; Teens (10-17) = 600 pages; and Adults (18+) 1,000 pages. In addi-= 1,000 pages. In addition to physical books, eBooks, and audiobooks also count toward your reading goal. For young children, books read to them will also count. You can begin signing up for can begin signing up for our Summer Reading our Summer Reading Program on June 1. We would like to thank the sponsors who support the Summer Reading Program, including the Friends of the Manchester Library, Friends of the North Adams Library, Friends of the West Union Library, the Peebles Magazine Club, and many local busi-

For this year's Summer For this year's Summer Reading Program, we also resume our in-person summer programming. Although the number of programs will be limited and will require par-ticipants to pre-register, wear masks, and practice social distancing, each library has some exciting programs planned. To kick off our "Tails and Tales" Support Pead Tales" Summer Read-Tales" Summer Read-ing Program, join us for our Family Traditions Animal Adventures Pet-ting Zoo. Ryen Shiveley and some of his animal ambassadors will visit each library branch so



Join Peebles Library Programmer, Sabrena Johnson, every Wednesday at 11 a.m. for Outdoor Storytime. Library

you can meet and learn more about these fascimore about these fasci-nating creatures. Each library will have different animals showcased, and each library's program will be on different days from 10 a.m. – 12 p.m. The dates this program will be at each library are as follows: West Union Library (937-544-2591) – Monday, June 7; Peebles Library (937-587-2085) Library (937-587-2085)

- Tuesday, June 8; North
Adams Library (937386-2556) – Wednesday,
June 9; and Manchester
Library (937-549-3359)

Library Luca 10, Space Thursday, June 10. Space is limited, so secure your spot by calling your local library using the phone numbers above. This event is supported by the State Library of Ohio with federal funds from the Institute of Museum

and Library Services.
Don't forget, the last
day of each Adams County Public Library branch's
Curbside After School Meal Program are as fol-lows: West Union Library - Monday, May 17; Pee-bles Library – Tuesday, May 18; North Adams Library - Wednesday. May 19; and Manchester Library – Thursday, May 20. In this program, chil-dren, ages 18 and under, are eligible to receive a bag of seven balanced meals for the week, along

and caregivers can pick up these meals from 3 - 5 p.m. on the days listed above by calling the library upon their arrival up the and stating the child's name. The meals for this program are provided by the Children's Hunger

worth Blood Center will hold a blood drive at the Peebles Library on Tuesday, May 25 from 12 - 6 p.m. in honor of Wildlife Officer Kevin Behr. Any and all healthy adults are welcomed to donate much-needed, lifesaving blood for use in saving blood for use in our region. To schedule your appointment at the Peebles Library's Blood Drive, please call Hox-worth at (513) 451-0910 or visit the link on our website: adamscolibrary

org. Library Resource Spot-light: Wondering what type of snake you saw in your yard? Check out :What's That Snake?", an online resource that helps you identify snakes common in and around Ohio. You'll answer a few simple questions with pictures to help you match your snake to one of Ohio's 30 species and subspecies of snakes, including its three ver omous species. This website also includes information about popu lar snake myths, as well as breed specific informa-tion about each species like their habitat, body

length, and diet.
All Adams County Public Library locations are open from 10 a.m. p.m. Monday through Thursday, and from 10 a.m. - 5 p.m. Friday and Saturday. For updates and digital resources, please check our social media and website

NOTICE OF PROPOSED MAJOR UTILITY FACILITY

AEP Ohio and AEP Ohio Transmission Company, Inc. (AEP Ohio Transco) representatives plan electrical upgrades to improve reliability in Highland, Adams, Pike and Scioto countles. Company representatives announced the Hillsboro-Portsmouth 138-kV Transmission Line Rebuild Project Last fall. The project upgrades 52 miles of 138-kilovolt (kV) transmission line.

Company officials expect construction to begin this fall and conclude fall 2025.

AEP Ohio Transco representatives filed a Letter of Notification with the Ohio Power Siting Board (IDPSB) as the Hillsboro-Millbrook Park 138 kV Circuit Rebuild Project, Case No. 21-0268-EL-BLN. The Letter of Notification to construct, operate and maintain this facility awaits OPSB review.

The OPSB accepts motions to intervene in the Letter of Notification up to 10 days following the publication date of this notice. The requirements to intervene are included in Nitul 4904.5-12 of the floib Administrative Code. Please address motions to Ohio Power String Board, 180 E. Broad St, Columbus, Ohio, 42315-3793 and cite Case No. 21-1208-EL-ELN.

The accompanying map shows the project area. Please use this map only as a general guide due to its reduced scale and limited detail. Copies of the Letter of Notification, including specific details about the location and construction, are available for public inspection at the following locations:

Hillsbore Public Library, 10 Usucasville-Minlord Road, Lucasville, OH 45433

W. Gordon Ryan Library, 105 Lucasville-Minlord Road, Lucasville, OH 45648
Portsmouth Public Library, 120 Solida St, Portsmouth, OH 45600 onto Power String Doars, 180 E Broad St, Columbus, Ohio, 43215-3793, (866)
270-6772, contactopstilipuc.state.oh.us

HILLSBORO ROCKY FORK (138 MCDERMOTT (184 WEST UNION WHEELERSBURG ▲ SUBSTATION PORTSMOUTH SUBSTATION

TRANSMISSION LINE TO BE REBUILT

Electronic versions of the Letter of Notification are available at aeptransmission.com/ohio/ and at the OPSB website at http://opsb.ohio.gov. Search under current cases for Case No 21-0268-EL-BLN.

The following local city and county government officials have been served with a copy of the application as required by OPSB regulations:

The following local city and county government officials have been served with a copy of th Highland County Board of Commissioners, Jeff Duncan, Terry Britton, David Daniels Highland County Soil & Water Conservation District, Pam Bushelman Adams County Soil & Water Conservation District, Pam Bushelman Adams County Soil & Water Conservation District, Bill Wickerham, Jack Hazelbaker Pike County Board of Commissioners, Blaine Beekman, Jerry Miller, Tony Montgomery Scioto County Board of Commissioners, Sotie Powell, Bryan Davis, Catty, Coleman Franklin Township Board of Trustees, Ronald Anderson, Jeffrey Evans, Thomas Perdue Tranklin Township Board of Trustees, David Chaney, David Crues, Karen McBee Jackson Township Board of Trustees, Parklind, Jon Kelch, Jarry Williams, Liberty Township Board of Trustees, Parklind Mark, Jon Kelch, Jarry Williams, Liberty Township Board of Trustees, Alexand Barrera, Kewin Fawley, Kenny Harless, Washington Township Board of Trustees, Alexand Barrera, Kewin Fawley, Kenny Harless, Washington Township Board of Trustees, Heath Melford, Donnie Dyke, David Kinnison Mifflin Township Board of Trustees, Mickey Woolridge, Michael McCoy, Brock Woolridge Clay Township Board of Trustees, Joshua Bon, Cecil Brewster, Charles Hannah Sunfish Township Board of Trustees, Jawlessey, Kenneth, Boht, Milliam Glower, Jefferson Township Board of Trustees, Jawlessey, Kenneth, Boht, Milliam Glower, Jefferson Township Board of Trustees, Jawlessey, Kenneth, Boht, Milliam Glower, Jefferson Township Board of Trustees, Jawlessey, Kenneth, Boht, Milliam Glower, Jefferson Township Board of Trustees, Jawlessey, Kenneth, Boht, Milliam Glower, Jefferson Township Board of Trustees, Jawlessey, Kenneth, Boht, Milliam Glower, Jefferson Township Board of Trustees, Jawlessey, Kenneth, Boht, Milliam Glower, Jefferson Township Board of Trustees, Jawlessey, Kenneth, Boht, Milliam Glower, Jefferson Township Board of Trustees, Jawlessey, Kenneth, Boht, Milliam Glower, Jefferson Township Board of Trustees, Jawlessey, Kenneth, Boht

is required by OPSB regulations:

Highland County Engineer, Chris Fauber
Adams County Engineer, Che Pertuset
Pike County Singineer, Lee Pertuset
Pike County Singineer, Denny Salisbury
Pike County Soil & Water Conservation District, David Adams
Scioto County Engineer, Darren LeBrun
Scioto County Soil & Water Conservation District, Thomas Turner
Franklin Township Fiscal Officer, Rebecca Sanders
Franklin Township Fiscal Officer, Rebecca Sanders
Franklin Township Fiscal Officer, Angela Crum
Jackson Township Fiscal Officer, Angela Crum
Jackson Township Fiscal Officer, Carteta Weyrich
Marchal Township Fiscal Officer, Sufficer, Suffice

If you are a local city or county government official and would like an electronic or hard copy of the Letter of Notification, please contact Maggie Beggs at the information listed below

To ask a question or make a comment about the project, please call [380] 205-5178 or send an email inquiry to mrbeggs@aep.com. Send mail inquiries to the following address:





The McClain High School girls track and field team captured the 2021 Frontier Athletic Conference track and field championship, outdistancing runner-up Miamil Trace by 25.5 points

McClain girls claim 2021 FAC track championship

McClain's Pollard wins three titles: Hillsboro's Rickman, McClain's Barnes double winners

BLOOMINGBURG Led by Kerigan Pollard's three first place finishes the McClain Lady Tigers claimed the 2021 Frontier Athletic Conference track and field championship last week, outdis

ship last week, outdis-tancing runner-up Miami Trace by 25.5 points. Girls team scores were: McClain 159.5, Chilli-cothe 134, Hillsboro 101, Miami Trace 94, Jackson

87 and Washington 64.5. Boys team scores were: Chillicothe 145, McClain 134, Miami Trace 132, Hillsboro 83.5, Washing-ton 78.5 and Jackson 77. Pollard won the 100.

Pollard won the 100meter dash, 300-meter hurdles and 200-meter dash. She also took second in the 100-meter hurdles, accounting for 38 individual points. The only other individ-

ual winner for McClain

ual winner for McClain girls was Lilly Barnes, who claimed both the shot put and discus titles. "The depth of this girls team paid off as they were able to get a lot of second, third and fourth places in most events, as places in most events, as well as doubling up on points in most individual events," McClain girls coach Jake Orr Zody said. "The girls' hard work and dedication paid off big this evening. I'm very proud of the girls." The Hillsboro girls

The Hillsboro girls also had two individual conference champions with Cierra Lively claim-ing the high jump and Eden Edenfield take the pole vault crown. For the Hillshoro boys.

For the Hillsboro boys, Kai Rickman was double champion, capturing both the 100 meters and 200 meters. Indian Anthony Richards set a new meet

record in capturing the

record in capturing the long crown with a dis-tance of 21-8.

For the McClain boys, Braden Wright claimed the 400 meter champion-ship and Nathan Ernst won the 800 meters.

"The McClain boys."

"The McClain boys had several individuals had several individuals and all teams finishing in the top five, doubling up in most individual events as well," McClain boys coach Steve Roble said. "I am proud of the dedication, determination, and desire that these boys had in all events. Their focus was outstanding throughout all events."

Following is a list of all the Hillsboro and McClain placers in each event:

GIRI S

Shot Put — 1st, Lilly Barnes (M) 34-00; 3rd,

Kenzie Dietrick (H) 30-04; 6th, Jaden Moberly (H) 27-00; 8th, Shelby Ford (H) 26-00.5.

Ford (H) 26-00.5 High Jump — 1st, Cierra Lively (H) 4-11; 3rd, Maddy Crawford (M) 4-6; 4th (tie), Lexi Jones (M) 4-2; 4th (tie), Riley Bar-ton (H) 4-2. Pole Vault — 1st, Eden Edenfield (H) 8-00; 3rd, Isabella Allen (H) 7-6; 4th Ryan Butterbaugh

4th, Ryan Butterbaugh (M) 7-00.

Long Jump — 3rd, Maddy Crawford (M) 15-03; 5th, Sydney Cal-lahan (H) 15-02.

Discus — 1st, Lily Barns (M) 108-00; 4th, Kenzie Dietrick (H) 95-02: 6th, Abby Mustard (M) 85-00: 8th. Anne-

Marie Ogden (H) 65-01. 4 x 800 Meter Relay — 3rd, Hillsboro (Addyson Miles, Ramsey Haines, Brooklyn Minton, Bree Bailey) 11:28.96; 4th, McClain (Ella Osborn, Hailey Legge, Katrina Sturgeon, Geneve Baril) 12:03.98. 100 Meter Hurdles —

2nd, Kerigan Pollard (M) 16.06; 4th, Emma Steg-bauer (M) 17.41; 8th, Bre Karnes (H), 18.72. 100 Meter Dash — 1st,

Kerrigan Pollard (M) 12.68: 2nd, Iva Easter (M) 13.10: 5th. Allison

(M) 13.10; 5th, Allison Browning (H) 13.60. 4 x 200 Meter Relay — 2nd, McClain (Luca Matesic, Kaitlyn Jett, Macey McCune, Iva Easter) 1:52.51; 3rd, Hillsro (Bre Karnes, Sydney Callahan, Sinai Roberts, Eden Edenfield) 1:53.98.

1600 Meter Run — 2nd, Geneve Baril (M) 5:26.52; 6th, Ramsey Haines (H) 6:08.58; 8th, Emily Letts (H) 6:20.60. 4 x 100 Meter Relay

— 2nd. McClain (Emma Stegbauer, Luca Matesic, Macey McCune, Iva Eas-ter) 52.79; 4th, Hillsboro (Kelsey Gilikson, Kier-sten Steele, Sinai Roberts, Madelyn Zornes) 54.44.

54.44. 400 Meter Dash — 3rd, Allison Browning (H) 1:06.10; 4th, Kaitlyn Jett (M) 1:06.64.

300 Meter Hurdles
— 1st, Kerigan Pollard
(M) 46.81; 4th, Ryan
Butterbaugh (M) 50.93;
6th, Sydney Callahan (H)
52.53; 7th Bre Karnes (H) 54.87.

800 Meter Run 800 Meter Run — 4th, Geneve Baril (M) 2:39.16; 5th, Bree Bailey (H), 2:40.08; 8th, Ella Osborn (M) 2:46.89. 200 Meter Dash —

1st, Kerigan Pollard (M) 27.01; 4th, Macey McCune (M) 28.68.

3200 Meter Run — 2nd, Geneve Baril (M) 12:32.95; 4th, Ramsey Haines (H) 13:21.04; 8th,

Emily Letts (H) 14:28.80. 4 x 400 Meter Relay — 3rd, McClain (Iva Easter, 3rd, McClain (Iva Easter, Luca Matesic, Ryan But-terbaugh, Kaitlyn Jett) 4:27.10; 4th, Hillsboro (Sydney Callahan, Sinai Roberts, Rylie Scott, Allison Browning) 4:30.01.

Discus — 2nd, Cam Closson (M) 124-08;

See TRACK | 8

NOTICE OF PROPOSED MAJOR UTILITY FACILITY

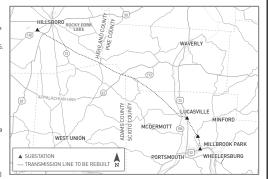
AEP Ohio and AEP Ohio Transmission Company, Inc. (AEP Ohio Transco) representatives plan electrical upgrades to improve reliability in Highland, Adams, Pike and Scioto counties. Company representatives announced the Hillsboro-Portsmouth 139-kV Transmission Line Rebuild Project Last fall. The project upgrades 52 miles of 138-kilovolt (kV) transmission Line.

Company officials expect construction to begin this fall and conclude fall 2025.

AEP Ohio Transco representatives filed a Letter of Notification with the Ohio Power Siting Board (DPSB) as the Hillsboro-Millbrook Park 138 kV Circuit Rebuild Project, Case No. 21-0268-EL-BLN. The Letter of Notification to construct, operate and maintain this facility awaits OPSB review.

The OPSB accepts motions to intervene in the Letter of Notification up to 10 days following the publication date of this notice. The requirements to intervene are included in Rule 4906-2-12 of the Ohio Administrative Code. Please address motions to Ohio Power Sitting Board, 180 E. Broad St, Columbus, Ohio, 43215-3793 and cite Case No. 21-0268-EL-BLN.

The accompanying map shows the project area. Please use this map only as a The accompanying map shows the project area. Please use this map only as a general guide due to its reduced scale and limited detail. Copies of the Letter of Notification, including specific details about the location and construction, are available for public inspection at the following locations: Hillsboro Public Library, 10 Willettsville Pike, Hillsboro, OH 45133 W. Gordon Ryan Library, 102 Useswille-Minford Road, Lucaswille, OH 4548 Portsmouth Public Library, 1220 Gallia St., Portsmouth, OH 45662 Ohio Power Stiling Board, 180 E Forad St., Columbus, Ohio, 43215-3793, [866] 270-6772, contactopsb@puc.state.oh.us



Electronic versions of the Letter of Notification are available at aeptransmission.com/ohio/ and at the OPSB website at http://opsb.ohio.gov. Search under current cases for Case No. 21-0268-EL-BLN.

The following local city and county government officials have been served with a copy of the application as required by OPSB regulations:

The following local city and county government officials have been served with a copy of the Highland County Board of Commissioners, Jeff Duncan, Terry Britton, David Daniels Highland County Soil & Water Conservation District, Pam Bushelman Adams County Soil & Water Conservation District, Pam Bushelman Adams County Board of Commissioners, Diane Ward, Barbara Moore, Ty Pell Adams County Board of Commissioners, Slaine Beekman, Jerry Miller, Tony Montgomery Scioto County Board of Commissioners, Scotte Powell, Byran Davis, Cathy Coleman Franklin Township Board of Trustees, David Chaney, David Crue, Karen McBee Jackson Township Board of Trustees, David Chaney, David Crue, Karen McBee Jackson Township Board of Trustees, Pandal Mard, Jon Kelch, Jerry Williams, Liberty Township Board of Trustees, Pandal Mard, Jon Kelch, Jerry Williams, Demander New Market Township Board of Trustees, Attender Mard, Jon Kelch, Jerry Williams Washington Township Board of Trustees, Attender Mard, Jon Kelch, Jerry Williams Washington Township Board of Trustees, Attender Mard, Jon Kelch, Jerry Williams Countyman, Traivis Mootz Camp Creek Township Board of Trustees, Heath Mefford, Donnie Dyke, David Kinnian Sunfish Township Board of Trustees, Mickey Woolridge, Michael McCoy, Brock Woolridge Clay Township Board of Trustees, Johan Monte, Cell Brewster, Charles Hannian Sunfish Township Board of Trustees, Janes Massey, Kenneth, Bohl, Williams Blower Jerry Lateses, Janes Massey, Kenneth, Bohl, Williams Blower of Trustees, Janes Massey, Kenneth, Bohl, Williams Blowd Fort Strustees, Janes Massey, Kenneth, Bohl, Williams Blow Jerry Lateses, Janes Massey, Kenneth, Bohl, Williams Blower of Trustees, Janes Masse

Highland County Engineer, Chris Fauber Highland County Engineer, Chris Fauber
Adams County Engineer, Lee Pertuset
Pike County Engineer, Lee Pertuset
Pike County Engineer, Denny Salisbury
Pike County Soil & Water Conservation District, David Adams
Scioto County Engineer, Darren LeBrun
Scioto County Soil & Water Conservation District, Thomas Turner
Franklin Township Fiscal Officer, Angela Crum
Jackson Township Fiscal Officer, Angela Crum
Jackson Township Fiscal Officer, Kay Barrera
Liberty Township Fiscal Officer, Kay Barrera
Machall Moraling Fiscal Officer, Gan Surber
Machall Moraling Fiscal Officer (Mic Gall) New Market Township Fiscal Officer, Sara Surber Washington Township Fiscal Officer, Vic Gall Camp Creek Township Fiscal Officer, Wikki Ratliff Mifflin Township Fiscal Officer, Bill Leeth Sunfish Township Fiscal Officer, Charles Williams Clay Township Fiscal Officer, Patricia Winkled Jefferson Township Fiscal Officer, Lisa Buckle Jefferson Township Fisc Morgan Township Fiscal Officer, Lisa Buckwe Morgan Township Fiscal Officer, Carolyn Hobbs Porter Township Fiscal Officer, Theodore Adams Rarden Township Fiscal Officer, Gene McAllister Jr. Rush Township Fiscal Officer, Jill Springs Valley Township Fiscal Officer, Lanette Wagner Village of New Boston, Mayor William Williams Jr.

To ask a question or make a comment about the project, please call (380) 205-5178 or send an email inquiry to mrbeggs@aep.com, Send mail inquiries to the



TRACK

d from page B1

Top finishers for the Lady Tigers Top Innishers for the Lady Tigers were led by senior Carli Knight, who was the meet champion in the 200-meter dash, second in the 100-meter dash, and fourth in the long jump individually. Knight was also a part of the second place 4x100-meter relay team with Delani Teeters, Morgan Crabtree and Loren Moran Loren Moran.

Junior Jenna Thompson also placed Junior Jenna Thompson also placed in three events individually and one relay. Thompson was fifth in the long jump, fifth in the 200-meter dash and seventh in the 400-meter dash. She and Emma Davis, Loren Moran, and Hannah Swinning ran for second in the 4x00 meter relay.

4x200-meter relay. With Knight and Thompson handling the long jump, the Lady Tigers had double placements in three out of had double placements in three out of four field events with the throwers con-tributing. Cicily Josey landed fourth in the shot put and fifth in discus. Han-nah Matney was fourth in discus and fifth in shot put. Hannah Swinning provided fifth in the high jump. No Waroubu rolut finished leaves thou

No Waverly relay finished lower than third. The 4x800-meter team of Olivia Cisco, Olivia Russell, Julia Clark and Delaney Tackett finished third to start Delaney Tackett Iniished third to start the meet. Then to end the meet, the 4x400-meter relay team of Delani Tee-ters, Loren Moran, Morgan Crabtree, and Delaney Tackett secured second. Individually in distance races, Olivia Cisco was fourth in both the 800 and 1,600-meter runs. Olivia Russell joined level the 900 metor was end canned

her in the 800-meter race and secured sixth. Julia Clark was fifth in the

3,200-meter run.
In dashes, Delaney Tackett was fourth in the 400-meter race, whil Morgan Crabtree was sixth in the

The Lady Tigers also placed in both hurdle races. Delani Teeters was fifth in the 100 meter hurdles. Later, Kaitlyn Hignite secured sixth in the 300 meter

April 22 @ Chillicothe
On a chilly night with some athletes
running in different events, the Lady
Tigers traveled into Ross County for
the Cavalier Invitational.
The Lady Tigers placed eighth out of

12 scoring teams with 27 points. The hosting Chillicothe Lady Cavaliers took the win with 112 points, followed by runner-up Worthington Kilbourne

Highlighting the performances, junior Olivia Cisco took second in the 3,200-meter run in 12:11.24.

Sophomore Hannah Swinning cleared 4-6 in the high jump to secure

fifth place.
Jenna Thompson and Carli Knight had back-to-back placements in the



Waverly's Olivia Cisco was the Southern Ohio Conference champion in the 1.600-me

long jump. Thompson landed sixth at 14-5, while Carli Knight secured sev-enth at 14-1.

The rest of Waverly's points came in relays. The 100-meter relay team of Emma Davis, Morgan Crabtree, Loren Moran and Carli Knight had the best Woodway Leaf Sixth but this 16th. Waverly relay finish by taking fifth (55.54)

(35.54).
The 3200-meter relay team of Olivia Cisco, Julia Clark, Olivia Russell and Loren Moran was seventh (11:11.43).
The 800-meter relay team of Emma Davis, Lydia Brown, Hannah Swinning and Jenna Thompson also finished seventh (205.85). Fading the ished seventh (2:05.25). Ending the meet, the 1,600-meter relay team of Jenna Thompson, Olivia Russell, Carli Knight and Morgan Crabtree secured venth as well (4:39.19).

April 29 @ Vinton County
It was a very successful night for the
Waverly Lady Tigers at Vinton County
despite the soggy and less than ideal conditions.

Waverly brought home the runnerup trophy with 86.5 points, finishing second only to the winning Jackson Ironladies with 108 points.

The quickest relay resulted in a win for the Lady Tigers, as Maddi Adams, Morgan Crabtree, Loren Morgan and Carli Knight won their race in 55.63.

Starting the running portion of the meet off in strong fashion, the 3.200-meter relay team of Olivia Cisco, Delaney Tackett, Olivia Russell and Loren Moran finished second at 11:03.79, just behind the host school's

winning team (10:54.18).

Waverly had double placement in the

100-meter dash as Carli Knight took 100-meter dash as Carli Knight took second (13.4) and Morgan Crabtree secured eighth (14.43). Delaney Tackett took sixth in the 400-meter run (1.99.12), while Jenna Thompson was eighth (1.10.42). Cicily Josey landed runner-up honors in the discuss at 92-6, while Hannah Memorawaright beking hour in 60%.

Matney was right behind her in fifth at 90-4 1/2. Josey secured second in the shot put at 29-8, while Matney was

the shot put at 29-8, While Matney was seventh at 25-71/2. Hannah Swinning was also a runner-up in the high jump, clearing 4-6 for second place. The 800-meter relay team of Jenna Thompson, Lydia Brown, Hannah Swinning, and Emma Davis took sixth is 205.06 in 2:05.48

Olivia Cisco ran for second in the Olivia Cisco ran for second in the 1,600-meter run (5:52.89), battling with Vinton County's Olivia Mayers, who won it (5:47.21), Cisco later finished fifth in the 800-meter run (2:42.26), More individual placements followed as Emma Davis was seventh in the 300-meter hurdles (1:00.3), and Morgan Crabtron was third in the 900-meter control of the 100-000 meter con

Crabtree was third in the 200-meter dash (29.95)

Capping the night, the 1,600-meter relay team took second to end the meet. relay team took second to end the meet, as Jenna Thompson, Loren Moran, Carli Knight and Delaney Tackett ran it in 434.83.

May 6 @ Miami Trace
The championship for the Miami Trace Invitational was a battle between the win wing toom from Longton.

the winning team from Jonathan Alder (143), which edged McClain (140). Waverly was fifth in the middle clu

Waverly was min the minute custor of teams that included Hillsboro (87.5), Miami Trace (74), Waverly (66), and Washington Court House (63.5). Green-eview (48) and Westfall (36) wrapped up eview (48) and Westfall (36) wrapp the placements. Once again, senior Carli Knight

showed her speed, leading the Lady Ti-gers individually with a pair of second place finishes in the 100- and 200-meplace finishes in the 100- and 200-me-ter dashes. Morgan Crabtree joined Knight in the 200-meter dash, securing eighth. Knight also landed seventh in the long jump. Delaney Tackett had Waverly's other sprint placement, tak-ing third in the 400-meter dash. In distance races, Olivia Cisco ran for third in both the 1,600- and 3,200-meter runs. In 116 Clerk isined.

3,200-meter runs. Julia Clark joined her in the longest race of the two, fin-ishing in seventh. Olivia Russell was

In relays, the 3,200-meter team led by taking second (Olivia Russell, Olivia Cisco, Loren Moran and Julia Clark). The 800-meter crew (Jenna Thompson, Emma Davis, Loren Moran and Delaney Tackett) was sixth, and the 400-meter squad was seventh (Maddi Adams, Morgan Crabtree, Loren Mo ran and Jenna Thompson).

In field events, Hannah Swinning ended her evening sixth in the high

jump, Cicily Josev threw for third in the shot put, while Hannah Matney was eighth in the discus.

was eighth in the discus.

May 11 & 13 @ SOC Meet

Northwest High School was the place
for the Southern Ohio Conference
meet this year, which was contested on
Tuesday, May 11 and Thursday, May

. The Lady Tigers took on 14 other Southern Ohio Conference teams and finished a solid second place, only finished a solid second place, only falling to Wheelersburg by 27 points. According to Waverly Head Girls Track Coach Tanya Murphy, the girls had many personal bests and gave an incredible effort. Waverly had championships in three

individual events and one relay.

 SOC champion of the 100 meter SOC champion of the 100 meter dash: Carli Knight won with a new personal best of 13.1 seconds. Carli also finished second in the 400 and 200 meter dashes, and fifth in the long Jump.
 SOC champion in the 400 meter dash: Delaney Tackett also won with a new personal best time of 1:03.

· SOC champion of the 1600 meter run: Liv Cisco had a victory with a personal best of 5:29. Liv also placed second in the 3200-meter and 800-meter

 SOC champion 4x400 meter re-lay team of Jenna Thompson, Loren Moran, Olivia Russell and Delaney

Tooksett cannot the wight by winning. Tackett capped the night by winning with a best time of 4:29. These results gives these ladies the

recognition of being first team all conference.

Runner-up SOC event results included three relays and one individual: the 4x800-meter relay team of Olivia Russell, Julia Clark, Loren Moran, and Liv Cisco; the 4x200-meter relay team of Jenna Thompson, Emma Davis, Loren Moran and Delaney Tackett; 4x100-meter relay team of Maddi Adams, Morgan Crabtree, Loren Moran and

Morgan Crabtree, Loren Moran and Jenna Thompson; and Cicily Josey as the runner-up in the shot put.

These ladies earned the recognition of being second team all conference.
Other notable finishes that led to Warnelt's could act that lineable to the control of Waverly's solid point total include: Hannah Matney — sixth in both shot put and discus; Jenna Thompson put and discus; Jenna Thompson— seventh in long jump; Hannah Swin-ning—seventh in high jump and sixth in the 300 meter hurdles; Julia Clark—fifth in the 3200-meter run; Olivia Russell—sixth in the 800-meter run; and Morgan Crabtree—seventh in the 100-meter dash 100-meter dash.

UP NEXT

The Lady Tigers are looking ahead to

The Lady Tigers are looking ahead to competing at the district meet Tuesday and Saturday at Washington Court House. The top four from each event will move on to regional competition at Chillicothe High School next week.

NOTICE OF PROPOSED MAJOR UTILITY FACILITY

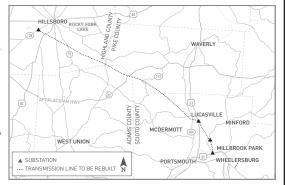
AEP Ohio and AEP Ohio Transmission Company, Inc. (AEP Ohio Transco) representatives plan electrical upgrades to improve reliability in Highland, Adams, Pike and Scioto counties. Company representatives announced the Hillsbore-Portsmouth 138-kV Transmission Line Rebuild Project tast fall. The project upgrades 52 miles of 138-kilovolt (kV) transmission line.

Company officials expect construction to begin this fall and conclude fall 2025

AEP Ohio Transco representatives filed a Letter of Notification with the Ohio Power Siting Board (DPSB) as the Hillsboro-Millbrook Park 138 kV Circuit Rebuild Project, Case No. 21-0268-EL-BLN. The Letter of Notification to construct, operate and maintain this facility awaits OPSB review.

The OPSB accepts motions to intervene in the Letter of Notification up to 10 days following the publication date of this notice. The requirements to intervene are included in Rule 4906-2-12 of the Ohio Administrative Code. Please address motions to Ohio Power Sitting Board, 180 E. Broad St, Columbus, Ohio, 43215-3793 and cite Case No. 21-0268-EL-BLN.

The accompanying map shows the project area. Please use this map only as a general guide due to its reduced scale and limited detail. Copies of the Letter of Notification, including specific details about the location and construction, are available for public inspection at the following locations: Hildsboro Public Library, 10 Willettsville Pike, Hildsboro, OH 45133
W. Gordon Ryan Library, 103 Lucasville-Minford Road, Lucasville, OH 45648
Portsmouth Public Library, 1220 Gallia St., Portsmouth, OH 45662
Ohio Power Sting Board, 180 E. Broad St., Columbus, Ohio, 43215-3793, (866) 270-6772, contactopsb@puc.state.oh.us



Electronic versions of the Letter of Notification are available at aeptransmission.com/ohio/ and at the OPSB website at http://opsb.ohio.gov. Search under current cases for Case No. 21-0268-EL-BLN.

The following local city and county government officials have been served with a copy of the application as required by OPSB regulations

The following local city and county government officials have been served with a copy of the Highland County Board of Commissioners, Jeff Duncan, Terry Britton, David Daniels Highland County Soil & Water Conservation District, Pam Bushelman Adams County Board of Commissioners, Diane Ward, Barbara Moore, Ty Pell Adams County Board of Commissioners, Diane Ward, Barbara Moore, Ty Pell Adams County Board of Commissioners, Boline Beekman, Jerry Miller, Tony Montgomery Scioto County Board of Commissioners, Scioto County Board of Commissioners, Sciotie Powell, Bryan Davis, Cathy Coleman Franklin Township Board of Trustees, Ronald Anderson, Jeffrey Evans, Thomas Perdue Franklin Township Board of Trustees, Ronald Anderson, Jeffrey Evans, Thomas Perdue Jackson Township Board of Trustees, Parly Miller Jr., Chad Frazer, Stephen Waits Liberty Township Board of Trustees, Parly Miller Jr., Chad Frazer, Stephen Waits Liberty Township Board of Trustees, Shane Flannery, Tim Sheeley, Clint Shoemaker New Market Township Board of Trustees, Arthur Harless, Mike Countryman, Travis Mootz Camp Creek Township Board of Trustees, Arthur Harless, Mike Countryman, Travis Mootz Camp Creek Township Board of Trustees, Loshua Ison, Cecil Brewster, Charles Hannah Sunfish Township Board of Trustees, Machine More, Parly Miller Jr., Morgan Township Board of Trustees, Machine More, Parly Miller Mornish Board of Trustees, Machine Hord, Prock Wolridge, Clay Township Board of Trustees, Marles Harnis, Donnie Dyke, David Kinnison Mifflin Township Board of Trustees, Marles Harnish, Donnie Dyke, David Kinnison Mifflin Township Board of Trustees, Marles Harnish, Donnie Dyke, David Kinnison Mifflin Township Board of Trustees, Marles Harnish, Donnie Dyke, David Kinnison Mifflin Township Board of Trustees, Marles Harnish, Donnie Dyke, David Kinnison Mifflin Township Board of Trustees, Marles Harnish, Donnie Dyke, David Kinnison Mifflin Township Board of Trustees, David Marles, Harnish Miller, Frank Williams Rush Township Board of Trustees, John Moward, Phillip

Highland County Engineer, Chris Fauber Adams County Engineer, Lee Pertuset Pike County Engineer, Denny Salisbury Pike County Soil & Water Conservation District, David Adams Pike County Engineer, Denny Salsova District, David Adams Scioto County Engineer, Darren Ledro Scioto County Soil & Water Conservation District, Thomas Turner Scioto County Soil & Water Conservation District, Thomas Turner Scioto County Soil & Water Conservation District, Thomas Turner Scioto County Soil & Water Conservation District, Thomas Turner Franklin Township Fiscal Officer, And Parera Marshall Township Fiscal Officer, Kay Barrera Marshall Township Fiscal Officer, Melanie Phillips New Market Township Fiscal Officer, Sara Surber Washington Township Fiscal Officer, Shaki Ratliff Mifflin Township Fiscal Officer, Bill Leeth Sunfish Township Fiscal Officer, Phartica Winkle Jefferson Township Fiscal Officer, Carolyn Hobbs Porter Township Fiscal Officer, Gene McAllister Jr. Rush Township Fiscal Officer, Cantel Wagner Village of New Boston, Mayor William Williams Jr. of Notification please contact Magnie Renos at the information list of Notification please contact Magnie Renos at the information list

If you are a local city or county government official and would like an electronic or hard copy of the Letter of Notification, please contact Maggie Beggs at the information listed below

To ask a question or make a comment about the project, please call (380) 205-5178 or send an email inquiry to mrbeggs@aep.com. Send mail inquiries to the



AAA: Gas prices higher in Ohio

The average price of gasoline across South Central Ohio is four cents higher this week at \$2.894 per gallon, accord-ing to AAA East Central's

Gas Price Report.
This week's average prices: South Central Ohio Average: \$2.894 Average price during the week of May 10, 2021 \$2.859

\$2.859
Average price during the week of May 18, 2020
\$1.874
The average price of unleaded self-serve gasoline in writing area.

line in various areas:

\$2.984 Athens \$2.907 Chillicothe \$2.849 Columbiana \$2.900 East Liverpool \$2.943 Gallipolis \$2.902 Hillsboro \$2.897 Ironton \$2.887 Logan



\$2.860 Marietta \$2.882 Portsmouth \$2.818 Steubenville \$2.896 Washington

ourt House \$2.913 Waverly The national gas price average is the most

expensive in six years at \$3.04. Gas prices were expected to flirt with \$3/gallon leading up to

Memorial Day weekend, but last week's shutdown of the Colonial Pipeline caused prices to spike weeks ahead of the holi-

On the week, the On the week, the national average jumped eight cents. States like Georgia, North Caro-lina and South Carolina, where the gasoline supply was strained due to the pipeline shutdown saw prices jump as much as 21 cents in matter of

days.

With the pipeline back in operation and supply being restored, gas prices in these states and the national average have stabilized since the end of

AAA forecasts 34 million Americans to take a road trip 50 miles or more from home from May 27 to May 31 to celebrate the unofficial kickoff

increase compared to last summer, but nearly 9% below pre-pandemic lev-els in 2019. Regardless, motorists will be met

motorists will be met with the most expensive gas prices since 2014. Crude oil prices and gasoline demand will be two large factors in determining how expen-sive gas prices will be. At the close of Friday's formal trading session, West Tavas Intermedi. formal trading session, West Texas Intermediate increased by \$1.55 to settle at \$65.37. Market optimism that crude demand will

recover, despite an uptick in coronavirus infection rates in some countries rates in some countries, helped to lift prices last week. Prices could con-tinue to climb this week if the market remains optimistic as vaccines continue to roll out.



Portsmouth Daily Times Sheriff David Thoroughman is pictured with Detective Dan Malone, Deputy Nicholas Broughton and Correctional Officer Adam Earley.

Sheriff swears in new officers, promotes Malone

SCIOTO —Scioto County Sheriff David Thoroughman has promoted a deputy and sworn in two new officers.

Thoroughman officially wel-Inorougnman orincially well-comed two new officers to his team, Nicholas Broughton, who will serve as a deputy to the department and Adam Earley as a correctional officer, Monday. Deputy Dan Malone was also celebrated Monday with the pro-

motion from Thoroughman to a

"I had the pleasure of pro-moting Deputy Dan Malone to Detective, swearing-in, Nicholas Broughton, as a deputy and

Adam Earley as a correctional officer this morning," Thoroughman said.

Malone has been with the

Sheriff's Office for 24 years this past January. Broughton is coming to the Sheriff's Office after ing to the Sherill's Office after serving nine years, this past January, as an officer with the Department of Public Safety at Shawnee State University. Cor-rectional Officer Adam Earley is coming to the Sheriff's Office from the STAR Community Justice Center.
"Please help welcome them

and pray for them as they con-tinue to serve you in their new roles," Thoroughman said.

NOTICE OF PROPOSED MAJOR UTILITY FACILITY

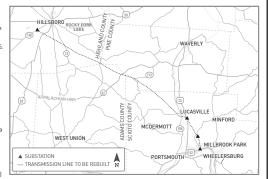
AEP Ohio and AEP Ohio Transmission Company, Inc. (AEP Ohio Transco) representatives plan electrical upgrades to improve reliability in Highland, Adams, Pike and Scioto counties. Company representatives announced the Hillsboro-Portsmouth 138-kV Transmission Line Rebuild Project Last fall. The project upgrades 52 miles of 138-kilovott (IkV transmission Line).

Company officials expect construction to begin this fall and conclude fall 2025.

AEP Ohio Transco representatives filed a Letter of Notification with the Ohio Power Siting Board (DPSB) as the Hillsboro-Millbrook Park 138 kV Circuit Rebuild Project, Case No. 21-0268-EL-BLN. The Letter of Notification to construct, operate and maintain this facility awaits OPSB review.

The OPSB accepts motions to intervene in the Letter of Notification up to 10 days following the publication date of this notice. The requirements to intervene are included in Rule 4906-2-12 of the Ohio Administrative Code. Please address motions to Ohio Power Sitting Board, 180 E. Broad St, Columbus, Ohio, 43215-3793 and cite Case No. 21-0268-EL-BLN.

The accompanying map shows the project area. Please use this map only as a The accompanying map shows the project area. Please use this map only as a general guide due to its reduced scale and limited detail. Copies of the Letter of Notification, including specific details about the location and construction, are available for public inspection at the following locations: Hillsboro Public Library, 10 Willettsville Pike, Hillsboro, OH 45133 W. Gordon Ryan Library, 102 Useswille-Minford Road, Lucaswille, OH 4548 Portsmouth Public Library, 1220 Gallia St., Portsmouth, OH 45662 Ohio Power Stiffs Board, 140 E. Fornad St., Columbus, Ohio, 43215-3793, [866] 270-6772, contactopsb@puc.state.oh.us



Electronic versions of the Letter of Notification are available at aeptransmission.com/ohio/ and at the OPSB website at http://opsb.ohio.gov. Search under current cases for Case No. 21-0268-EL-BLN.

The following local city and county government officials have been served with a copy of the application as required by OPSB regulations:

The following local city and county government officials have been served with a copy of the Highland County Board of Commissioners, Jeff Duncan, Terry Britton, David Daniels Highland County Soil & Water Conservation District, Pam Bushelman Adams County Soil & Water Conservation District, Pam Bushelman Adams County Board of Commissioners, Diane Ward, Barbara Moore, Ty Pell Adams County Board of Commissioners, Soilare Beekman, Jerry Miller, Tony Montgomery Scioto County Board of Commissioners, Soilare Dewell, Byran Davis, Cathy Coleman Franklin Township Board of Trustees, Pand Khare, David Crue, Karen McBee Jackson Township Board of Trustees, Pand Khard, Jon Kelch, Jerry Williams, Liberty Township Board of Trustees, Pand Khard, Jon Kelch, Jerry Williams, Liberty Township Board of Trustees, Pand Khard, Jon Kelch, Jerry Williams, Jerry Jerry Williams, Jerry Jerry Williams, Russell Montgomery, Porter Township Board of Trustees, Janes Massey, Kenneth, Bohl, Williams Glover, Jerry Langer, Park Williams, Russell Montgomery, Porter Township Board of Trustees, Japan Massey, Kenneth, Bohl, Williams Glover, Frank Williams, Russell Montgomery, Porter Township Board of Trustees, Japan Massey, Kenneth, Bohl, Williams Glover, Frank Williams, Russell Montgomery, Porte

ss required by 0PSB regulations:

Highland County Engineer, Chris Fauber
Adams County Engineer, Lee Pertuset
Pike County Engineer, Denny Salisbury
Pike County Engineer, Denny Salisbury
Pike County Soil & Water Conservation District, David Adams
Pike County Soil & Water Conservation District, Thomas Turner
Franklin Township Fiscal Officer, Rebecca Sanders
Franklin Township Fiscal Officer, Rebecca Sanders
Franklin Township Fiscal Officer, Carleta Weyrich
Liberty Township Fiscal Officer, Kay Barrera
Marshall Township Fiscal Officer, Water British
New Market Township Fiscal Officer, Valor Gall
Camp Creek Township Fiscal Officer, Sill Leeth
Sunffah Township Fiscal Officer, Sill Leeth
Sunffah Township Fiscal Officer, Sill Leeth
Sunffah Township Fiscal Officer, Shill Leeth
Sunffah Township Fiscal Officer, Charles Williams
Clay Township Fiscal Officer, Charles Williams
Clay Township Fiscal Officer, Losa Buckle
Jefferson Township Fiscal Officer, Losa Buckle
Morgan Township Fiscal Officer, Carolyn Hobes Morgan Township Fiscal Officer, Lisa Buckwe Morgan Township Fiscal Officer, Carolyn Hobbs Porter Township Fiscal Officer, Theodore Adams Rarden Township Fiscal Officer, Gene McAllister Jr. Rush Township Fiscal Officer, Jill Springs Valley Township Fiscal Officer, Jill Springs Valley Township Fiscal Officer, Lanette Wagner Village of New Boston, Mayor William Williams Jr.

To ask a question or make a comment about the project, please call (380) 205-5178 or send an email inquiry to mrbeggs@aep.com. Send mail inquiries to the following address:





1. Use the 'Print' button on this page to print your label to your laser or inkjet printer.

2. Fold the printed page along the horizontal line.

3. Place label in shipping pouch and affix it to your shipment so that the barcode portion of the label can be read and scanned.

Warning: Use only the printed original label for shipping. Using a photocopy of this label for shipping purposes is fraudulent and could result in additional billing charges, along with the cancellation of your FedEx account number.



- 1. Use the 'Print' button on this page to print your label to your laser or inkjet printer.
- 2. Fold the printed page along the horizontal line.
- 3. Place label in shipping pouch and affix it to your shipment so that the barcode portion of the label can be read and scanned.

Warning: Use only the printed original label for shipping. Using a photocopy of this label for shipping purposes is fraudulent and could result in additional billing charges, along with the cancellation of your FedEx account number.



- 1. Use the 'Print' button on this page to print your label to your laser or inkjet printer.
- 2. Fold the printed page along the horizontal line.
- 3. Place label in shipping pouch and affix it to your shipment so that the barcode portion of the label can be read and scanned.

Warning: Use only the printed original label for shipping. Using a photocopy of this label for shipping purposes is fraudulent and could result in additional billing charges, along with the cancellation of your FedEx account number.

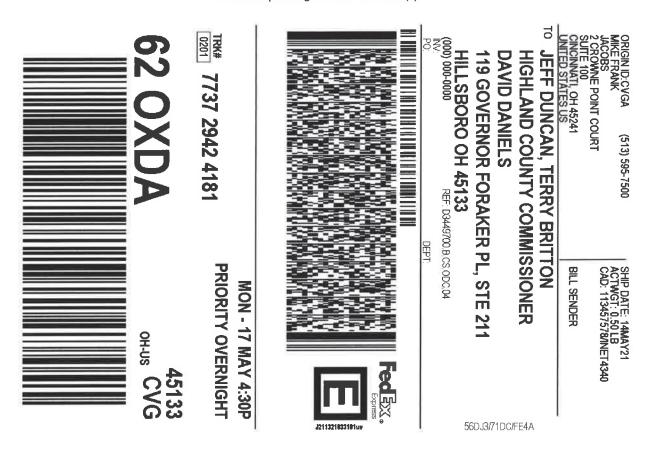


1. Use the 'Print' button on this page to print your label to your laser or inkjet printer.

2. Fold the printed page along the horizontal line.

3. Place label in shipping pouch and affix it to your shipment so that the barcode portion of the label can be read and scanned.

Warning: Use only the printed original label for shipping. Using a photocopy of this label for shipping purposes is fraudulent and could result in additional billing charges, along with the cancellation of your FedEx account number.



- 1. Use the 'Print' button on this page to print your label to your laser or inkjet printer.
- 2. Fold the printed page along the horizontal line.
- 3. Place label in shipping pouch and affix it to your shipment so that the barcode portion of the label can be read and scanned.

Warning: Use only the printed original label for shipping. Using a photocopy of this label for shipping purposes is fraudulent and could result in additional billing charges, along with the cancellation of your FedEx account number.



- 1. Use the 'Print' button on this page to print your label to your laser or inkjet printer.
- 2. Fold the printed page along the horizontal line.
- 3. Place label in shipping pouch and affix it to your shipment so that the barcode portion of the label can be read and scanned.

Warning: Use only the printed original label for shipping. Using a photocopy of this label for shipping purposes is fraudulent and could result in additional billing charges, along with the cancellation of your FedEx account number.




1. Use the 'Print' button on this page to print your label to your laser or inkjet printer.

2. Fold the printed page along the horizontal line.

3. Place label in shipping pouch and affix it to your shipment so that the barcode portion of the label can be read and scanned.

Warning: Use only the printed original label for shipping. Using a photocopy of this label for shipping purposes is fraudulent and could result in additional billing charges, along with the cancellation of your FedEx account number.



- 1. Use the 'Print' button on this page to print your label to your laser or inkjet printer.
- 2. Fold the printed page along the horizontal line.
- 3. Place label in shipping pouch and affix it to your shipment so that the barcode portion of the label can be read and scanned.

Warning: Use only the printed original label for shipping. Using a photocopy of this label for shipping purposes is fraudulent and could result in additional billing charges, along with the cancellation of your FedEx account number.



- 1. Use the 'Print' button on this page to print your label to your laser or inkjet printer.
- 2. Fold the printed page along the horizontal line.
- 3. Place label in shipping pouch and affix it to your shipment so that the barcode portion of the label can be read and scanned.

Warning: Use only the printed original label for shipping. Using a photocopy of this label for shipping purposes is fraudulent and could result in additional billing charges, along with the cancellation of your FedEx account number.



1. Use the 'Print' button on this page to print your label to your laser or inkjet printer.

2. Fold the printed page along the horizontal line.


3. Place label in shipping pouch and affix it to your shipment so that the barcode portion of the label can be read and scanned.

Warning: Use only the printed original label for shipping. Using a photocopy of this label for shipping purposes is fraudulent and could result in additional billing charges, along with the cancellation of your FedEx account number.




- 1. Use the 'Print' button on this page to print your label to your laser or inkjet printer.
- 2. Fold the printed page along the horizontal line.
- 3. Place label in shipping pouch and affix it to your shipment so that the barcode portion of the label can be read and scanned.

Warning: Use only the printed original label for shipping. Using a photocopy of this label for shipping purposes is fraudulent and could result in additional billing charges, along with the cancellation of your FedEx account number.




- 1. Use the 'Print' button on this page to print your label to your laser or inkjet printer.
- 2. Fold the printed page along the horizontal line.
- 3. Place label in shipping pouch and affix it to your shipment so that the barcode portion of the label can be read and scanned.

Warning: Use only the printed original label for shipping. Using a photocopy of this label for shipping purposes is fraudulent and could result in additional billing charges, along with the cancellation of your FedEx account number.



- 1. Use the 'Print' button on this page to print your label to your laser or inkjet printer.
- 2. Fold the printed page along the horizontal line.
- 3. Place label in shipping pouch and affix it to your shipment so that the barcode portion of the label can be read and scanned.

Warning: Use only the printed original label for shipping. Using a photocopy of this label for shipping purposes is fraudulent and could result in additional billing charges, along with the cancellation of your FedEx account number.



- 1. Use the 'Print' button on this page to print your label to your laser or inkjet printer.
- 2. Fold the printed page along the horizontal line.
- 3. Place label in shipping pouch and affix it to your shipment so that the barcode portion of the label can be read and scanned.

Warning: Use only the printed original label for shipping. Using a photocopy of this label for shipping purposes is fraudulent and could result in additional billing charges, along with the cancellation of your FedEx account number.



- 1. Use the 'Print' button on this page to print your label to your laser or inkjet printer.
- 2. Fold the printed page along the horizontal line.
- 3. Place label in shipping pouch and affix it to your shipment so that the barcode portion of the label can be read and scanned.

Warning: Use only the printed original label for shipping. Using a photocopy of this label for shipping purposes is fraudulent and could result in additional billing charges, along with the cancellation of your FedEx account number.



- 1. Use the 'Print' button on this page to print your label to your laser or inkjet printer.
- 2. Fold the printed page along the horizontal line.
- 3. Place label in shipping pouch and affix it to your shipment so that the barcode portion of the label can be read and scanned.

Warning: Use only the printed original label for shipping. Using a photocopy of this label for shipping purposes is fraudulent and could result in additional billing charges, along with the cancellation of your FedEx account number.



- 1. Use the 'Print' button on this page to print your label to your laser or inkjet printer.
- 2. Fold the printed page along the horizontal line.
- 3. Place label in shipping pouch and affix it to your shipment so that the barcode portion of the label can be read and scanned.

Warning: Use only the printed original label for shipping. Using a photocopy of this label for shipping purposes is fraudulent and could result in additional billing charges, along with the cancellation of your FedEx account number.



- 1. Use the 'Print' button on this page to print your label to your laser or inkjet printer.
- 2. Fold the printed page along the horizontal line.
- 3. Place label in shipping pouch and affix it to your shipment so that the barcode portion of the label can be read and scanned.

Warning: Use only the printed original label for shipping. Using a photocopy of this label for shipping purposes is fraudulent and could result in additional billing charges, along with the cancellation of your FedEx account number.



- 1. Use the 'Print' button on this page to print your label to your laser or inkjet printer.
- 2. Fold the printed page along the horizontal line.
- 3. Place label in shipping pouch and affix it to your shipment so that the barcode portion of the label can be read and scanned.

Warning: Use only the printed original label for shipping. Using a photocopy of this label for shipping purposes is fraudulent and could result in additional billing charges, along with the cancellation of your FedEx account number.



- 1. Use the 'Print' button on this page to print your label to your laser or inkjet printer.
- 2. Fold the printed page along the horizontal line.
- 3. Place label in shipping pouch and affix it to your shipment so that the barcode portion of the label can be read and scanned.

Warning: Use only the printed original label for shipping. Using a photocopy of this label for shipping purposes is fraudulent and could result in additional billing charges, along with the cancellation of your FedEx account number.




- 1. Use the 'Print' button on this page to print your label to your laser or inkjet printer.
- 2. Fold the printed page along the horizontal line.
- 3. Place label in shipping pouch and affix it to your shipment so that the barcode portion of the label can be read and scanned.

Warning: Use only the printed original label for shipping. Using a photocopy of this label for shipping purposes is fraudulent and could result in additional billing charges, along with the cancellation of your FedEx account number.




- 1. Use the 'Print' button on this page to print your label to your laser or inkjet printer.
- 2. Fold the printed page along the horizontal line.
- 3. Place label in shipping pouch and affix it to your shipment so that the barcode portion of the label can be read and scanned.

Warning: Use only the printed original label for shipping. Using a photocopy of this label for shipping purposes is fraudulent and could result in additional billing charges, along with the cancellation of your FedEx account number.



- 1. Use the 'Print' button on this page to print your label to your laser or inkjet printer.
- 2. Fold the printed page along the horizontal line.
- 3. Place label in shipping pouch and affix it to your shipment so that the barcode portion of the label can be read and scanned.

Warning: Use only the printed original label for shipping. Using a photocopy of this label for shipping purposes is fraudulent and could result in additional billing charges, along with the cancellation of your FedEx account number.



- 1. Use the 'Print' button on this page to print your label to your laser or inkjet printer.
- 2. Fold the printed page along the horizontal line.
- 3. Place label in shipping pouch and affix it to your shipment so that the barcode portion of the label can be read and scanned.

Warning: Use only the printed original label for shipping. Using a photocopy of this label for shipping purposes is fraudulent and could result in additional billing charges, along with the cancellation of your FedEx account number.



- 1. Use the 'Print' button on this page to print your label to your laser or inkjet printer.
- 2. Fold the printed page along the horizontal line.
- 3. Place label in shipping pouch and affix it to your shipment so that the barcode portion of the label can be read and scanned.

Warning: Use only the printed original label for shipping. Using a photocopy of this label for shipping purposes is fraudulent and could result in additional billing charges, along with the cancellation of your FedEx account number.



- 1. Use the 'Print' button on this page to print your label to your laser or inkjet printer.
- 2. Fold the printed page along the horizontal line.
- 3. Place label in shipping pouch and affix it to your shipment so that the barcode portion of the label can be read and scanned.

Warning: Use only the printed original label for shipping. Using a photocopy of this label for shipping purposes is fraudulent and could result in additional billing charges, along with the cancellation of your FedEx account number.



- 1. Use the 'Print' button on this page to print your label to your laser or inkjet printer.
- 2. Fold the printed page along the horizontal line.
- 3. Place label in shipping pouch and affix it to your shipment so that the barcode portion of the label can be read and scanned.

Warning: Use only the printed original label for shipping. Using a photocopy of this label for shipping purposes is fraudulent and could result in additional billing charges, along with the cancellation of your FedEx account number.



- 1. Use the 'Print' button on this page to print your label to your laser or inkjet printer.
- 2. Fold the printed page along the horizontal line.
- 3. Place label in shipping pouch and affix it to your shipment so that the barcode portion of the label can be read and scanned.

Warning: Use only the printed original label for shipping. Using a photocopy of this label for shipping purposes is fraudulent and could result in additional billing charges, along with the cancellation of your FedEx account number.



- 1. Use the 'Print' button on this page to print your label to your laser or inkjet printer.
- 2. Fold the printed page along the horizontal line.
- 3. Place label in shipping pouch and affix it to your shipment so that the barcode portion of the label can be read and scanned.

Warning: Use only the printed original label for shipping. Using a photocopy of this label for shipping purposes is fraudulent and could result in additional billing charges, along with the cancellation of your FedEx account number.



- 1. Use the 'Print' button on this page to print your label to your laser or inkjet printer.
- 2. Fold the printed page along the horizontal line.
- 3. Place label in shipping pouch and affix it to your shipment so that the barcode portion of the label can be read and scanned.

Warning: Use only the printed original label for shipping. Using a photocopy of this label for shipping purposes is fraudulent and could result in additional billing charges, along with the cancellation of your FedEx account number.



- 1. Use the 'Print' button on this page to print your label to your laser or inkjet printer.
- 2. Fold the printed page along the horizontal line.
- 3. Place label in shipping pouch and affix it to your shipment so that the barcode portion of the label can be read and scanned.

Warning: Use only the printed original label for shipping. Using a photocopy of this label for shipping purposes is fraudulent and could result in additional billing charges, along with the cancellation of your FedEx account number.



- 1. Use the 'Print' button on this page to print your label to your laser or inkjet printer.
- 2. Fold the printed page along the horizontal line.
- 3. Place label in shipping pouch and affix it to your shipment so that the barcode portion of the label can be read and scanned.

Warning: Use only the printed original label for shipping. Using a photocopy of this label for shipping purposes is fraudulent and could result in additional billing charges, along with the cancellation of your FedEx account number.




1. Use the 'Print' button on this page to print your label to your laser or inkjet printer.

2. Fold the printed page along the horizontal line.


3. Place label in shipping pouch and affix it to your shipment so that the barcode portion of the label can be read and scanned.

Warning: Use only the printed original label for shipping. Using a photocopy of this label for shipping purposes is fraudulent and could result in additional billing charges, along with the cancellation of your FedEx account number.




- 1. Use the 'Print' button on this page to print your label to your laser or inkjet printer.
- 2. Fold the printed page along the horizontal line.
- 3. Place label in shipping pouch and affix it to your shipment so that the barcode portion of the label can be read and scanned.

Warning: Use only the printed original label for shipping. Using a photocopy of this label for shipping purposes is fraudulent and could result in additional billing charges, along with the cancellation of your FedEx account number.




- 1. Use the 'Print' button on this page to print your label to your laser or inkjet printer.
- 2. Fold the printed page along the horizontal line.
- 3. Place label in shipping pouch and affix it to your shipment so that the barcode portion of the label can be read and scanned.

Warning: Use only the printed original label for shipping. Using a photocopy of this label for shipping purposes is fraudulent and could result in additional billing charges, along with the cancellation of your FedEx account number.



- 1. Use the 'Print' button on this page to print your label to your laser or inkjet printer.
- 2. Fold the printed page along the horizontal line.
- 3. Place label in shipping pouch and affix it to your shipment so that the barcode portion of the label can be read and scanned.

Warning: Use only the printed original label for shipping. Using a photocopy of this label for shipping purposes is fraudulent and could result in additional billing charges, along with the cancellation of your FedEx account number.



1. Use the 'Print' button on this page to print your label to your laser or inkjet printer.

2. Fold the printed page along the horizontal line.

3. Place label in shipping pouch and affix it to your shipment so that the barcode portion of the label can be read and scanned.

Warning: Use only the printed original label for shipping. Using a photocopy of this label for shipping purposes is fraudulent and could result in additional billing charges, along with the cancellation of your FedEx account number.



- 1. Use the 'Print' button on this page to print your label to your laser or inkjet printer.
- 2. Fold the printed page along the horizontal line.
- 3. Place label in shipping pouch and affix it to your shipment so that the barcode portion of the label can be read and scanned.

Warning: Use only the printed original label for shipping. Using a photocopy of this label for shipping purposes is fraudulent and could result in additional billing charges, along with the cancellation of your FedEx account number.



- 1. Use the 'Print' button on this page to print your label to your laser or inkjet printer.
- 2. Fold the printed page along the horizontal line.
- 3. Place label in shipping pouch and affix it to your shipment so that the barcode portion of the label can be read and scanned.

Warning: Use only the printed original label for shipping. Using a photocopy of this label for shipping purposes is fraudulent and could result in additional billing charges, along with the cancellation of your FedEx account number.



- 1. Use the 'Print' button on this page to print your label to your laser or inkjet printer.
- 2. Fold the printed page along the horizontal line.
- 3. Place label in shipping pouch and affix it to your shipment so that the barcode portion of the label can be read and scanned.

Warning: Use only the printed original label for shipping. Using a photocopy of this label for shipping purposes is fraudulent and could result in additional billing charges, along with the cancellation of your FedEx account number.



- 1. Use the 'Print' button on this page to print your label to your laser or inkjet printer.
- 2. Fold the printed page along the horizontal line.
- 3. Place label in shipping pouch and affix it to your shipment so that the barcode portion of the label can be read and scanned.

Warning: Use only the printed original label for shipping. Using a photocopy of this label for shipping purposes is fraudulent and could result in additional billing charges, along with the cancellation of your FedEx account number.



- 1. Use the 'Print' button on this page to print your label to your laser or inkjet printer.
- Fold the printed page along the horizontal line.
- 3. Place label in shipping pouch and affix it to your shipment so that the barcode portion of the label can be read and scanned.

Warning: Use only the printed original label for shipping. Using a photocopy of this label for shipping purposes is fraudulent and could result in additional billing charges, along with the cancellation of your FedEx account number.



- 1. Use the 'Print' button on this page to print your label to your laser or inkjet printer.
- 2. Fold the printed page along the horizontal line.
- 3. Place label in shipping pouch and affix it to your shipment so that the barcode portion of the label can be read and scanned.

Warning: Use only the printed original label for shipping. Using a photocopy of this label for shipping purposes is fraudulent and could result in additional billing charges, along with the cancellation of your FedEx account number.



- 1. Use the 'Print' button on this page to print your label to your laser or inkjet printer.
- 2. Fold the printed page along the horizontal line.
- 3. Place label in shipping pouch and affix it to your shipment so that the barcode portion of the label can be read and scanned.

Warning: Use only the printed original label for shipping. Using a photocopy of this label for shipping purposes is fraudulent and could result in additional billing charges, along with the cancellation of your FedEx account number.

Use of this system constitutes your agreement to the service conditions in the current FedEx Service Guide, available on fedex.com.FedEx will not be responsible for any claim in excess of \$100 per package, whether the result of loss, damage, delay, non-delivery, misdelivery, or misinformation, unless you declare a higher value, pay an additional charge, document your actual loss and file a timely claim.Limitations found in the current FedEx Service Guide apply. Your right to recover from FedEx for any loss, including intrinsic value of the package, loss of sales, income interest, profit, attorney's fees, costs, and other forms of damage whether direct, incidental, consequential, or special is limited to the greater of \$100 or the authorized declared value. Recovery cannot exceed actual documented loss.Maximum for items of extraordinary value is \$1,000, e.g. jewelry, precious metals, negotiable instruments and other items listed in our ServiceGuide. Written claims must be filed within strict time limits, see current FedEx Service Guide.

1/1



- 1. Use the 'Print' button on this page to print your label to your laser or inkjet printer.
- 2. Fold the printed page along the horizontal line.
- 3. Place label in shipping pouch and affix it to your shipment so that the barcode portion of the label can be read and scanned.

Warning: Use only the printed original label for shipping. Using a photocopy of this label for shipping purposes is fraudulent and could result in additional billing charges, along with the cancellation of your FedEx account number.



- 1. Use the 'Print' button on this page to print your label to your laser or inkjet printer.
- 2. Fold the printed page along the horizontal line.
- 3. Place label in shipping pouch and affix it to your shipment so that the barcode portion of the label can be read and scanned.

Warning: Use only the printed original label for shipping. Using a photocopy of this label for shipping purposes is fraudulent and could result in additional billing charges, along with the cancellation of your FedEx account number.



- 1. Use the 'Print' button on this page to print your label to your laser or inkjet printer.
- 2. Fold the printed page along the horizontal line.
- 3. Place label in shipping pouch and affix it to your shipment so that the barcode portion of the label can be read and scanned.

Warning: Use only the printed original label for shipping. Using a photocopy of this label for shipping purposes is fraudulent and could result in additional billing charges, along with the cancellation of your FedEx account number.



- 1. Use the 'Print' button on this page to print your label to your laser or inkjet printer.
- 2. Fold the printed page along the horizontal line.
- 3. Place label in shipping pouch and affix it to your shipment so that the barcode portion of the label can be read and scanned.

Warning: Use only the printed original label for shipping. Using a photocopy of this label for shipping purposes is fraudulent and could result in additional billing charges, along with the cancellation of your FedEx account number.



- 1. Use the 'Print' button on this page to print your label to your laser or inkjet printer.
- 2. Fold the printed page along the horizontal line.
- 3. Place label in shipping pouch and affix it to your shipment so that the barcode portion of the label can be read and scanned.

Warning: Use only the printed original label for shipping. Using a photocopy of this label for shipping purposes is fraudulent and could result in additional billing charges, along with the cancellation of your FedEx account number.



- 1. Use the 'Print' button on this page to print your label to your laser or inkjet printer.
- 2. Fold the printed page along the horizontal line.
- 3. Place label in shipping pouch and affix it to your shipment so that the barcode portion of the label can be read and scanned.

Warning: Use only the printed original label for shipping. Using a photocopy of this label for shipping purposes is fraudulent and could result in additional billing charges, along with the cancellation of your FedEx account number.



- 1. Use the 'Print' button on this page to print your label to your laser or inkjet printer.
- 2. Fold the printed page along the horizontal line.
- 3. Place label in shipping pouch and affix it to your shipment so that the barcode portion of the label can be read and scanned.

Warning: Use only the printed original label for shipping. Using a photocopy of this label for shipping purposes is fraudulent and could result in additional billing charges, along with the cancellation of your FedEx account number.



- 1. Use the 'Print' button on this page to print your label to your laser or inkjet printer.
- 2. Fold the printed page along the horizontal line.
- 3. Place label in shipping pouch and affix it to your shipment so that the barcode portion of the label can be read and scanned.

Warning: Use only the printed original label for shipping. Using a photocopy of this label for shipping purposes is fraudulent and could result in additional billing charges, along with the cancellation of your FedEx account number.



- 1. Use the 'Print' button on this page to print your label to your laser or inkjet printer.
- 2. Fold the printed page along the horizontal line.
- 3. Place label in shipping pouch and affix it to your shipment so that the barcode portion of the label can be read and scanned.

Warning: Use only the printed original label for shipping. Using a photocopy of this label for shipping purposes is fraudulent and could result in additional billing charges, along with the cancellation of your FedEx account number.



- 1. Use the 'Print' button on this page to print your label to your laser or inkjet printer.
- 2. Fold the printed page along the horizontal line.
- 3. Place label in shipping pouch and affix it to your shipment so that the barcode portion of the label can be read and scanned.

Warning: Use only the printed original label for shipping. Using a photocopy of this label for shipping purposes is fraudulent and could result in additional billing charges, along with the cancellation of your FedEx account number.



- 1. Use the 'Print' button on this page to print your label to your laser or inkjet printer.
- 2. Fold the printed page along the horizontal line.
- 3. Place label in shipping pouch and affix it to your shipment so that the barcode portion of the label can be read and scanned.

Warning: Use only the printed original label for shipping. Using a photocopy of this label for shipping purposes is fraudulent and could result in additional billing charges, along with the cancellation of your FedEx account number.



- 1. Use the 'Print' button on this page to print your label to your laser or inkjet printer.
- 2. Fold the printed page along the horizontal line.
- 3. Place label in shipping pouch and affix it to your shipment so that the barcode portion of the label can be read and scanned.

Warning: Use only the printed original label for shipping. Using a photocopy of this label for shipping purposes is fraudulent and could result in additional billing charges, along with the cancellation of your FedEx account number.



1. Use the 'Print' button on this page to print your label to your laser or inkjet printer.

2. Fold the printed page along the horizontal line.

3. Place label in shipping pouch and affix it to your shipment so that the barcode portion of the label can be read and scanned.

Warning: Use only the printed original label for shipping. Using a photocopy of this label for shipping purposes is fraudulent and could result in additional billing charges, along with the cancellation of your FedEx account number.



1. Use the 'Print' button on this page to print your label to your laser or inkjet printer.

2. Fold the printed page along the horizontal line.

3. Place label in shipping pouch and affix it to your shipment so that the barcode portion of the label can be read and scanned.

Warning: Use only the printed original label for shipping. Using a photocopy of this label for shipping purposes is fraudulent and could result in additional billing charges, along with the cancellation of your FedEx account number.



- 1. Use the 'Print' button on this page to print your label to your laser or inkjet printer.
- 2. Fold the printed page along the horizontal line.
- 3. Place label in shipping pouch and affix it to your shipment so that the barcode portion of the label can be read and scanned.

Warning: Use only the printed original label for shipping. Using a photocopy of this label for shipping purposes is fraudulent and could result in additional billing charges, along with the cancellation of your FedEx account number.



- 1. Use the 'Print' button on this page to print your label to your laser or inkjet printer.
- 2. Fold the printed page along the horizontal line.
- 3. Place label in shipping pouch and affix it to your shipment so that the barcode portion of the label can be read and scanned.

Warning: Use only the printed original label for shipping. Using a photocopy of this label for shipping purposes is fraudulent and could result in additional billing charges, along with the cancellation of your FedEx account number.



- 1. Use the 'Print' button on this page to print your label to your laser or inkjet printer.
- 2. Fold the printed page along the horizontal line.
- 3. Place label in shipping pouch and affix it to your shipment so that the barcode portion of the label can be read and scanned.

Warning: Use only the printed original label for shipping. Using a photocopy of this label for shipping purposes is fraudulent and could result in additional billing charges, along with the cancellation of your FedEx account number.

This foregoing document was electronically filed with the Public Utilities

Commission of Ohio Docketing Information System on

5/24/2021 5:23:50 PM

in

Case No(s). 21-0268-EL-BLN

Summary: Notice Proof of Compliance and associated exhibits for the Hillsboro-Millbrook Park 138 kV Circuit Rebuild Project electronically filed by Tanner Wolffram on behalf of AEP Ohio Transmission Company, Inc.