BEFORE

THE PUBLIC UTILITIES COMMISSION OF OHIO

In the Matter of the Application of)	
Columbia Gas of Ohio, Inc. for)	Case No. 08-0606-GA-AAM
Authority to Defer Environmental)	
Investigation and Remediation Costs.)	
ANNUAL DEF	ERRA	L REPORT OF
COLUMBIA C	SAS O	FOHIO, INC.

On May 19, 2008, Columbia Gas of Ohio, Inc. ("Columbia") filed its Application in this docket, requesting authority to defer on its books environmental investigation and remediation costs. By Entry dated September 24, 2008, the Commission approved the Application. Paragraph 11 of said Entry provides:

Prior to their deferral on its books, we require Columbia to make an annual filing in this docket detailing the costs incurred in the prior 12-month period covered by the deferrals and the total amount deferred to date.

Pursuant to Paragraph 11 of the September 24, 2008 Entry, Columbia provides the following information. The costs Columbia incurred for the period December 2018 through November 2019, and which Columbia proposes to defer, are \$704,678.08. These costs are comprised of expenses incurred in the continued remediation of sites in Toledo, Fremont, Athens, Portsmouth, Lorain, Elyria, Columbus, and Fostoria, Ohio. Columbia's projects and costs are described in the following attachments:

Attachment 1 — Marion project description

Attachment 2 — Bellevue project description

Attachment 3 — Grandview Heights/Goodale project description

Attachment 4 — Toledo (Swan Creek) project description

Attachment 5 — Toledo cost detail

Attachment 6 — Fremont project description

Attachment 7 — Fremont cost detail

Attachment 8 — Fostoria (Crocker Street) project description

Attachment 9 — Fostoria (Crocker Street) cost detail

Attachment 10 — Athens project description

Attachment 11 — Athens cost detail

Attachment 12 — Portsmouth project description

Attachment 13 — Portsmouth cost detail

Attachment 14 — Lorain project description

Attachment 15 — Lorain cost detail

Attachment 16 — Elyria project description

Attachment 17 — Elyria cost detail

Attachment 18 — Columbus I project description

Attachment 19 — Columbus I cost detail

Attachment 20 — Columbus II project description

Attachment 21 — Columbus II cost detail

Attachment 22 — Fostoria II (Wood Street) project description

Attachment 23 — Fostoria II (Wood Street) cost detail

Attachment 24 — Toledo II project description

Attachment 25 — Toledo II cost detail

Additionally, Columbia has included in this report, as Attachment 26, a schedule showing the amounts deferred by year for all projects, and the total amount deferred to date.

Respectfully submitted by,

COLUMBIA GAS OF OHIO, INC.

/s/ Joseph M. Clark

Joseph M. Clark, Counsel of Record

Stephen B. Seiple, Asst. General Counsel (0003809)

Joseph M. Clark, Sr. Counsel (0080711)

P.O. Box 117

290 W. Nationwide Blvd.

Columbus, Ohio 43216-0117

Telephone: (614) 460-6988

E-mail: sseiple@nisource.com

josephclark@nisource.com

(Willing to accept service by e-mail)

Attorneys for

COLUMBIA GAS OF OHIO, INC.

CERTIFICATE OF SERVICE

The Public Utilities Commission of Ohio's e-filing system will electronically serve notice of the filing of this document on the parties referenced on the service list of the docket card who have electronically subscribed to the case. In addition, the undersigned hereby certifies that a copy of the foregoing document is also being served via electronic mail on the 10th day of December, 2019 upon the parties listed below.

/s/ Joseph M. Clark
By: Joseph M. Clark

Attorney for COLUMBIA GAS OF OHIO, INC.

Larry S. Sauer Office of the Ohio Consumers' Counsel 65 East State Street, 7th Floor Columbus, OH 43215-4203 larry.sauer@occ.ohio.gov



Marion


Description: This was a former manufactured gas plant ("MGP") site located at the southwest corner of West Street and Canal Street, which have since been named Prospect Street and Columbia Street respectively, in Marion, Marion County, Ohio. This MGP site, formerly owned by Marion Gas-Light Company, was operated from 1862 until 1902. Review of historical information, including Sanborn Fire Insurance Maps, deeds and other records, indicates the facility contained a number of structures including retorts, a coal shed, a meter house, tar well and gas holders. This former MGP plant was demolished between 1908 and 1914, with the property being redeveloped as housing with approximately 18 houses being constructed in the footprint of the MGP. Columbia has reviewed its corporate history and has determined it is a successor to entities that owned and operated the MGP.

A Phase I Assessment and phase II assessment were completed in 2006. Based upon findings of those investigations, 18 homes were purchased and demolished in advance of further site investigation activities in 2008. Remediation of the soil impacts was completed in 2011 and a No Further Action letter and Covenant Not to Sue ("CNS") was received in 2013 from Ohio EPA under the Voluntary Action Program ("VAP").

In November 2014, additional activities required under Ohio's VAP and related to the CNS were completed. These activities included submittal of documentation and participation in a meeting with the Ohio EPA related to a random CNS audit conducted by the Ohio EPA. The final audit report has not been received to date by Columbia.

No activities were performed during the twelve–month periods ending in November 2015, 2016, 2017, 2018, and 2019. No additional activities are expected at this location.

<u>Total Project Costs to Date:</u> Total incremental costs incurred by Columbia during the period January 2008 through November 2019, exclusive of the \$25,000 to be funded by Columbia, were \$910,678.93. This amount was deferred previously.



Bellevue

<u>Description:</u> This former MGP site is located on Howard Street, southwest of the intersection of Howard Street and Hamilton Street in Bellevue, Sandusky County, Ohio. A multi-unit residential structure and at least one private residence are located within the footprint of the former MGP. The site is bounded to the south by active railroad tracks beyond which lie a manufacturing facility and a residential area. The site is bounded to the north and west by residential areas. The site is bounded to the east by several residences beyond which lies an apparent railcar maintenance facility.

Based on a review of readily available historical information, including the Sanborn Fire Insurance maps, the MGP was constructed prior to 1899, and consisted of a gas plant building and a gas holder. A rail siding was also located adjacent to the plant, likely used for coal delivery. The 1901 Brown's Directory of American Gas Companies ("Brown's Directory") indicates that the facility was in operation in 1901 and that both coal carbonization and water gas processes were used to produce gas. A comparison of the 1899 and 1906 Sanborn Fire Insurance Maps indicate that the MGP building was expanded during this time period. The 1904 Brown's Directory states that manufactured gas operations had ceased and transitioned to natural gas prior to 1904. Columbia has reviewed its corporate history and has determined it is a successor to entities that owned and operated the MGP.

A Phase I environmental site assessment was completed in 2011 and a Phase II site assessment(s) were conducted between 2011 and 2013. Remediation of MGP soil impacts was completed in late 2013 and a No Further Action letter was issued by the VAP Certified Professional ("CP") for the project.

During the twelve-month periods ending in November 2015, 2016, 2017, 2018, and 2019, there were no additional activities performed or required. No additional activities are expected at this location.

<u>Total Project Costs to Date:</u> Total incremental costs incurred by Columbia during the period July 2009 through November 2019, exclusive of the \$25,000 to be funded by Columbia, were \$555,823.98. This amount was deferred previously.



Grandview Heights

Description: These facilities were comprised of a former district office, service center, warehouse, meter shops and phone center located at 825 Burr Avenue, 860 Burr Avenue, 901 Burr Avenue, 909 Burr Avenue and 920 Goodale Street, Grandview Heights, Ohio. These properties were sold by Columbia in December 2008, pursuant to a Letter Agreement For Purchase of Real Estate, ("Letter Agreement") dated July 18, 2008, as amended, between Columbia and NRI Equity Land Investments, LLC ("NRI"), and joined by Nationwide Realty Investors, Ltd. The purpose of this Letter Agreement was to clarify, resolve and allocate the financial responsibilities for the environmental condition of certain portions of the property and to close the transaction as contemplated by the Letter Agreement. Pursuant to the Letter Agreement the parties agreed that certain tests and investigations documented the presence of lead and polynuclear aromatic hydrocarbons ("PAHs") on or under the property which require investigation, cleanup, removal action, remedial action or other corrective action. Columbia agreed to pay a portion of the cost of the investigation and remediation costs associated therewith and a portion of the costs of the investigation, cleanup, removal action, remedial action or corrective action undertaken with respect to the documented presence of lead and PAHs on the property through: (1) a reduction in the purchase price of the property set forth in Agreement by the sum of \$200,000; and, (2) payment to NRI of the sum of \$500,000 toward NRI's costs that it has incurred or will incur, in the performance of investigation, cleanup, removal action, remedial action or corrective action as consideration for NRI's assumption of this responsibility. This amount was based on Columbia's evaluation of a report prepared by NRI's consultant. This report included preliminary cost evaluations that included estimates ranging from a low of \$508,500 up to \$3,218,565 dependent upon the intended use of the land.

During the twelve-month periods ending in November 2015, 2016, 2017, 2018, and 2019, no activities were completed on Grandview Heights. No additional activities are expected at this location.

<u>Total Project Costs:</u> Total incremental costs incurred by Columbia during the January 2008 through November 2019, exclusive of the \$25,000 to be funded by Columbia, were \$475,000. This amount was deferred previously.



Toledo (Swan Creek)

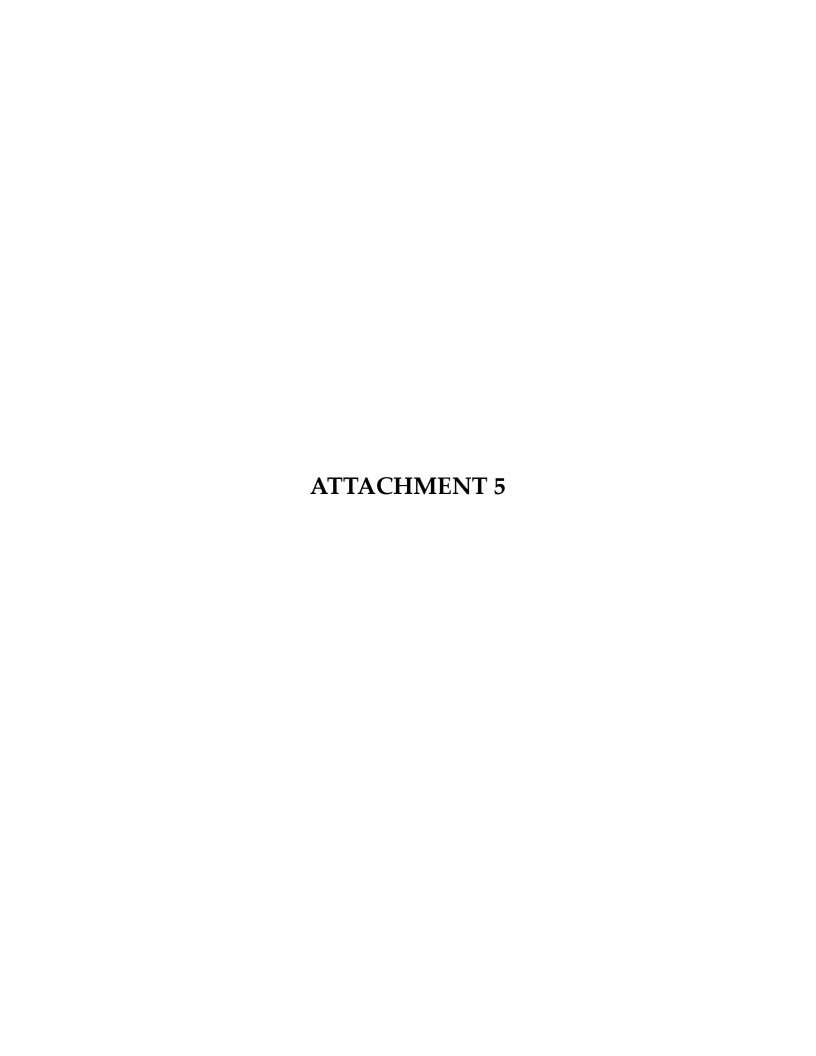
<u>Description:</u> The former Toledo Gas Light and Coke Company site located at 333 South Erie Street, Toledo, was owned and operated by Columbia as a Service Center until it sold the property and building in March 2011. The site is in the process of being remediated in accordance with Ohio's VAP regulations by the new property owner, River Road Redevelopment H, LLC ("R3II"). While the site was originally entered into the VAP with Columbia as the remedial applicant, after purchasing the property, R3II is now the remedial applicant. The Ohio EPA issued a Covenant Not to Sue for the site on November 10, 2014.

The former MGP property, located at 333 South Erie Street, Toledo, is adjacent to Swan Creek. The indemnification with R3I1 does not cover remediation of Swan Creek. Columbia will manage any sediment investigation and remediation under a future regulatory scenario. Sediments have been subject to a preliminary ecological assessment and limited sampling which indicated some areas of MGP related impacts. The state and federal regulatory agencies have expressed interest in the status of Swan Creek as a tributary to the Maumee River which is an identified Area of Concern under the Federal Great Lakes Legacy Act. There is a documented history of multiple parties discharging to the creek. Additional sediment investigation will be necessary since the extent of impacts and responsibility for those impacts have yet to be determined. In 2011, Columbia authorized an evaluation of: 1) sediment remedial approaches; 2) potential participation in Great Lakes Legacy Act Funding; and, 3) the potential impacts from other sources.

During the twelve-month periods ending in November 2015, 2016, and 2017, no activities were completed on Swan Creek.

Costs were incurred in 2018 and 2019 to monitor agency initiatives to characterize Swan Creek sediment quality under the Great Lakes Legacy Act and to evaluate other potential contributors to Swan Creek sediment degradation.

<u>Total Project Costs to Date:</u> Total incremental costs incurred by Columbia during the January 2008 through November 2019, exclusive of the \$25,000 to be funded by Columbia, were \$163,773.16. This amount is comprised of \$149,094.67 previously deferred and \$14,678.49 (through November 2019) for work performed during the period December 2018 through November 2019. Attachment 5 sets forth a detailed breakdown of these expenses incurred during the period December 2018 through November 2019.



Line No.	Month	CE	ACTIV	TRAN CNTR	Amount	Description
1	November-11	3C23	07330	1121	28,000.00	Installation of data logger and summarization of sediment issues
2	Total through Nove	ember 30, 2	2011		28,000.00	
3 4	June-13 June-13	3C23 3C23	07901 07901	1031 1031		Environmental Refresh Cost Environmental Refresh Cost
5	Total				588.52	
6	Total December 20	012 - Novei	mber 2013	;	588.52	
7 8	March-17 March-17	3021 3021	05602 05602	E019 E019		Professional Services Professional Services
9	Total				38,797.33	
10	April-17	3021	05602	E019	3,902.05	Professional Services
11	Total				3,902.05	
12 13	June-17 June-17	3021 3021	05602 05602	E019 E019		Professional Services Professional Services
14	Total				3,412.93	
15	July-17	3021	05602	E019	6,262.50	Professional Services
16	Total				6,262.50	
17	November-19	3021	05602	E019	10,643.50	Professional Services
18	Total				10,643.50	
19	Total December 2	016 - Nove	mber 2017	,	63,018.31	
20 21 22	March-18 March-18 March-18	3021 3021 3021	05605 05605 05605	E019 E019 E019	5,556.00	Professional Services Professional Services Professional Services
23	Total				32,973.59	
24 25	May-18 May-18	3021 3021	05602 05602	E019 E019		Professional Services Professional Services
26	Total				25,966.25	
27	June-18	3021	05602	E019	3,835.00	Professional Services
28	Total				3,835.00	
29 30	September-18 September-18	3021 3021	05602 05602	E019 E019	•	Professional Services Professional Services
31	Total				19,713.00	
32	Total December 2	017 - Nove	mber 2018	3	82,487.84	
33	February-19	3021	05602	E019	3,397.50	Professional Services
34	Total				3,397.50	
35 36 37	March-19 March-19 March-19	3021 3021 3021	05602 05602 05602	E019 E019 E019	2,700.88	Professional Services Professional Services Professional Services
38	Total				10,849.79	
39	August-19	3021	05602	E019	172.48	Professional Services

40	Total				172.48	
41	October-19	3021	05602	E019	258.72	Professional Services
42	Total				258.72	
43	Total December 201	18 - Nover	mber 2019		14,678.49	
44	Total All Payments				188,773.16	
45	Less: Company Fun	ided Amou	unt		25,000.00	
46	Net Deferred Amou	nt			163,773.16	



Fremont

<u>Description:</u> An MGP operated at the Site from about 1873 to 1904 on two parcels at Justice and Knapp Streets, Fremont, Sandusky County, Ohio. The MGP Property was owned by a predecessor of Columbia from 1863 to 1929. The Holder Property was owned by a predecessor of Columbia from 1901 to 1935. A Phase I Assessment for the site was completed in 2011.

A Phase II assessment was started in 2012 and is ongoing. Columbia has conducted multiple sampling events at the Site between August 2012 and October 2018 including three soil sampling events, two phases of Tar Green Optical Screening Tool ("TarGOST®") investigation to identify and delineate dense non-aqueous phase ("DNAPL") impacts at the Site, multiple groundwater sampling events and multiple vapor/air sampling events.

During the twelve-month period ending in November 2019, additional investigation work to address data gaps was completed on both of the MGP parcels. A Pass-Through Demonstration was submitted to the Ohio EPA to demonstrate that Chlorinated Volatile Organic Compounds ("CVOCs") detected in groundwater and sub-slab vapor at the Site are not associated with the former MGP operations that occurred at the Site or following the former MGP operations. The Ohio EPA did not accept the Pass-Through Demonstration for the Holder property and Columbia is negotiating with the Ohio EPA on next steps for 2020.

<u>Total Project Costs to Date:</u> Total incremental costs incurred by Columbia during the period December 2010 through November 2019, exclusive of the \$25,000 to be funded by Columbia, were \$1,012,612.95. This amount is comprised of \$950,687.76 previously deferred and \$61,925.19 (through November 2019) for work performed during the period December 2018 through November 2019. Attachment 7 sets forth a detailed breakdown of these expenses incurred during the period December 2018 through November 2019.



Line No.	Month	CE	ACTIV	TRAN CNTR	Amount	Description
1	September-11	3C23	07703	1053	488.75	Community relations services
2	Total				488.75	
3 4	October-11 October-11	3C23 3C23	07703 07703	1053 1053		Dues for MGP Consortium Site assessment
5	Total				33,913.63	
6	November-11	3C23	07703	1053	8,820.80	Site assessment
7	Total				8,820.80	
8	Total December 20	10 - Novemb	per 2011		43,223.18	
9	December-11	3C23	07703	1053	431.25	Professional Services
10	Total				431.25	
11	January-12	3C23	07703	1053		Site assessment
12	January-12	3C23	07703	1053	1,046.77	Environmental refresh costs
13	January-12	3C23	07703	1053		Environmental refresh costs
14	Total				3,310.44	
15	February-12	3C23	07703	1053	2,009.00	Cost modeling
16	Total				2,009.00	
17 18	June-12 June-12	3C23 3C23	07703 07703	1053 1053		Environmental refresh costs Environmental refresh costs
19	Total	0020	01.00	.000	739.69	
20	August-12	3C23	07703	1053		Environmental refresh costs
		3023	07703	1000		LITVIIOIIIIEITAI TEITESIT COSIS
21	Total				173.81	
22 23	September-12 September-12	3C23 3C23	07703 07703	1053 1053		Site assessment Professional Services
24	Total				8,154.92	
25	October-12	3C23	07703	1053	222.64	Site assessment
26	Total				222.64	
27	November-12	3C23	07703	1053	4,155.89	Professional Services
28	Total				4,155.89	
29	Total December 20	11 - Novemb	per 2012		19,197.64	
30	December-12	3C23	07703	1053	2,791.88	Site Assessment/Professional Services
31	Total				2,791.88	
32	January-13	3C23	07703	1053		Site Assessment/Professional Services
33 34	January-13 January-13	3B60 3B60	07703 07703	1053 1053		Site Assessment/Professional Services Site Assessment/Professional Services
35	January-13	3B60	07703	1053		Site Assessment/Professional Services
36	Total				29,482.54	
37 38	March-13 March-13	3C23 3C23	07703 07703	1053 1053		Site Assessment/Professional Services Professional Services
39	Total				9,698.80	

40	April-13	3C23	07703	1053	552.06	Professional Services
41	April-13	3C23	07703	1053		Professional Services
71	71011110	0020	07700	1000	010.00	Torcosional Cervices
42	Total				1,362.06	
	Total				1,002.00	
43	May-13	3C23	07703	1053	535.45	Professional Services
44	May-13	3C23	07703	1053		Environmental Refresh Cost
	Way 10	0020	07700	1000	17.00	Environmental Remesh Cost
45	Total				552.78	
40	Total				002.70	
46	June-13	3B60	07703	1053	1 175 00	Site Assessment
47	June-13	3B60	07703	1053		Site Assessment
48	June-13	3B60	07703	1053		Site Assessment
49		3B60			,	
	June-13		07703	1053		Site Assessment
50	June-13	3C23	07703	1053		Professional Services
51	June-13	3C23	07703	1053		Environmental Refresh Cost
52	June-13	3C23	07703	1053	283.58	Environmental Refresh Cost
50	Takal				40.005.04	
53	Total				12,905.24	
54	July-13	3C23	07703	1053	5,503.88	Professional Services
55	Total				5,503.88	
56	August-13	3C23	07703	1053		Site Assessment/Professional Services
57	August-13	3B60	07703	1053		Professional Services
58	August-13	0072	07703	1053	66.73	Environmental Refresh Cost
59	Total				6,314.63	
60	September-13	3C23	07703	1053		Site Assessment/Professional Services
61	September-13	3B60	07703	1053	1,655.55	Environmental Testing
62	September-13	3B60	07703	1053	1,655.55	Environmental Testing
63	September-13	3B60	07703	1053	2,752.00	Environmental Testing
64	September-13	3B60	07703	1053	48.75	Environmental Testing
65	September-13	3B60	07703	1053	2,820.00	Environmental Testing
66	Total				25,555.49	
67	October-13	3C23	07703	1053	36,406.42	Site Assessment/Professional Services
68	October-13	0072	07703	1053	92.42	Environmental Refresh Cost
69	Total				36,498.84	
70	November-13	3C23	07703	1053	6,407.40	Professional Services
71	November-13	3C23	07703	1053	2.35	Environmental Refresh Cost
72	Total				6,409.75	
73	Total December 20	12 - Novem	ber 2013		137,075.89	
74	December-13	3C23	07703	1053	799.60	Professional Services
75	December-13	3C23	07703	1053		Environmental Refresh Cost
76	Total				853.79	
. 0	Total				000.70	
77	January-14	3C23	07703	1053	480.00	Professional Services
78	January-14	3B66	07703	1053		Environmental Testing
10	oundary in	0200	01100	1000	17 0.00	211VII OTIMIOTICAL TOOLING
79	Total				958.00	
10	Total				000.00	
80	February-14	3B60	07703	1053	265.65	Environmental Testing
81	February-14	3C23	07703	1053		Professional Services
01	1 obludiy 14	0020	07700	1000	2,100.00	Torcosional oct vides
82	Total				2,424.55	
52	10101				2,424.00	
83	March-14	3C23	07703	1053	894 60	Professional Services
84	March-14	3B60	07703	1053		Environmental Testing
5 ¬	WIGHT IT	3200	57700	.000	2,720.00	g
85	Total				3,619.60	
	. 0.0.				3,010.00	
86	April-14	3021	05602	E013	2 824 67	Professional Services
50	April-14	3021	55002	_010	۷,027.01	

				January 2000	TAOVOITIE	2010
87	April-14	3021	05602	E013	13.59	Environmental Refresh Cost
	•					
88	Total				2,838.26	
00	Total				2,030.20	
00	M= 4.4	0004	05000	F040	4 000 40	Destacional Comissa
89	May-14	3021	05602	E013		Professional Services
90	May-14	3021	05602	E013	162.13	Environmental Refresh Cost
91	Total				1,524.26	
0.	10101				1,02 1.20	
92	June-14	3021	05602	E013	3,086.54	Professional Services
93	June-14	3021	05602	E013	625.72	Environmental Refresh Cost
94	Total				3,712.26	
95	July-14	3021	05602	E013	7,824.00	Environmental Testing
96	July-14	3021	05602	E013	1.131.00	Environmental Testing
•	5	5522	00002	20.0	2,202.00	g
97	Total				8,955.00	
00	A	2024	05000	E040	24 470 00	Cit - A
98	August-14	3021	05602	E013	24,179.80	Site Assessment
99	Total				24,179.80	
99	Iolai				24,173.00	
100	October-14	3021	05602	E013	6 532 78	Professional Services
101	October-14	3021	05602	E013	6,673.30	Professional Services
102	Total				13,206.08	
					-,	
103	November-14	3021	05602	E013	2 153 34	Professional Services
103	MOVELLINGI-14	3021	03002	L013	2,100.04	Floressional Services
104	Total				2,153.34	
105	Total December 20	13 - Novemb	oer 2014		64,424.94	
106	December-14	3021	05602	E013	5 794 08	Site Assessment/Professional Services
107	December-14	3021	05602	E013		Site Assessment/Professional Services
107	December-14	3021	03002	L013	0,030.01	Site Assessment/Flotessional Services
108	Total				14,630.69	
109	February-15	3021	05602	E013	39,985.81	Site Assessment/Professional Services
110	February-15	3021	05602	E013	380.57	Environmental Refresh Cost
111	February-15	3021	05602	E013		Site Assessment/Professional Services
	1 Columny 10	0021	00002	2010	0,120.04	One Assessment Tolessional Services
440	T-1-1				45 404 70	
112	Total				45,491.72	
113	May-15	3021	05602	E013	16,467.50	Environmental Testing
114	May-15	3021	05602	E013	2,050.00	Environmental Testing
115	May-15	3021	05602	E013		Environmental Testing
116	May-15	3021	05602	E013		Environmental Testing
	•					
117	May-15	3021	05602	E013	,	Environmental Refresh Cost
118	May-15	3021	05602	E013		Site Assessment/Professional Services
119	May-15	3021	05602	E013	2,285.00	Environmental Testing
120	May-15	3021	05602	E013		Site Assessment/Professional Services
121	May-15	3021	05602	E013		Site Assessment/Professional Services
121	Way 10	0021	00002	2010	4,104.40	Olic 7 loocooment/1 Toleoplonal Cervices
400	Tatal				F4 040 40	
122	Total				54,319.13	
123	August-15	3021	05602	E013	2,823.69	Site Assessment/Professional Services
	-					
124	Total				2,823.69	
					_,0_0.00	
105	Santamber 15	2024	05600	E012	246.67	Environmental Potroch Cost
125	September-15	3021	05602	E013	340.67	Environmental Refresh Cost
126	Total				346.67	
127	October-15	3021	05605	E013	1,124.94	Technical Assitance
128	October-15	3021	05602	E013		Environmental Refresh Cost
. 20	20,0001 10	3021	33002	_0.0	.,000.20	
400					0.000.00	
129	Total				2,980.23	

130	November-15	3021	05602	E013	867.92	Data Hosting
131	Total				867.92	
132	Total December 2	014 - Novemb	per 2015		121,460.05	
133 134 135	December-15 December-15 December-15	3021 3021 3021	05605 05605 05602	E013 E013 E013	992.36	Professional Services Technical Assitance Site Assessment/Professional Services
136	Total				15,969.04	
137	January-16	3021	05602	E013	93.30	Professional Services
138	Total				93.30	
139	February-16	3021	05602	E013	1,758.73	Site Assessment/Professional Services
140	Total				1,758.73	
141 142	April-16 April-16	3021 3021	05602 05605	E013 E013		Professional Services Technical Assitance
143	Total				1,561.27	
144 145	May-16 May-16	3021 3021	05606 05602	E013 E013		Technical Assitance Professional Services
146	May-16	3021	05602	E013	,	Test America
147	Total				6,305.94	
148 149	June-16 June-16	3021 3021	05602 05602	E013 E013		Professional Services Test America
150	Total				37,517.97	
151	July-16	3021	05602	E013	3,364.00	Test America
152	July-16	3021	05602	E013	,	Test America
153 154	July-16 July-16	3021 3021	05602 05602	E013 E013		Test America Professional Services
155	July-16	3021	05602	E013		Professional Services
156	Total				30,880.46	
157	August-16	3021	05602	E013	2.894.00	Test America
158	August-16	3021	05602	E013	,	Test America
159	August-16	3021	05602	E013	2,427.00	Test America
160	Total				8,218.00	
161	September-16	3021	05602	E013	2,085.13	Professional Services
162	September-16	3021	05602	E013	,	Test America
163	September-16	3021	05602	E013	,	Professional Services
164	Total				17,581.02	
165	October-16	3021	05602	E013		Professional Services
166	Total				94.34	
167	November-16	3021	05602	E013	930.89	Professional Services
168	Total				930.89	
169	Total December 2	015 - Novemb	oer 2016		120,910.96	
170 171	December-16 December-16	3021 3021	05602 05602	E013 E013	, ,	Environmental Testing Professional Services
172	Total				(5,596.14)	
173	January-17	3021	05602	E013	4,249.90	Professional Services

174	Total				4,249.90	
175 176	February-17 February-17	3021 3021	05602 05005	E013 E013	,	Professional Services Professional Services
177	Total				1,728.33	
178 179	March-17 March-17	3021 3021	05602 05602	E013 E013		Professional Services Professional Services
180	Total				9,924.94	
181	April-17	3021	05602	E013	1,440.00	Professional Services
182	Total				1,440.00	
183	May-17	3021	05602	E013	6,848.35	Professional Services
184	Total				6,848.35	
185 186 187 188	June-17 June-17 June-17 June-17	3021 3021 3021 3021	05602 05602 05602 05602	E013 E013 E013 E013	302.83 94.34	Professional Services Professional Services Professional Services Parcel Services
189	Total				3,857.77	
190 191	July-17 July-17	3021 3021	05606 05602	E013 E013		Professional Services Professional Services
192	Total				3,737.88	
193	August-17	3021	05602	E013	118.60	Professional Services
194	Total				118.60	
195	September-17	3021	05602	E013	2,076.77	Professional Services
196	September-17	3021	05602	E013	5,475.66	Professional Services
197	September-17	3021	05602	E013	83.67	Professional Services
198	September-17	3021	05606	E013	1,640.90	Professional Services
199	September-17	3021	05005	E013		Web Services and Support
200	September-17	3021	05605	E013		Professional Services
	Coptoco	002.	00000	20.0	0001	. 1010001011a1 00111000
201	Total				10,622.18	
202	October-17	3021	05602	E013	41.46	Professional Services
203	October-17	3021	05602	E013	6,618.66	Professional Services
204	October-17	3021	05602	E013	45.09	Professional Services
205	October-17	3021	05602	E013	37.86	Professional Services
206	October-17	3021	05602	E013	10.87	Professional Services
207	October-17	3021	05602	E013	300.00	Professional Services
208	October-17	3021	05602	E013	8,309.00	Environmental Testing
209	October-17	3021	05602	E013	35.28	Professional Services
210	Total				15,398.22	
211	November-17	3021	05602	E013	14,326.53	Professional Services
212	November-17	3021	05602	E013	76.82	Professional Services
213	November-17	3021	05602	E013		Environmental Testing
214	November-17	3021	05602	E013	6,731.00	Environmental Testing
215	Total				23,988.35	
216	Total December 20	16 - Noveml	ber 2017		76,318.38	
217	December-17	3021	05602	E013	90.10	Professional Services
218	December-17	3021	05602	E013		Professional Services
219	December-17	3021	05606	E013		Professional Services
220	December-17	3021	05605	E013	,	Professional Services
221	December-17	3021	05605	E013	,	Professional Services
222	Total	3021	55000	20.0	20,295.42	

223	January-18	3021	05602	E013	31.75	Professional Services
224	Total				31.75	
225 226	February-18 February-18	3021 3021	05602 05602	E013 E013		Professional Services Professional Services
227	Total				12.49	
228 229	April-18 April-18	3021 3021	05602 05602	E013 E013		Professional Services Professional Services
230	Total				23.21	
231 232	May-18 May-18	4524 3021	05605 05602	E013 E013		Environmental Testing Professional Services
233	Total				19,253.35	
234	June-18	3021	05602	E013	443.27	Professional Services
235	Total				443.27	
236 237	July-18 July-18	3021 3021	05602 05602	E013 E013	, -	Professional Services
238	July-18	3021	05602	E013		Environmental Testing Environmental Testing
239	July-18	3021	05602	E013	,	Environmental Testing
240	Total				12,627.62	
241	August-18	3021	05005	E013	94.34	Professional Services
242	August-18	3021	05602	E013	290.90	Professional Services
243	August-18	3021	05605	E013	3,633.00	Environmental Testing
244	August-18	3021	05602	E013		Professional Services
245	August-18	3021	05605	E013		Environmental Testing
246	August-18	3021	05605	E013		Environmental Testing
247	August-18	3021	05605	E013		Professional Services
248	Total	0004	05000	5 040	74,903.00	B (: 18 :
249	September-18	3021	05602	E013		Professional Services
250 251	September-18	3021	05605 05602	E013 E013		Project start up and coordination, wipe sampling investigation Professional Services
231	September-18	3021	05602	E013	4,043.00	Professional Services
252	Total				56,975.25	
253	October-18	3021	05602	E013	107.35	Professional Services
254	October-18	3021	05602	E013	6,439.18	Professional Services
255	October-18	3021	05602	E013		Professional Services
256	October-18	3021	05602	E013	695.00	Professional Services
257	Total				172,902.43	
258	November-18	3021	05602	E013		Professional Services
259	November-18	3021	05602	E013	,	Professional Services
260	November-18	3021	05605	E013		Environmental Testing
261	November-18	3021	05605	E013		Environmental Testing
262	November-18	3021	05605	E013	5,217.00	Professional Services
263	Total				35,608.93	
264	Total December 201	7 - Novem	ber 2018		393,076.72	
265	December-18	3021	05602	E013		Remediation
266	December-18	3021	05602	E013		Environmental Testing
267	December-18	3021	05005	E013	1.19	Professional Services
268	Total				5,037.19	
269	January-19	3021	05602	E013	8,596.66	Professional Services
270	Total				8,596.66	

271	February-19	3021	05005	E013	126.63	Professional Services
272	Total				126.63	
273	April-19	3021	05602	E013	499.93	Professional Services
274	Total				499.93	
275	May-19	3021	05602	E013	129.17	Professional Services
276	May-19	3021	05602	E013	1,250.00	Environmental Testing
277	Total				1,379.17	
278	June-19	3021	05602	E013		Professional Services
279	June-19	3021	05602	E013	411.16	Professional Services
280	Total				39,319.70	
281	July-19	3021	05602	E013	490.82	Professional Services
282	Total				490.82	
283	August-19	3021	05005	E013	862.35	Web Services and Support
284	Total				862.35	
285	September-19	3021	05602	E013	126.15	Professional Services
286	Total				126.15	
287	October-19	3021	05602	E013	7.01	Professional Services
288	October-19	3021	05602	E013		Professional Services
289	October-19	3021	05602	E013	1,360.00	Environmental Testing
290	Total				4,806.59	
291	November-19	3021	05602	E013	680.00	Environmental Testing
292	Total				680.00	
293	Total December 20	18 - Novem	ber 2019		61,925.19	
294	Total All Payments				1,037,612.95	
295	Less: Company Fur	nded Amour	nt		25,000.00	
296	Net Deferred Amou	nt			1,012,612.95	



Fostoria I (Crocker St.)

<u>Description:</u> In 2011 Columbia authorized a history consulting firm to research corporate successors to the late nineteenth century and early twentieth century entities known to have been associated with two former MGPs located in Fostoria, Ohio. Columbia has reviewed its corporate history and has determined it is a successor to entities that owned or operated the former MGP on Croker Street. Therefore, in 2011 Columbia authorized a consultant to conduct a Phase I Property Assessment at that MGP property in conformance with Ohio's VAP regulations. In addition, Columbia performed a historic evaluation to confirm site ownership, past operating practices and availability of historic information to aid in site evaluation.

Efforts continued to identify and contact the property owners in order to negotiate access to the Fostoria I (Crocker Street) MGP. The owner agreed to allow access to Columbia for investigation work in November 2018. No costs were incurred between December 2017 and November 2018 for this work.

During the twelve-month period ending in November 2019 a Phase II site investigation was conducted that included soil borings, test pits, monitoring well installation and sampling, and soil vapor sampling. Also in 2019, a Community Relation Plan was developed and instituted. In December 2019 to January 2020, an additional pre-design subsurface investigation will be performed.

<u>Total Project Costs to Date:</u> Total incremental costs incurred by Columbia during the period December 2010 through November 2019, exclusive of the \$25,000 to be funded by Columbia, were \$185,207.94. This amount was deferred previously. This amount is comprised of \$71,910.54 previously deferred and \$113,297.42 (through November 2019) for work performed during the period December 2018 through November 2019. Attachment 9 sets forth a detailed breakdown of these expenses incurred during the period December 2018 through November 2019.



Line No.	Month	CE	ACTIV	TRAN CNTR	Amount	Description
1	January-11	3C23	07901	1031	562.00	Title searches
2	Total				562.00	
3	July-11	3C23	07901	1031	3,939.74	Targeted historical research - Phase I
4	Total				3,939.74	
5	August-11	3C23	07901	1031	7,151.32	Targeted historical research - Phase II
6	Total				7,151.32	
7	September-11	3C23	07901	1031	1,490.00	Targeted historical research - Phase II
8	Total				1,490.00	
9	October-11	3C23	07901	1031	60,000.00	Site assessment
10	Total				60,000.00	
11	Total December 2	010 - Novem	nber 2011		73,143.06	
12	January-12	3C23	07901	1031		Environmental refresh costs
13	January-12	3C23	07901	1031	•	Environmental refresh costs
14	Total	0000	07004	1004	2,450.39	Oct Market
15	February-12	3C23	07901	1031		Cost Modeling
16	Total	0000	07004	1001	2,009.00	E. Samueld of all and
17 18	June-12 June-12	3C23 3C23	07901 07901	1031 1031		Environmental refresh costs Environmental refresh costs
19	Total				739.69	
20	August-12	3C23	07901	1031	173.81	Environmental refresh costs
21	Total				173.81	
22 23 24	November-12 November-12 November-12	3C23 3C23 3C23	07901 07901 07901	1031 1031 1031	1,500.00	Site assessment Professional services Site assessment
25 26	November-12 November-12	3C23 3C23	07901 07901	1031 1031		Professional services Site assessment
27	Total				5,109.57	
28	Total December 2	011 - Novem	nber 2012		10,482.46	
29	June-13	3C23	07901	1031	609.88	Environmental Refresh Cost
30	June-13	3C23	07901	1031	283.58	Environmental Refresh Cost
31	Total				893.46	
32	August-13	3C23	07901	1031	66.74	Environmental Refresh Cost
33	Total				66.74	
34	October-13	3C23	07901	1031		Environmental Refresh Cost
35	Total				92.42	
36	November-13	3C23	07901	1031		Environmental Refresh Cost
37	Total				4.70	
38	Total December 2			4004	1,057.32	Facility and the Control of the Cont
39	December-13	3C23	07901	1031		Environmental Refresh Cost
40	Total	0001	05000	F0.10	108.38	Estamont B. C. C. C.
41	April-14	3021	05602	E012		Environmental Refresh Cost
42	Total	2024	05000	F040	27.18	Facility and the Defect of Control
43	May-14	3021	05602	E012	324.16	Environmental Refresh Cost

44	Total				324.16	
45 46 47 48	June-14 June-14 June-14 June-14	3021 3021 3021 3021	05602 05602 05602 05602	E012 E012 E012 E012	960.00 625.72	Targeted historical research - Phase II Targeted historical research - Phase II Cost Modeling Site assessment
49	Total				4,273.72	
50	Total December 201	13 - Novem	ber 2014		4,733.44	
51	February-15	3021	05602	E012	380.58	Environmental Refresh Cost
52	Total				380.58	
53	April-15	3021	05602	E012	1,312.94	Site assessment
54	Total				1,312.94	
55	June-15	3021	05602	E012	1,302.53	Site assessment
56	Total				1,302.53	
57	July-15	3021	05605	E012	3,508.21	Professional services
58	Total				3,508.21	
59	Total December 201	14 - Novem	ber 2015		6,504.26	
60	December-16	3021	05602	E012	600.00	Professional Services
61	Total				600.00	
62	Total December 201	16 - Novem	ber 2017		600.00	
63	November-18	3021	05602	E012	390.00	Professional Services
64	Total				390.00	
65	Total December 201	17 - Novem	ber 2018		390.00	
66 67	May-19 May-19	3021 3021	05605 05602	E012 E012		Environmental technologies & Comm Environmental technologies & Comm
68	Total				8,085.92	
69	July-19	3021	05605	E012	2,946.76	Environmental technologies & Comm
70	Total				2,946.76	
71 72	August-19 August-19	3021 3021	05605 05602	E012 E012		Environmental technologies Professional Services
73	Total				87,154.30	
74	October-19	3021	05602	E012	2.727.00	Remediation
75	October-19	3021	05602	E012		Environmental technologies
76	October-19	3021	05605	E012		Environmental technologies & Comm
77	October-19	3021	05602	E012	·	Professional Services
78	Total	0004	05005	F040	8,459.10	D. Carland On the
79	November-19	3021	05605	E012		Professional Services
80	Total December 200	10 N	shor 2040		6,651.34	
81	Total All Payments	io - inovem	iber 2019		113,297.42	
82	Total All Payments	dod Ame	nt		210,207.96	
83	Less: Company Fur		iii.		25,000.00	
84	Net Deferred Amou	п			185,207.96	



Athens

<u>Description:</u> The former Athens MGP (The Athens Gas Light Company and The Athens Gas Light and Electric Company) operated from about 1872 until about 1898. Historic Sanborn Fire Insurance Maps indicated the MGP structures included two gas holders, retort and purification buildings, and materials storage. Columbia has reviewed its corporate history and has determined that it is a successor to entities that owned and/or operated the Athens MGP.

During the prior years of 2014 through 2017, Columbia focused efforts to contact the property owner in order to negotiate access to conduct the Ohio VAP Phase I and II Property Assessment. Columbia also met with additional stakeholders from the City of Athens, Ohio University, and Athens County Health Department as community outreach prior to starting the investigation.

In November 2018 access was obtained from the City of Athens, Ohio University, and MGP property owner and the investigation began onsite and adjacent properties.

During the twelve-month period ending in November 2019, additional investigation activities were completed including soil sampling, a TarGOST® investigation to identify and delineate DNAPL impacts at the Site, a Geoprobe Direct Image Low-Level MIP ("LL MIP") investigation to identify and delineate Volatile Organic Compounds ("VOCs"), additional groundwater wells were installed and sampled, several groundwater sampling events were performed and several soil vapor/indoor air sampling events were completed. Additional investigation activities will be complete in 2020.

<u>Total Project Costs to Date:</u> Total incremental costs incurred by Columbia during the period December 2013 through November 2019, exclusive of the \$25,000 to be funded by Columbia, were \$581,517.56. This amount is comprised of \$205,337.35 previously deferred and \$376,180.21 (through November 2019) for work performed during the period December 2018 through November 2019. Attachment 11 sets forth a detailed description of these expenses during the period December 2018 through November 2019.



Line No.	Month	CE	ACTIV	TRAN CNTR	Amount	Description
1 2	January-12 January-12	3C23 3C23	07601 07601	1520 1520		Environmental Refresh Cost Environmental Refresh Cost
3	Total				2,450.39	
4 5	June-12 June-12	3C23 3C23	07601 07601	1520 1520		Environmental Refresh Cost Environmental Refresh Cost
6	Total				739.69	
7	August-12	3C23	07601	1520	14,400.00	Professional Services
8	Total				14,400.00	
9	September-12	0072	07601	1520	173.81	Environmental Refresh Cost
10	Total				173.81	
11	October-12	3C23	07601	1521	120.74	Environmental Refresh Cost
12	Total				120.74	
13 14	November-12 November-12	3C23 3C23	07601 07601	1521 1521		Site Assessment NFA Letter / Reporting
15	November-12	3C23	07601	1521	1,499.96	Professional services
16 17	November-12 November-12	3C23 3C23	07601 07601	1521 1521		Professional services Site Assessment
18	Total				5,109.54	
19	Total December 2	2011 - Novem	ber 2012		22,994.17	
20	May-13	3C23	07601	1520	17.33	Environmental Refresh Cost
21	Total				17.33	
22 23	June-13 June-13	3C23 3C23	07601 07601	1521 1521		Environmental Refresh Cost Environmental Refresh Cost
24	Total				588.54	
25 26	October-13 October-13	3C23 3C23	07601 07601	1521 1521		Professional Services Phase II Property Assessment
27	Total				8,300.00	
28	Total December 2	2012 - Novem	ber 2013		8,905.87	
29	March-14	3C23	07601	1521	6.59	Environmental Refresh Cost
30	Total				6.59	
31	April-14	3021	05602	E004	13.59	Environmental Refresh Cost
32	Total				13.59	
33	May-14	3021	05602	E004	162.13	Environmental Refresh Cost
34	Total				162.13	
35	June-14	3021	05602	E004	625.72	Environmental Refresh Cost
36	Total				625.72	
37 38	October-14 October-14	3021 3021	05602 05602	E004 E004		Professional Services Professional Services
39	Total				3,287.90	
40	November-14	3021	05602	E004	2,292.20	Professional Services
41	Total				2,292.20	
42	Total December 2	2013 - Novem	ber 2014		6,388.13	
43	December-14	3021	05602	E004	468.35	Professional Services
44	Total				468.35	
45	January-15	3021	05602	E004	2,933.53	Professional Services

46	Total				2,933.53	
47	February-15	3021	05602	E004	380.58	Environmental Refresh Cost
48	Total				380.58	
49 50	March-15 March-15	3021 3021	05602 05602	E004 E004		Professional Services Environmental Refresh Cost
51	Total				929.78	
52	May-15	3021	05605	E004	560.00	Professional Services
53	Total				560.00	
54	September-15	3021	05602	E004	346.67	Environmental Refresh Cost
55	Total				346.67	
56	October-15	3021	05602	E004	1,855.29	Environmental Refresh Cost
57	Total				1,855.29	
58 59	November-15 November-15	3021 3021	05602 05602	E004 E004		Data Hosting Professional Services
60	Total				2,349.69	
61	Total December 2	:014 - Novem	nber 2015		9,823.89	
63	December-15	3021	05602	E004	1,780.69	Professional services
64	Total				1,780.69	
65 66	January-16 January-16	3021 3021	05602 05602	E004 E004		Professional services Professional services
67	Total				364.46	
68	March-16	3021	05602	E004	1,966.90	Professional services
69	Total				1,966.90	
70	April-16	3021	05602	E004	29.84	Professional services
71	Total				29.84	
72	October-16	3021	05602	E004	94.34	Professional services
73	Total				94.34	
74	Total December 2	015 - Noven	nber 2016		4,236.23	
75 76	December-16 December-16	3021 3021	05602 05602	E004 E004		Professional Services Professional Services
77	Total				7,924.53	
	February-17	3021	05005	E004	18.11	Professional Services
	Total				18.11	
78	May-17	3021	29001	E004	19.75	Professional Services
79	Total				19.75	
80 81	June-17 June-17	3021 3021	05602 05602	E004 E004		Professional Services Professional Services
82	June-17	3021	05602	E004		Professional Services
83	Total				972.31	
84	August-17	3021	05602	E004	118.60	Professional Services
85	Total				118.60	
86 87	September-17 September-17	3021 3021	05005 05602	E004 E004		Web Services and Support Professional Services
88	Total				894.24	
89	October-17	3021	29001	E004		Professional Services
90 91	October-17 October-17	3021 3021	29001 29001	E004 E004		Professional Services Professional Services
92 93	October-17 October-17	3021 3021	05602 29001	E004 E004		Professional Services Professional Services
93	OCIODEI-11	JUZ I	2300 I	L004	41.40	i Totossional Oct VICES

94	Total				170.56	
95	November-17	3021	29001	E004	76.82	Professional Services
96	Total				76.82	
97	Total December 2016 - November 2017 10,194.9				10,194.92	
98 99	December-17 December-17	3021 3021	29001 05602	E004 E004		Professional Services Professional Services
100	Total				122.59	
101	January-18	3021	29001	E004	31.75	Professional Services
102	Total				31.75	
103 104	February-18 February-18	3021 3021	29001 05602	E004 E004		Professional Services Professional Services
105	Total				12.49	
106 107	April-18 April-18	3021 3021	29001 05602	E004 E004		Professional Services Professional Services
108	Total				23.21	
109	May-18	3021	05602	E004	53.35	Professional Services
110	Total				53.35	
111 112	June-18 June-18	3021 3021	05602 05602	E004 E004	-,	Professional Services Professional Services
113	June-18	3021	05602	E004	2,500.00	Environmental Testing
114	Total				8,999.84	
115	July-18	3021	05602	E004		Professional Services
116	Total				240.50	
117 118	August-18 August-18	3021 3021	05602 05005	E004 E004		Professional Services Professional Services
119	August-18	3021	05602	E004		Environmental Testing
120	August-18	3021	05602	E004		Environmental Testing
121	August-18	3021	05602	E004	2,060.00	Environmental Testing
122	August-18	3021	05602	E004	2,029.00	Environmental Testing
123	August-18	3021	05602	E004	2,322.00	Environmental Testing
124	August-18	3021	05602	E004	32,725.02	Professional Services
125	August-18	3021	05602	E004	1,024.00	Environmental Testing
126	Total				42,225.26	
127	September-18	3021	05005	E004	943.02	Professional Services
128	September-18	3021	05602	E004		Project start up and coordination, wipe sampling investigation
129	September-18	3021	05602	E004		Professional Services
130	Total				43,693.39	
131	October-18	3021	05602	E004	5,336.00	Environmental Testing
132 133	October-18 October-18	3021 3021	05602 05602	E004 E004		Environmental Testing Professional Services
134	Total				10,799.35	
135	November-18	3021	05602	E004	8 665 37	Professional Services
136	November-18	3021	05602	E004	,	Professional Services
137	November-18	3021	05602	E004		Professional Services
138	Total	3021	03002	2004	61,592.41	1 Totossional oct vices
139	Total December 2017 - November 2018 167,794.14					
140	December-18	3021	05005	E004		Professional Services
141	December-18	3021	05602	E004	9,458.47	Professional Services
142	Total				9,459.66	
143	January-19	3021	05602	E004		Envrionmental Testing
144	Total				11,093.00	
145 146	February-19 February-19	3021 3021	05005 05602	E004 E004		Professional Services Environmental Testing

147	Total				1,924.62	
148	March-19	3021	05602	E004	3,340.00	Envrionmental Testing
149	Total				3,340.00	
150 151	April-19 April-19	3021 3021	05005 05602	E004 E004		Professional Services Envrionmental Testing
152	Total	502.	00002	200.	1,189.13	Zg
153	May-19	3021	05602	E004		Environ Tech & Comm
154	May-19	3021	05602	E004	730.75	Professional Services
155	May-19	3021	05602	E004	477.00	Environ Tech & Comm
156	May-19	3021	05602	E004	129.17	Professional Services
157	May-19	3021	05602	E004	1,250.00	Environmental Testing
158	Total				3,399.23	
159	June-19	3021	05602	E004	136,864.89	Professional Services
160	June-19	3021	05602	E004	479.35	Professional Services
161	June-19	3021	05602	E004		Professional Services
162	Total				138,225.42	
163	July-19	3021	05005	E004	3 077 00	Environ Tech & Comm
164	July-19	3021	05602	E004	,	Professional Services
165	Total				3,567.82	
166	August-19	3021	05005	E004	862.35	Web Services and Support
167	August-19	3021	05602	E004		Professional Services
168	August-19	3021	05602	E004	,	Environ Tech & Comm
169	August-19	3021	05602	E004		Envrionmental Testing
	g				,	
170	Total				22,417.27	
171	September-19	3021	05602	E004	126.15	Professional Services
172	September-19	3021	05602	E004	2,009.00	Envrionmental Testing
173	Total				2,135.15	- -
174	October-19	3021	05005	E004		Environmental Testing
175	October-19	3021	05602	E004	,	Professional Services
176	October-19	3021	05602	E004		Professional Services
177	October-19	3021	05602	E004	600.00	Environmental Testing
178	Total				148,341.31	
179 180	November-19 November-19	3021 3021	05602 05602	E004 E004		Professional Services Environmental Testing
181	Total				31,087.60	
182	Total December 20	18 - Noven	nber 2019		376,180.21	
183	Total All Payments				606,517.56	
184	Less: Company Fu	nded Amou	ınt		25,000.00	
185	Net Deferred Amou	ınt			581,517.56	



Portsmouth

<u>Description:</u> The former Portsmouth MGP operated in the vicinity of West Second, Madison and Jefferson Streets in Portsmouth between 1884 and 1905. Historical Sanborn Fire Insurance Maps indicated that MGP structures included three gas holders, retort and purifications buildings and materials storage. Columbia has reviewed its corporate history and has determined it is a successor to entities that owned and operated the MGP.

A Phase I environmental site investigation and phase II site investigation were initiated in 2014 and 2015. Supplemental phase II site investigations were completed in 2015 and 2016. Remediation of the "northern parcel" soil impacts was completed in 2018 and a No Further Action letter was issued by the VAP CP for the site.

During the twelve-month period ending November 2019, efforts were successful in negotiating access with the property owner to the "southern parcel" of the MGP. As of November 2019, a pre-design investigation is underway and is expected to be complete by early December. It is anticipated that in 2020 a remedial design will be created and put out to bid, with the remediation of soil impacts being implemented in 2020.

<u>Total Project Costs to Date:</u> Total incremental costs incurred by Columbia during the period December 2013 through November 2019, exclusive of the \$25,000 to be funded by Columbia, were \$1,491,316.38. This amount is comprised of \$1,422,383.73 previously deferred and \$68,932.65 (through November 2019) for work performed during the period December 2018 through November 2019. Attachment 13 sets forth a detailed description of these expenses during the period December 2018 through November 2019.



Line No.	Month	CE	ACTIV	TRAN CNTR	Amount	Description
1	September-09	3C23	07905	1541	1,450.00	Environmental Refresh Cost
2	Total				1,450.00	
3	Total December 2	008 - Novem	nber 2009		1,450.00	
4	November-11	3C23	07905	1541	3,000.00	Environmental Refresh Cost
5	Total				3,000.00	
6	Total December 2	010 - Novem	nber 2011		3,000.00	
7	March-12	3C23	07905	1541	46.41	Professional Services
8	Total				46.41	
8	June-12	3C23	07905	1541	3,860.15	Targeted Historical Research
10	Total				3,860.15	
11 12	August-12 August-12	3C23 3C23	07905 07905	1541 1541		Site Visit and Data Review Targeted Historical Research
13	Total				9,153.53	
14	September-12	3C23	07905	1541	1,242.27	Site Visit and Data Review
15	Total				1,242.27	
16 17	October-12 October-12	3C23 3C23	07905 07905	1541 1541		Targeted Historical Research Property Assessment
18	Total				2,615.75	
19	Total December 2	011 - Novem	nber 2012		16,918.11	
20	January-13	3C23	07905	1541	944.25	Targeted Historical Research
21	Total				944.25	
22	May-13	3C23	07905	1541	17.35	Environmental Refresh Cost
23	Total				17.35	
24 25	June-13 June-13	3C23 3C23	07905 07905	1541 1541		Environmental Refresh Cost Environmental Refresh Cost
26	Total				588.52	
27	November-13	3C23	07905	1541	2.35	Environmental Refresh Cost
28	Total				2.35	
29	Total December 2	012 - Novem	nber 2013		1,552.47	
30	December-13	3C23	07905	1541	54.19	Environmental Refresh Cost
31	Total				54.19	
32	March-14	3C23	07905	1541	3,492.29	Professional Services
33	Total				3,492.29	
34 35	April-14 April-14	3021 3021	05602 05602	E017 E017		Site Visit and Data Review Environmental Refresh Cost
36	Total				4,475.10	
37	May-14	3021	05602	E017	162.13	Environmental Refresh Cost
38	Total				162.13	
39 40	June-14 June-14	3021 3021	05602 05602	E017 E017		Site Visit and Data Review Professional Services
41	June-14	3021	05602	E017	4,759.51	Community Relations Support
42	June-14	3021	05602	E017		Environmental Refresh Cost
43	Total				14,232.10	
44	August-14	3021	05602	E017	2,373.07	Community Relations Support
45	Total				2,373.07	

46	September-14	3021	05602	E017	801.90	Community Relations Support
47	Total	002.	00002	2011	801.90	Community Holdson's Capport
48	October-14	3021	05602	E017	2,588.45	Community Relations Support
49	Total				2,588.45	
50	November-14	3021	05602	E017	3,600.00	Site Access
51	Total				3,600.00	
52	Total December 20	013 - Noven	nher 2014		31,779.23	
53	December-14	3021	05602	E017		Project Management
54 55	December-14 December-14	3021 3021	05602 05602	E017	1,598.06	Site Visit and Data Review
56	December-14	3021	05602	E017 E017		Community Relations Support Site Investigation
57	December-14	3021	05602	E017	1,647.18	Community Relations Support
58	Total				40,913.22	
59 60	January-15 January-15	3021 3021	05602 05602	E017 E017		Site Investigation Professional Services
		0021	00002	2011		1 1010001011a1 00111000
61	Total				144,650.35	
62 63	February-15 February-15	3021 3021	05602 05602	E017 E017		Environmental Refresh Cost Professional Services
64	Total				759.07	
65 66	March-15 March-15	3021 3021	05602 05602	E017 E017		Site Investigation Project Management
67	March-15	3021	05602	E017		Professional Services
68	March-15	3021	05602	E017	270.00	Professional Services
69	Total				8,163.90	
70 71	April-15 April-15	3021 3021	05602 05602	E017 E017		Project Management Project Management
72	Total				3,715.74	,
73	May-15	3021	05602	E017	26 870 32	Environmental Testing
74	May-15	3021	05602	E017	434.05	Project Management
75 76	May-15 May-15	3021 3021	05602 05602	E017 E017		Project Management Site Investigation
77	May-15	3021	05602	E017	281.06	Environmental Refresh Cost
78	Total				49,260.59	
79	June-15	3021	05602	E017		Environmental Testing
80 81	June-15 June-15	3021 3021	05602 05602	E017 E017		Professional Services Site Investigation
82	Total				41,021.59	• • • • • • • • • • • • • • • • • • •
		2024	05602	E047		Cita Investigation
83 84	July-15 July-15	3021 3021	05602 05602	E017 E017	446.34	Site Investigation Project Management
85	July-15	3021	05602	E017	1,226.78	Site Investigation
86	Total				8,886.61	
87 88	August-15 August-15	3021 3021	05602 05602	E017 E017		Project Management Project Management
89	Total				11,678.74	
90	September-15	3021	05602	E017	346.66	Environmental Refresh Cost
91	Total				346.66	
92	October-15	3021	05602	E017		Project Management
93 94	October-15 October-15	3021 3021	05602 05602	E017 E017		Site Investigation and Data Review Data Review
95	October-15	3021	05602	E017		Environmental Refresh Cost
96	Total				7,196.05	
97 98	November-15 November-15	3021 3021	05602 05602	E017 E017		Data Hosting Data Review
99	November-15	3021	05602	E017	670.21	Soil Boring & Well Installation
100 101	November-15 November-15	3021 3021	05602 05602	E017 E017		Project Management Off-Site Access Support
					200.10	- ·· · · · · · · · · · · · · · · · · ·

102	Total				8,752.74	
103	Total December 2	O44 Novem	-har 2015			
					325,345.26	
104 105	December-15 December-15	3021 3021	05605 05602	E017 E017		Professional services Building Materials
106	December-15	3021	05602	E017	780.00	Professional services
107	Total				6,850.69	
108	January-16	3021	05602	E017		Professional services
109	January-16	3021	05602	E017	93.30	Professional services
110	Total				8,698.35	
111	February-16	3021	05602	E017		Professional services
112 113	February-16 February-16	3021 3021	05602 05602	E017 E017		Environmental Testing Professional services
114	Total				30,320.81	
115	April-16	3021	05602	E017	576 14	Professional services
116	April-16	3021	05602	E017		Professional services
117	April-16	3021	05602	E017		Professional services
118	April-16	3021	05602	E017	29.84	Professional services
119	Total				23,785.17	
120	May-16	3021	05602	E017	3,009.73	Professional services
121	Total				3,009.73	
122	June-16	3021	05602	E017	768.19	Professional services
123	Total				768.19	
124	July-16	3021	05602	E017	1,461.00	Environmental Testing
125	Total				1,461.00	
126	September-16	3021	05602	E017	3,434.77	Professional services
127	Total				3,434.77	
128 129	October-16 October-16	3021 3021	05602 05602	E017 E017		Professional services Professional services
130	Total	3021	03002	2017	1,271.27	Tolessional services
131	November-16	3021	05602	E017		Land Survey
132	Total				2,831.00	
133	Total December 2	015 - Nover	nber 2016		82,430.98	
134	December-16	3021	05602	E017	521.68	Professional Services
135	December-16	3021	05602	E017		Environmental Testing
136	Total				2,657.68	
137 138	January-17 January-17	3021 3021	05602 05602	E017 E017		Professional Services Professional Services
139	Total	3021	03002	LOTT	14,856.80	Professional Services
140 141	February-17 February-17	3021 3021	05602 05602	E017 E017	1,377.46 314.16	
142	February-17	3021	05005	E017		Professional Services
143	Total				1,709.74	
144	June-17	3021	05602	E017	787.12	Professional Services
145	June-17	3021	05602	E017		Professional Services
146	June-17	3021	05602	E017		Professional Services
147	Total				1,184.29	
148	July-17	3021	05602	E017		Professional Services
149	Total				1,536.40	
150	August-17	3021	05602	E017		Professional Services
151 152	August-17 August-17	3021 3021	05602 05602	E017 E017		Professional Services Professional Services
153	Total				644.36	
					3130	

Columbia Gas of Ohio, Inc. Summary of Portsmouth Environmental Expenses January 2008 - November 2019

154	September-17	3021	05005	E017		Web Services and Support
155 156	September-17 Total	3021	05602	E017	83.67	Professional Services
150	Total				034.24	
157	October-17	3021	05602	E017	10.87	Professional Services
158	October-17	3021	05602	E017	35.28	Professional Services
159	October-17	3021	05602	E017	45.09	Professional Services
160	October-17	3002	05605	E017	30,000.00	Building Materials
161	October-17	3021	05602	E017	37.86	Professional Services
162	October-17	3021	05602	E017	1,941.49	Professional Services
163	October-17	3021	05602	E017		Professional Services
164	Total				32,112.05	
165	November-17	3021	05602	E017	76.82	Professional Services
166	Total				76.82	
167	Total December 20	016 - Noven	nber 2017		55,672.38	
100	December 17	2024	05600	E047	600.00	Drofessional Comisses
168	December-17	3021	05602	E017		Professional Services
169 170	December-17 December-17	3021	05602	E017		Professional Services Professional Services
		3021	05602	E017		
171	December-17	3021	05602	E017	90.10	Professional Services
172	Total				1,360.31	
173	January-18	3021	05602	E017	31.75	Professional Services
173	January-16	3021	03002	E017	31.75	Fidessional Services
174	Total				31.75	
175	February-18	3021	05602	E017	2.52	Professional Services
176	February-18	3021	05603	E017		Professional Services
177	February-18	3021	05602	E017		Professional Services
	r obradily 10	002.	00002	20	0.0.	Troiscolonal Corridos
178	Total				17,092.41	
179	March-18	3021	05602	E017	70 37	Professional Services
180	March-18	3021	05603	E017		Professional Services
181	March-18	3021	05602	E017		Professional Services
101	IVIAICII- 10	3021	03002	E017	9,000.00	Fluiessional Services
182	Total				13,972.06	
183	April-18	3021	05602	E017	1.34	Professional Services
184	April-18	3021	05603	E017	13,800.68	Professional Services
185	April-18	3021	05602	E017	21.87	Professional Services
186	Total				13,823.89	
100	rotai				10,020.00	
187	May-18	3021	05602	E017	53.38	Professional Services
188	May-18	3021	05603	E017	654,568.77	Professional Services
189	Total				654,622.15	
190	June-18	3021	05603	E017		Professional Services
191	June-18	3021	05603	E017		Professional Services
192	June-18	3021	05602	E017	443.27	Professional Services
193	Total				48,481.65	
194	July-18	3021	05602	E017	240.50	Professional Services
134	July-10	3021	03002	LUIT	240.30	r folessional Services
195	Total				240.50	
100	A 10	0001	05000	E047	205 12	Professional Continue
196	August-18	3021	05602	E017		Professional Services
197	August-18	3021	05005	E017		Professional Services
198	August-18	3021	05602	E017		Professional Services
199	August-18	3021	05603	E017		Professional Services
200	August-18	3021	05602	E017		Environmental Testing
201	August-18	3021	05603	E017		Professional Services
202	August-18	3021	05603	E017	10,040.53	Professional Services
202	Total				117 001 61	
203	Total				117,981.61	
204	September-18	3021	05603	E017	12,473.40	Professional Services
205	September-18	3002	05605	E017		Building Materials
206	September-18	3021	05005	E017		Project start up and coordination, wipe sampling investigation
207	•					
207	Total				43,416.42	
208	October-18	3021	05602	E017	107.35	Professional Services
209	October-18	3021	05603	E017	706.00	Environmental Testing
210	October-18	3021	05603	E017		Professional Services
211	October-18	3021	05603	E017		Environmental Testing
212	October-18	3021	05603	E017		Environmental Testing
						-
213	Total				9,414.70	

214	November-18	3021	05603	E017	6.776.43	Professional Services
215	November-18	3021	05603	E017		Professional Services
216	November-18	3021	05603	E017		Professional Services
217	November-18	3021	05602	E017		Professional Services
217	November-10	3021	03002	LOTI	14.43	Fiolessional Services
218	Total				8,797.85	
219	Total December 20	17 - Noven	nber 2018		929,235.30	
220	December-18	3021	05603	E017	1.19	Professional Services
221	December-18	3021	05603	E017	183.91	Professional Services
222	Total				185.10	
	Total				100.10	
223	January-19	3021	05603	E017	280 00	Professional Services
220	dandary 10	0021	00000	LOTT	200.00	Troicedional Corvides
224	Total				289.09	
224	Total				209.09	
225	February-19	3021	05005	E017	7.01	Professional Services
			05005			
226	February-19	3021	05602	E017		Professional Services
227	February-19	3021	05603	E017	15,161.69	Professional Services
228	Total				15,343.90	
229	April-19	3021	05602	E017	497.28	Professional Services
230	Total				497.28	
231	May-19	3021	05605	E017	3,733.67	Environ Tech & Comm
232	May-19	3021	05602	E017	129.17	Professional Services
233	Total				3,862.84	
234	June-19	3021	05602	E017	411.16	Professional Services
235	Total				411.16	
236	July-19	3021	05605	E017	678 75	Environ Tech & Comm
237	July-19	3021	05602	E017		Professional Services
207	ouly 10	0021	00002	LOTT	400.02	Troicedional Corvides
238	Total				1,169.57	
200	Total				1,105.57	
239	August-19	3021	05005	E017	862.35	Web Services and Support
	•					
240	August-19	3021	05605	E017	675.00	Professional Services
044	+				4 507 05	
241	Total				1,537.35	
0.40	0	0004	05000	E047	0.007.05	F : T 0.0
242	September-19	3021	05603	E017		Environ Tech & Comm
243	September-19	4524	05603	E017		Dari Crème
244	September-19	3021	05602	E017	126.15	Professional Services
245	Total				33,514.10	
246	October-19	3021	05603	E017		Environ Tech & Comm
247	October-19	3021	05603	E017	562.50	Environ Tech & Comm
248	October-19	3021	05603	E017	7.01	Professional Services
249	October-19	3021	05602	E017	6,017.25	Professional Services
250	Total				6,643.01	
251	November-19	3021	05602	E017	5.479.25	Professional Services
					-,	
252	Total				5,479.25	
	. 0.0.				0,470.20	
253	Total December 20	118 - Noven	nhar 2019		68,932.65	
200	. otal Docember 20	1101611			50,552.05	
220	Total All Payments				1,516,316.38	
220	i otal Ali Fayinellis				1,510,510.30	
221	Less: Company Fu	nded Amo	ınt		25,000.00	
۱ ۲۲	Loss. Company Fu	naca Amul			23,000.00	
222	Net Deferred Amou	ınt			1,491,316.38	
	ot Dolotted Attlot				1,401,010.00	



Lorain

<u>Description:</u> In 2013 and 2014, Columbia authorized a history consultant firm to research corporate successors to the late nineteenth century and early twentieth century entities known to have been associated with the former MGP Site located in Lorain, Ohio. In addition, Columbia asked that this review include a confirmation of site ownership, past operating practices, and available historic information to aid in future site evaluation. Columbia has reviewed its corporate history and has determined that it is a successor to entities that owned and/or operated the Lorain MGP.

During the twelve-month period ending in November 2014, limited activities were completed to finish the historic evaluation and update the contingent environmental liability.

No activities were performed during the twelve–month periods ending in November 2015, 2016, 2017, and 2018.

During the twelve-month period ending in November 2019, Columbia contracted with a consultant to begin the process of conducting a Phase I and II project assessment in conformance with Ohio's VAP. A formal Communication Work Plan was developed and efforts were made to identify and contact the property owners in order to negotiate access to the Lorain MGP.

In the future, Columbia will continue to pursue access to conduct investigations consistent with Ohio VAP and conduct community outreach and negotiate access as required.

<u>Total Project Costs to Date:</u> Total incremental costs incurred by Columbia during the period December 2013 through November 2019, exclusive of the \$25,000 to be funded by Columbia, were \$1,473.00. This amount is comprised of \$0 previously deferred and \$1,473.00 (through November 2019) for work performed during the period December 2018 through November 2019. Attachment 15 sets forth a detailed description of these expenses during the period December 2018 through November 2019.



Columbia Gas of Ohio, Inc. Summary of Lorain Environmental Expenses January 2008 - November 2019

Line No.	Month	CE	ACTIV	TRAN CNTR	Amount	Description
1 2	January-12 January-12	3C23 3C23	07001 07001	1222 1222		Environmental Refresh Cost Environmental Refresh Cost
3	Total				2,450.39	
4	August-12	3C23	07001	1222	20,475.00	Targeted historical research
5	Total				20,475.00	
6 7 8	Nov-12 Nov-12 Nov-12	3C23 3C23 3C23	07001 07001 07001	1222 1222 1222	250.00	Professional Services Environmental Refresh Cost Professional Services
9	Total				750.04	
10	Total December 20)11 - Novem	ber 2012		23,675.43	
11	May-13	3C23	07001	1222	17.33	Environmental Refresh Cost
12	Total				17.33	
13 14	June-13 June-13	3C23 3C23	07001 07001	1222 1222		Environmental Refresh Cost Environmental Refresh Cost
15	Total				588.52	
16	Total December 20)12 - Novem	ber 2013		605.85	
17	Apr-14	3021	05602	E014	13.59	Environmental Refresh Cost
18	Total				13.59	
19	May-14	3021	05602	E014	162.13	Environmental Refresh Cost
20	Total				162.13	
21	Jun-14	3021	05602	E014	2,016.00	Targeted historical research - Phase II
22	Total				2,016.00	
23	Total December 20)13 - Novem	ber 2014		2,191.72	
26	Total All Payments	i			26,473.00	
27	Less: Company Fu	ınded Amou	nt		25,000.00	
28	Net Deferred Amou	unt			1,473.00	



Elyria

<u>Description:</u> The former Elyria MGP operated from 1878 to 1902 on Maple Street (renamed Locust Street) in Elyria, Ohio, on property that was subsequently used by others for solvent recovery operations and which is now designated as a Superfund site. Companies that contributed used solvents in those operations and are now working to remediate the site under the direction of U.S. EPA ("USEPA") and Ohio EPA. Columbia has reviewed its corporate history and has determined it is a successor to an entity that owned and operated the MGP.

The Elyria MGP occupied a property with a long history of commercial and industrial uses which started with the MGP (for over 20 years) and ended with solvent recovery operations (also for over 20 years), but also included the other industrial uses summarized below for relatively brief periods:

- I.T.S Rubber Company for shoe manufacturing (rubber heels of shoes);
- Standard Oil facility;
- Sinclair refining facility;
- Coal Yard;
- Concrete Facility;
- Heat and Stove Facility;
- Machine shop;
- Foundry; and
- Ice company.

The waste solvent reclamation activities at the site were operated by Obitts Chemical Company (1960 to 1974) and then Chemical Recovery Systems ("CRS") (1974 to 1982). These facilities processed petroleum solvents, chlorinated solvents, and related petroleum wastes and marketed them for reuse. USEPA filed a lawsuit against CRS in 1981, requiring the owners to abate environmental issues that had been identified at the site. CRS completed a limited soils removal effort under USEPA Order and then filed for bankruptcy in 1982.

USEPA subsequently ordered CRS to conduct additional environmental remediation in 1983 that included additional soil excavation and erection of a site security fence. In the 1980's little happened at the fence site. Ohio EPA, USEPA and

other agencies conducted assessments of site conditions during the 1990s and ultimately added the site to the Superfund list and negotiated an Administrative Order with a number of potentially responsible parties ("PRPs" or "Settling Parties") that had contracted historically with the former CRS to dispose of or recycle spent solvents in 2002. Since 2002, these Settling Parties have conducted remedial investigation and reviewed remedial options for the site in a Comprehensive Environmental Response, Compensation, and Liability Act ("CERCLA")-type program with USEPA and Ohio EPA oversight.¹

Studies completed by the Settling Parties identified impacts that resembled those from former MGP operations mixed with their solvent reclamation releases. A historic evaluation was conducted in which they identified Columbia as a successor to the MGP operator. They contacted Columbia and asked that Columbia become a participating member of the Settling Parties cleaning up the site.

The contamination identified at the site has impacted ground water in fractured bedrock beneath the site, and thus remediation to traditional USEPA clean up standards was not considered to be possible within a 30 year time frame. The Settling Parties proposed a technical impracticability ("TI") waiver for site cleanup, which would allow contaminants under the site to remain without removal (at a substantially lower cost). USEPA has requested further investigation before it will decide whether to grant the requested TI waiver. That investigation work is expected to continue through 2020 and perhaps beyond.

In October of 2018, the USEPA issued Columbia a General Notice Letter for the CRS Site indicating that it may be responsible under CERCLA, USEPA encouraged Columbia to communicate/work with the PRPs conducting work at the site. As a result, in the twelve-months ending 30 November 2019, Columbia incurred costs to evaluate work being conducted by the Settling Parties and proposed by USEPA to complete site characterization and to support the approval of a TI approach for the site. In addition, Columbia has secured technical experts to better understand the nature of the MGP site's contribution to the site contamination in order to support the negotiation of prudent participation at the site and potentially with the PRPs

<u>Total Project Costs to Date:</u> Total incremental costs incurred by Columbia during the period December 2008 through November 2019, exclusive of the \$25,000 to be funded by Columbia, were \$62,459.64. This amount is comprised of \$0 previously

¹ CERCLA is commonly known as the federal Superfund Law for clean up at the site.

deferred and \$62,459.64 (through November 2019) for work performed during the period December 2018 through November 2019. Attachment 17 sets forth a detailed description.



Columbia Gas of Ohio, Inc. Summary of Elyria Environmental Expenses .lanuary 2008 - November 2019

Line No.	Month	CE	ACTIV	TRAN CNTR	Amount	Description
1 2	January-12 January-12		05602 05602	E010 E010	1,403.62 1,046.77	Professional Services Professional Services
3	Total				2,450.39	
4 5	July-12 July-12		05602 05602	E010 E010	161.75 577.94	Professional Services Cost Modeling
6	Total				739.69	
7	September-12	3021	05602	E010	173.81	Cost Modeling
8	Total				173.81	
9 10 11 12 13	November-12 November-12 November-12 November-12 November-12	3021 3021 3021	05602 05602 05602 05602 05602	E010 E010 E010 E010 E010		Professional Services
14	Total				5,109.58	
15	Total December	2011 - Novembe	er 2012		8,473.47	
16	December-12	3021	05602	E010	1,752.97	Professional Services
17	Total				1,752.97	
18	January-13	3021	05602	E010	1,557.16	Professional Services
19	Total				1,557.16	
20	February-13	3021	05602	E010	2,641.75	Professional Services
21	Total				2,641.75	
22	May-13	3021	05602	E010	17.33	Cost Modeling
23	Total				17.33	
24	June-13	3021	05602	E010	283.58	Cost Modeling
25	Total				283.58	
26	July-13	3021	05602	E010	975.31	Professional Services
27	Total				975.31	
28	August-13	3021	05602	E010	66.73	Cost Modeling

Columbia Gas of Ohio, Inc. Summary of Elyria Environmental Expenses .lanuary 2008 - November 2019

29	Total			66.73	
30	September-13	3021 05602	E010	1,950.00	Professional Services
31	Total			1,950.00	
32	October-13	3021 05602	E010	92.41	Cost Modeling
33	Total			92.41	
34 35	November-13 November-13	3021 05602 3021 05602	E010 E010	2.35 304.95	Cost Modeling Professional Services
36	Total			307.30	
37	Total December 2	2012 - November 2013		9,644.54	
38	December-13	3021 05602	E010	54.00	Professional Services
39	Total			54.00	
40	April-14	3021 05602	E010	461.51	Professional Services
41	Total			461.51	
42	May-14	3021 05602	E010	162.13	Professional Services
43	Total			162.13	
44	Total December 2	2013 - November 2014		677.64	
44	April-19	3021 05602	E010	4,473.75	Professional Services
45	Total			4,473.75	
46 47	May-19	3021 05602	E010		Site Evaluation
47	May-19 Total	3021 05602	E010		Professional Services
48				23,136.39	
49 50	June-19 June-19	3021 05602 3021 05602	E010 E010		Site Evaluation Professional Services
51	Total			10,106.15	
52	July-19	3021 05602	E010	13,570.00	Site Evaluation
53	July-19	3021 05602	E010	1,546.25	Professional Services
54	Total			15,116.25	
55	August-19	3021 05602	E010	10,756.45	Site Evaluation
56	Total			10,756.45	

Columbia Gas of Ohio, Inc. Summary of Elyria Environmental Expenses

Attachment 17 3 of 3 January 2008 - November 2019 3021 05602 E010 5,075.00 Professional Services

58	Total	5,075.00
59	Total December 2018 - November 2019	68,663.99
60	Total All Payments	87,459.64
61	Less: Company Funded Amount	25,000.00
62	Net Deferred Amount	62,459.64

57

October-19



Columbus I

<u>Description:</u> The former Columbus I manufactured gas plant operated from 1846 to 1904 on property bounded by West Spring, North Front, West Long and Marconi Streets in downtown Columbus. The western 50% of the parcel was formerly used for parking, however this property was recently purchased and the parking garage closed and demolished. Redevelopment of this parcel is planned, but the schedule is unknown. The northeast quarter of the property is occupied by the Bureau of Workers Compensation and the southeast quarter is the Michael B. Coleman Governmental Center.

In 2012 and 2014, Columbia authorized a history consultant firm to research corporate successors to the late nineteenth century and early twentieth century entities known to have been associated with the former MGP Site located in Columbus, Ohio. In addition, Columbia asked that this review include a confirmation of site ownership, past operating practices, and available historic information to aid in future site evaluation. Columbia has reviewed its corporate history and has determined that it is a successor to entities that owned and/or operated the Columbus I MGP.

Additionally in 2014, Columbia retained a community relations specialist to begin the development of a community relations plan and fact sheets in anticipation of negotiating access to perform a Phase I and Phase II environmental site investigation. In 2019 a formal Communications Work Plan was completed. It is anticipated that access will be negotiated with the current owner and if allowed a Phase I investigation.

<u>Total Project Costs to Date:</u> Total incremental costs incurred by Columbia during the period December 2008 through November 2019, exclusive of the \$25,000 to be funded by Columbia, were \$1,728.41. This amount is comprised of \$0 previously deferred and \$1,728.41 (through November 2019) for work performed during the period December 2018 through November 2019. Attachment 19 sets forth a detailed description.



Columbia Gas of Ohio, Inc. Summary of Columbus 1 Environmental Expenses January 2008 - November 2019

Line No.	Month	CE	ACTIV	TRAN CNTR	Amount	Description
1 2	January-12 January-12	3021 3021	05602 05602	E006 E006	1,403.62 1,046.77	Professional Services Professional Services
3	Total				2,450.39	
4 5	July-12 July-12	3021 3021	05602 05602	E006 E006	577.94 161.75	Cost Modeling Professional Services
6	Total				739.69	
7 8	September-12 September-12	3021 3021	05602 05602	E006 E006	11,437.00 173.81	Professional Services Professional Services
9	Total				11,610.81	
10 11 12 13 14	November-12 November-12 November-12 November-12	3021 3021 3021 3021 3021	05602 05602 05602 05602 05602	E006 E006 E006 E006	1,341.88 197.70 1,500.00 1,500.05 570.00	Professional Services Professional Services Professional Services Professional Services Professional Services
15	Total				5,109.63	
16	Total December 20	11 - November 201	2		19,910.52	
17	January-13	3021	05602	E006	120.74	Professional Services
18	Total				120.74	
19	May-13	3021	05602	E006	17.33	Cost Modeling
20	Total				17.33	
21	June-13	3021	05602	E006	283.58	Cost Modeling
22	Total				283.58	
23 24	November-13 November-13	3021 3021	05602 05602	E006 E006	304.95 2.34	Professional Services Cost Modeling
25	Total				307.29	
26	Total December 20	12 - November 201	3		728.94	
27	December-13	3021	05602	E006	55.00	Cost Modeling
27	Total				55.00	
28	March-14	3021	05602	E006	6.59	Cost Modeling
29	Total				6.59	
30	April-14	3021	05602	E006	865.23	Professional Services

Columbia Gas of Ohio, Inc. Summary of Columbus 1 Environmental Expenses January 2008 - November 2019

Attachment	1	ć
2 0	f	2

31	Total				865.23	
32	May-14	3021	05602	E006	162.13	Professional Services
33	Total				162.13	
34	Total December 2013 - Nov	ember 201		1,088.95		
35	November-19	3021 05602		E006	5,000.00	Professional Services
36	Total December 2018 - Nov	ember 201		5,000.00		
37	Total All Payments			26,728.41		
38	Less: Company Funded Am	ount		25,000.00		
39	Net Deferred Amount			1,728.41		



Columbus II

<u>Description:</u> The former Columbus II manufactured gas plant operated from 1846 to 1901 on property located near I-670 and Goodale Street in downtown Columbus, Ohio.

Work began on this site in 2012 and 2014, Columbia authorized a history consultant firm to research corporate successors to the late nineteenth century and early twentieth century entities known to have been associated with the former MGP Site. In addition, Columbia asked that this review include a confirmation of site ownership, past operating practices, and available historic information to aid in future site evaluation. Columbia has reviewed its corporate history and has determined that it is a successor to entities that owned and/or operated the Columbus II MGP.

During the twelve-month period ending November 2019, a formal Communication Work Plan was developed. It is anticipated that a survey will be conducted to confirm the sites locations, access will be negotiated and a Phase I completed in 2020.

<u>Total Project Costs to Date:</u> Total incremental costs incurred by Columbia during the period December 2008 through November 2019, exclusive of the \$25,000 to be funded by Columbia, were \$876.66. This amount is comprised of \$0 previously deferred and \$876.66 (through November 2019) for work performed during the period December 2018 through November 2019. Attachment 21 sets forth a detailed description.



Columbia Gas of Ohio, Inc. Summary of Columbus 2 Environmental Expenses January 2008 - November 2019

Line No.	Month	CE	ACTIV	TRAN CNTR	Amount	Description
1 2	January-12 January-12	3021 3021	05602 05602	E006 E006		Professional Services Professional Services
3	Total				2,450.39	
4 5	July-12 July-12	3021 3021	05602 05602	E006 E006	161.75 577.94	Professional Services Cost Modeling
6	Total				739.69	
7 8	August-12 August-12	3021 3021	05602 05602	E006 E006	11,437.00 173.81	Professional Services Cost Modeling
9	Total				11,610.81	
10 11 12 13 14	November-12 November-12 November-12 November-12 November-12	3021 3021 3021 3021 3021	05602 05602 05602 05602 05602	E006 E006 E006 E006	1,500.00	Professional Services Professional Services Profressional Services Profressional Services Profressional Services
15	Total				5,109.52	
16	Total December	2011 - November 2	2012		19,910.41	
17	January-13	3021	05602	E006	120.74	Professional Services
18	Total				120.74	
19	May-13	3021	05602	E006	17.33	Professional Services
20	Total				17.33	
21	June-13	3021	05602	E006	283.58	Professional Services
22	Total				283.58	
23	November-13	3021	05602	E006	307.29	Cost Modeling
24	Total				307.29	
25	Total December	2013 - November 2	2014		728.94	
26	December-13	3021	05602	E006	55.00	Professional Services
27	Total				55.00	
28	March-14	3021	05602	E006	6.59	Professional Services
29	Total				6.59	
30	April-14	3021	05602	E006	13.59	Professional Services
31	Total				13.59	
32	May-14	3021	05602	E006		Professional Services
33	Total				162.13	
34	Total December	2014 - November 2	2015		237.31	
35	November-19	3021	05602	E006		Professional Services
36	Total December	2018 - November 2	2019		5,000.00	

Attachment 21 2 of 2

Columbia Gas of Ohio, Inc. Summary of Columbus 2 Environmental Expenses January 2008 - November 2019

 37
 Total All Payments
 25,876.66

 38
 Less: Company Funded Amount
 25,000.00

 39
 Net Deferred Amount
 876.66



Fostoria II (Wood Street)

<u>Description:</u> The former Fostoria II manufactured gas plant operated from approximately 1887 to 1901 on property located at 209 N. Wood Street in downtown Fostoria, Ohio. Columbia authorized a history consultant firm to research corporate successors to the late nineteenth century and early twentieth century entities known to have been associated with the former MGP Site. In addition, Columbia asked that this review include a confirmation of site ownership, past operating practices, and available historic information to aid in future site evaluation. Columbia is reviewing its corporate history to determine if it is a successor to entities that owned and/or operated the Fostoria II MGP.

During the twelve-month period ending November 2019, Columbia contracted with a consultant to begin the process of conducting a Phase I and II project assessment in conformance with Ohio's VAP. Also, a formal Communication Work Plan was developed. It is anticipated that access will be negotiated with the current owner(s) of the former MGP parcel in 2020 prior to the completion of a Phase I.

<u>Total Project Costs to Date:</u> Total incremental costs incurred by Columbia during the period December 2008 through November 2019, exclusive of the \$25,000 to be funded by Columbia, were \$3,262.00. This amount is comprised of \$0 previously deferred and \$3,262.00 (through November 2019) for work performed during the period December 2018 through November 2019. Attachment 23 sets forth a detailed description.



Columbia Gas of Ohio, Inc. Summary of Fostoria 2 Environmental Expenses January 2008 - November 2019

Attachmei	nt	2	:
1	c	f	•

Line No.	Month	CE	ACTIV	TRAN CNTR	Amount	Description
1 2	November-19 November-19	3021 3021	05602 05602	E011 E011	,	Professional Services Professional Services
3	Total December 2018 - N	lovember 2	28,262.00			
4	Total All Payments				28,262.00	
5	Less: Company Funded	Amount	25,000.00			
6	Net Deferred Amount			3,262.00		



Toledo II

<u>Description:</u> The former Toledo II MGP operated in the vicinity of West Central Avenue and Interstate 75 in Toledo, Lucas County, Ohio. The site is currently owned by the City of Toledo, and occupied by the Division of Streets, Bridges and Harbor.

The former MGP operated on the site from 1918 to 1945 under the Atlas Chemical Company (1918-1928) and the Ohio Fuel Gas Company (1928-1945). Both Atlas Chemical and the Ohio Fuel Gas companies were, ultimately, subsidiaries of Columbia, confirming that Columbia Gas is a successor to entities that owned and/or operated the Toledo II MGP.

The Ohio Fuel Gas Company abandoned operations at the Central Avenue plant in 1945 and eventually sold the property in 1951. Ownership of the property changed several times between 1951 and 1973 when purchased by the City of Toledo. According to Sanborn Insurance Fire Maps, the various former MGP structures were razed by the different owners during the period of 1952-1976.

No activities were performed during the twelve–month periods ending in November 2015, 2016, 2017, and 2018. Activity during the twelve-month period ending November 2019 included record review and drafting a community relations plan.

<u>Total Project Costs to Date:</u> Total incremental costs incurred by Columbia during the period December 2008 through November 2019, exclusive of the \$25,000 to be funded by Columbia, were \$1,337.43. This amount is comprised of \$0 previously deferred and \$1,337.43 (through November 2019) for work performed during the period December 2018 through November 2019. Attachment 25 sets forth a detailed description.



Columbia Gas of Ohio, Inc. Summary of Toledo 2 Environmental Expenses January 2008 - November 2019

Line No.	Month	CE	ACTIV	TRAN CNTR	Amount	Description
1 2	January-12 January-12	3021 3021	05602 05602	E020 E020	1,403.62 1,046.77	Professional Services Professional Services
3	Total				2,450.39	
4 5	July-12 July-12	3021 3021	05602 05602	E020 E020	161.75 577.93	Professional Services Cost Modeling
6	Total				739.68	
7	September-12	3021	05602	E020	173.81	Cost Modeling
8	Total				173.81	
9 10 11 12	November-12 November-12 November-12	3021 3021 3021 3021	05602 05602 05602 05602	E020 E020 E020 E020	1,500.00 1,341.87 570.00 197.72	Professional Services Professional Services Professional Services Professional Services
13	Total				3,609.59	
14	Total December 2011 - Nove				6,973.47	
15	December-12	3021	05602	E020	1,500.00	Professional Services
16	Total				1,500.00	
17	January-13	3021	05602	E020	120.74	Cost Modeling
18	Total				120.74	
19	February-13	3021	05602	E020	9,297.40	Professional Services
20	Total				9,297.40	
21	June-13	3021	05602	E020	283.58	Cost Modeling
22	Total				283.58	
23	November-13	3021	05602	E020	304.94	Professional Services
24	Total				304.94	
25	Total December 2012 - Nove	mber 2013			11,506.66	
26	March-14	3021	05602	E020	6.58	cost modeling
27	Total				6.58	
28	April-14	3021	05602	E020	13.59	Professional Services
29	Total				13.59	
30	May-14	3021	05602	E020	162.13	Professional Services

		2 of 2				
31	Total	162.13				
32	Total December 2013 - No	vember 2014		182.30		
33	November-19	3021	05602	E020	7,675.00	Professional Services
34	Total December 2018 - No	vember 2019		7,675.00		
35	Total All Payments			26,337.43		
36	Less: Company Funded A	mount		25,000.00		


37

Net Deferred Amount

Columbia Gas of Ohio, Inc.

Attachment 25

1,337.43



Columbia Gas of Ohio, Inc. Summary of Environmental Remediation Expenses January 2008 through November 30, 2019

Accounting Period	Marion \$	Bellevue \$	Columbus I \$	Columbus II \$	Goodale \$	Toledo 1 (Swan Creek) \$	Toledo II \$	Elyria \$	Fremont \$	Fostoria I \$	Fostoria II \$	Athens \$	Portsmouth \$	Lorain \$	Total \$
Prior Reporting Periods	910,678.93	555,823.98	-	-	475,000.00	149,094.67	-	-	950,687.56	71,910.54	-	205,337.35	1,422,383.73	1,473.00	4,742,389.76
Dec. 2018 - Nov. 2019	-	-	1,728.41	876.66	-	14,678.49	1,337.43	62,459.64	61,925.19	113,297.42	3,262.00	376,180.21	68,932.65	-	704,678.10
Total	910,678.93	555,823.98	1,728.41	876.66	475,000.00	163,773.16	1,337.43	62,459.64	1,012,612.75	185,207.96	3,262.00	581,517.56	1,491,316.38	1,473.00	5,447,067.86

This foregoing document was electronically filed with the Public Utilities

Commission of Ohio Docketing Information System on

12/10/2019 5:30:22 PM

in

Case No(s). 08-0606-GA-AAM

Summary: Report Annual Deferral Report of Columbia Gas of Ohio, Inc. electronically filed by Ms. Melissa L. Thompson on behalf of Columbia Gas of Ohio, Inc.