

SmartBusinessReports.com®

ProfilePlusSM Report

as of: 08/23/17 12:42 ET

Rosenthal Energy Advisors, Inc

Address: 211 E 7th St Ste 620

Austin, TX 78701-3218

United States

Website: rosenthalretirement.com

Experian BIN: 978039208

Agent: Corporation Service Company D/B/A Csc-La

Agent Address: 211 E 7TH Street

Austin, TX

Also is (or has been) operating as:

Rosenthal Energy Advisors Inc

Family Linkage:

Ultimate Parent Rosenthal Energy Advisors, Inc

211 E 7th St Ste 620

Austin, TX

Branches / Rosenthal Energy Advisors, Inc Alternative 6244 Preston Creek Dr

Locations Dallas, TX United States

> Rosenthal Energy Advisors, Inc 1412 Main St Ste 2100 Dallas, TX United States

SIC Code: 1711-Plumbing, Heating & A/C

Contractors

1382-Oil & Gas Exploration Services

NAICS Code: 238220-Plumbing, Heating, And Air-

Conditioning Contractors 213112-Support Activities For Oil

And Gas Operations

Business Type: Corporation **Experian File Established:** June 2010 Experian Years on File: 7 Years Years in Business: 69 Years **Total Employees:**

Sales: \$1,191,000 Filing Data Provided by: Texas Date of Incorporation: 06/02/2010

This location does not yet have an estimated Days Beyond Terms (DBT), or a Payment Trend Indicator. This is often the result of too few Payment Tradelines.

Lowest 6 Month Balance: \$35 **Highest 6 Month Balance:** \$35 **Current Total Account Balance:** \$35 **Highest Credit Amount Extended:** \$119

Payment Tradelines (see charts, detail): UCC Filings:	1 0		
Businesses Scoring Worse:	62%		
√ Bankruptcies:	0		
√Liens:	0		
✓ Judgments Filed:	0		
✓ Collections:	0		

Credit Summary



The objective of the Experian Business Credit Score is to predict payment behavior. High Risk means that there is a significant probability of delinquent payment. Low Risk means that there is a good probability of on-time payment.

Key Score Factors:

- Low number of recently reported commercial accounts.
- Ratio of total bal to total high bal across all comm accts.
- · Length of time on experian's file.
- High maximum commercial account bal in the last 12 mos.

Recommended Action: Low To Medium Risk

Insufficient information to produce **Monthly Payment Trends** chart.

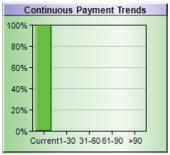


*Percentage of on-time payments by quarter.

Insufficient information to produce **Monthly Payment Trends** table.

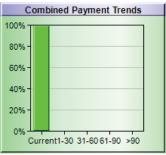
Quarterly Payment Trends - Recent Activity

Date	Current	Up to 30 DBT	31-60 DBT	61-90 DBT	>90 DBT
06/16	0%	0%	0%	0%	0%
09/16	0%	0%	0%	0%	0%
12/16	100%	0%	0%	0%	0%
03/17	100%	0%	0%	0%	0%
06/17	100%	0%	0%	0%	0%



*Continuous distribution with DBT.

Insufficient information to produce **Newly Reported Payment Trends** chart.



*Combined distribution with DBT.

Trade Payment Information


Tradeline Experiences (Continuous Trades)

Supplier Category	Reported Date	_		Recent High Credit			Up to 30 DBT		
Bus Servcs	7/27/17		Varied	\$119	\$35	100%			

* The information herein is furnished in confidence for your exclusive use for legitimate business purposes and shall not be reproduced. Neither Experian nor its sources or distributors warrant such information nor shall they be liable for your use or reliance upon it.

© 2017 Experian Information Solutions Inc.

© 2017 Experian Information Solutions, Inc. All rights reserved. Experian and the marks used herein are service marks or registered trademarks of Experian Information Solutions, Inc. Other product and company names mentioned herein may be the powered by trademarks of their respective owners.



This foregoing document was electronically filed with the Public Utilities

Commission of Ohio Docketing Information System on

8/29/2017 11:43:21 AM

in

Case No(s). 15-1440-GA-AGG

Summary: Report Credit Report electronically filed by James J Rosenthal on behalf of Rosenthal, James Jay Mr. and Rosenthal Energy Advisors, Inc. and James J Rosenthal and Rosenthal, James J Mr.