

March 17, 2017

Mrs. Barcy McNeal Commission Secretary The Public Utilities Commission of Ohio 180 East Broad Street Columbus, OH 43215

SUBJECT: Case No. 17-0338-EL-RDR

89-6006-EL-TRF

Dear Mrs. McNeal:

In response to and compliance with the Commission Opinion and Order in Case No. 14-1297-EL-SSO dated March 31, 2016 (ESP IV Order), the Finding & Order dated May 25, 2016 in Case No. 16-541-EL-RDR and Finding & Order dated February 8, 2017 in Case No. 16-936-EL-UNC, please file the attached tariff pages on behalf of Ohio Edison Company. These tariff pages reflect changes to Rider GEN and its associated pages.

By filing these tariffs, Ohio Edison Company is not relinquishing or otherwise diminishing its right to withdraw the ESP IV as permitted under R.C. 4928.143.

Please file one copy of the tariffs in Case No. 17-338-EL-RDR and one copy in Case No. 89-6006-EL-TRF, and provide two copies to the Staff. Thank you.

Sincerely,

Santino L. Fanelli

Director, Rates & Regulatory Affairs

Santino L. Famelli

BEFORE THE PUBLIC UTILITIES COMMISSION OF OHIO

In the Matter of the Filing of Report in)		
Support of Staff Review of Select Tariffs)	Case No. 17-338-EL-RDR	
of Ohio Edison Company, The Cleveland)		
Electric Illuminating Company and The)		
Toledo Edison Company)		
)		
)		

GENERATION SERVICE RIDER (RIDER GEN) REPORT IN SUPPORT OF STAFF'S 2017 ANNUAL REVIEW SUBMITTED BY OHIO EDISON COMPANY, THE CLEVELAND ELECTRIC ILLUMINATING COMPANY AND THE TOLEDO EDISON COMPANY

Robert M. Endris (0089886) Counsel of Record FIRSTENERGY SERVICE COMPANY 76 South Main Street Akron, OH 44308 (330) 384-5728 (330) 384-3875 (fax) rmendris@firstenergycorp.com

Attorney for Ohio Edison Company, The Cleveland Electric Illuminating Company, and The Toledo Edison Company In its Order in Case No. 12-1230-EL-SSO, and continued in Case No. 14-1297-EL-SSO, the Commission clarified that the Companies should file annually an application, in a separate docket, for a review of certain riders approved in that proceeding. Also, in its Order in Case No. 16-541-EL-RDR, the Commission directed the Companies to file the PIPP and non-PIPP generation rates for Commission review no later than 30 days following the date of the last auction. Further, in Case No. 16-936-EL-UNC, the Commission directed that the winning bid price for the PIPP RFP shall remain confidential until the scheduled RFPs have been completed by each electric utility in Ohio. In response to the Commission's Orders noted above and consistent with the schedule agreed to with the Commission Staff, Ohio Edison Company, The Cleveland Electric Illuminating Company ("CEI") and The Toledo Edison Company (collectively, "Companies") hereby submit this Report on the Companies' Rider GEN for the year beginning June 1, 2017.

In accordance with the Orders, the Companies submit the following Exhibits:

- Exhibit A: Rider GEN Rate Design (Tariff Effective June 1, 2017)
- Exhibit B: Rider GEN (TOD) Rate Design Time-of-Day Option (Tariff Effective June 1, 2017)
- Exhibit C: Rider GEN 2017 Effective Tariff Sheets

Respectfully submitted,

/s/ Robert M. Endris

Robert M. Endris (0089886)
Counsel of Record
FIRSTENERGY SERVICE COMPANY
76 South Main Street
Akron, OH 44308
(330) 384-5728
(330) 384-3875 (fax)
rmendris@firstenergycorp.com
Attorney for Ohio Edison Company, The Cleveland
Electric Illuminating Company, and The Toledo
Edison Company

Rider GEN Workpaper Page 1 of 8

Case No. 17-0338-EL-RDR **Ohio Edison Company** The Cleveland Electric Illuminating Company The Toledo Edison Company

Calculation of Standard Service Offer Generation Charges (SSOGC)

RIDER GEN CHARGES											
			(A)	(B)	(C)						
1	BLENDED	COMPETITIVE BIL	D PRICE (\$ P	ER MWH)	\$50.62						
2	ESTIMATI	VH)	\$12.51								
3	COMMER	•	0.26%								
4											
5	Rate	Canan	Fac	ctors	Energy Charge						
6	Schedule	Season	Loss	Season	(\$/kWh)						
7			•								
8	RS	Summer	0.0628	1.1151	\$0.047006						
9		Winter	0.0628	0.9613	\$0.038677						
10											
11	GS	Summer	0.0628	1.1151	\$0.047006						
12		Winter	0.0628	0.9613	\$0.038677						
13											
14	GP	Summer	0.0291	1.1151	\$0.045374						
15		Winter	0.0291	0.9613	\$0.037335						
16											
17	GSU	Summer	0.0010	1.1151	\$0.044098						
18		Winter	0.0010	0.9613	\$0.036285						
19											
20	GT	Summer	0.0000	1.1151	\$0.044054						
21		Winter	0.0000	0.9613	\$0.036248						
22											
23	STL	Summer	0.0628	1.1151	\$0.047006						
24		Winter	0.0628	0.9613	\$0.038677						
25											
26	POL	Summer	0.0628	1.1151	\$0.047006						
27		Winter	0.0628	0.9613	\$0.038677						
28											
29	TRF	Summer	0.0628	1.1151	\$0.047006						
30		Winter	0.0628	0.9613	\$0.038677						

	Column (D)		Column (E)					Column (F)			
OE PJN	(\$/kWh) CEI /I & Auction C	TE	OE Tota	(\$/kWh) CEI al Energy Char	TE			OE Total	(\$/kWh) CEI Capacity Ch	TE arges	
\$0.000094 \$0.000094	\$0.000094 \$0.000094	\$0.000094 \$0.000094	\$ 0.047100 \$ 0.038771	\$ 0.047100 \$ 0.038771	\$0.047100 \$0.038771			0.016303 0.016303	\$ 0.017325 \$ 0.017325	\$0.01716 \$0.01716	
\$0.000094 \$0.000094	\$0.000094 \$0.000094	\$0.000094 \$0.000094	\$ 0.047100 \$ 0.038771	\$ 0.047100 \$ 0.038771	\$0.047100 \$0.038771			0.014407 0.014407	\$ 0.014056 \$ 0.014056	*	
\$0.000094 \$0.000094	\$0.000094 \$0.000094	\$0.000094 \$0.000094	\$ 0.045468 \$ 0.037429	\$ 0.045468 \$ 0.037429	\$0.045468 \$0.037429			0.012457 0.012457	\$ 0.010344 \$ 0.010344	*	
\$0.000094 \$0.000094	\$0.000094 \$0.000094	\$0.000094 \$0.000094	\$ 0.044192 \$ 0.036379	\$ 0.044192 \$ 0.036379	\$0.044192 \$0.036379		-	0.010247 0.010247	\$ 0.010630 \$ 0.010630		
\$0.000094 \$0.000094	\$0.000094 \$0.000094	\$0.000094 \$0.000094	\$ 0.044148 \$ 0.036342	\$ 0.044148 \$ 0.036342	\$0.044148 \$0.036342			0.008775 0.008775	\$ 0.007690 \$ 0.007690	\$0.00884 \$0.00884	
\$0.000094 \$0.000094	\$0.000094 \$0.000094	\$0.000094 \$0.000094	\$ 0.047100 \$ 0.038771	\$ 0.047100 \$ 0.038771	\$0.047100 \$0.038771		\$	-	\$ - \$ -	\$ - \$ -	
\$0.000094 \$0.000094	\$0.000094 \$0.000094	\$0.000094 \$0.000094	\$ 0.047100 \$ 0.038771	\$ 0.047100 \$ 0.038771	\$0.047100 \$0.038771		\$	-	\$ - \$ -	\$ - \$ -	
\$0.000094 \$0.000094	\$0.000094 \$0.000094	\$0.000094 \$0.000094	\$ 0.047100 \$ 0.038771	\$ 0.047100 \$ 0.038771	\$0.047100 \$0.038771			0.010901 0.010901	\$ 0.009839 \$ 0.009839	\$0.00866 \$0.00866	

NOTES

Col. (C) - Calculation: {[(Col. C, Row 1) x Col. B - (Col. C, Row 2)] / (1 - Col. A)} x [1 / (1 - (Col. C, Row 3))] / 1,000

Line 1-See page 2, line 7.

Line 2-See page 3, line 2. Col. (D) - See page 8, line 12.

Col. (E) - Calculation: Col. C + Col. D

Col. (F) - See page 7, column G.

Case No. 17-0338-EL-RDR
Ohio Edison Company
The Cleveland Electric Illuminating Company
The Toledo Edison Company

Rider GEN Workpaper Page 2 of 8

Calculation of Blended Competitive Bid Price

Delive	Delivery Period: June 2017 - May 2018										
	Procurement	No. of	Delivery Period	Clearing Price ¹							
	Date	Tranches	Delivery Period	(\$ / MWH)							
Line	(A)	(B)	(C)	(D)							
1	April 13, 2016	17	June 2016 - May 2018	\$49.36							
2	April 13, 2016	17	June 2016 - May 2019	\$50.49							
3	April 26, 2016	17	June 2016 - May 2018	\$50.76							
4	April 26, 2016	17	June 2016 - May 2019	\$51.44							
5	October 3, 2016	16	June 2017 - May 2018	\$49.64							
6	January 31, 2017	16	June 2017 - May 2018	\$52.03							
		100	·								
7	Blended Competitive Bid Price \$50.62										

NOTES

Line 7-Calculation: Round(Sumproduct(Column B, Column D)/100, 2)

¹Source: Auction Manager Reports filed in Case No. 16-0776-EL-UNC

Rider GEN Workpaper Page 3 of 8

CONVERSION OF CAPACITY PRICE

LINE NO.	CONV	RICE ERSION A)	UNITS (B)
1 2	\$	12.51	GWh ¹ \$/MWh ²

CAPACITY REVENUE REQUIREMENT

	COMPANY	AVERAGE PEAK kW	AVERAGE PEAK ALLOCATOR	CAPACITY REVENUE REQUIREMENT
LINE NO.	(C)	(D)	(E)=(D)/(D Line 6)	(F)=(E)*(F Line 6)
•	, ,	, ,	. , , , , , , , , , , , , , , , , , , ,	
3	CEI		35.75%	\$
4	OE		45.68%	\$
5	TE		18.57%	\$
6	TOTAL		100.00%	\$

NOTES:

- Line 1 GWh grossed up to wholesale for the calculation of \$/MWh capacity price conversion, page 6.
- Line 2 Calculation= (Col. F, row 6) / {(Col. A, row 1) * 1000} ; represents wholesale capacity price removed from Blended Competitive Bid Price
- Line 6 (Col. D) See page 5, lines 7, 14, 21 for Average Peak kW.
- Line 6 (Col. F) See page 4, column k, line 14.

Rider GEN Workpaper Page 4 of 8

ATSI ZONE CAPACITY REVENUE REQUIREMENT

											Alloca	te to OpCo's Based o	n PLC ⁴
Line	Year	Month	Date	Zonal MW ¹	Days	Price ²	<u>Total</u>	Remove Wholesale ³	Wholesale Dollars	Retail Zone	OHIO (Non PIPP)	OHIO (PIPP)	PP
1											90.5%	2.1%	7.4%
	(A)	(B)	(C)	(D)	(E)	(F)	$(G)=(D)^*(E)^*(F)$	(H)	$(I)=(E)^*(F)^*(H)$	(J)=(G)-(I)	(K)=Col.(K) Line 1 * (J)	(L)=Col.(J) Line 1 * (L)	(M)=Col.(M) Line 1 * (J)
2	2017	June	6/1/2017	14,063.7	30	\$153.61	\$ 64,810,313						
3	2017	July	7/1/2017	14,063.7	31	\$153.61	\$ 66,970,657						
4	2017	August	8/1/2017	14,063.7	31	\$153.61	\$ 66,970,657						
5	2017	September	9/1/2017	14,063.7	30	\$153.61	\$ 64,810,313						
6	2017	October	10/1/2017	14,063.7	31	\$153.61	\$ 66,970,657						
7	2017	November	11/1/2017	14,063.7	30	\$153.61	\$ 64,810,313						
8	2017	December	12/1/2017	14,063.7	31	\$153.61	\$ 66,970,657						
9	2018	January	1/1/2018	14,063.7	31	\$153.61	\$ 66,970,657						
10	2018	February	2/1/2018	14,063.7	28	\$153.61	\$ 60,489,626						
11	2018	March	3/1/2018	14,063.7	31	\$153.61	\$ 66,970,657						
12	2018	April	4/1/2018	14,063.7	30	\$153.61	\$ 64,810,313						
13	2018	May	5/1/2018	14,063.7	31	\$153.61	\$ 66,970,657						
14													

¹ 2017/2018 Final Zonal UCAP obligation.

²2017/2018 Final Zonal Net Load Price. This price reflects what load serving entities pay to PJM and includes the results from the Base Residual Auction, and all Incremental Auctions, and price adjustments to account for RPM auction credits.

³2017/2018 Delivery Year Wholesale Peak Load Contribution (PLC) beginning 6/1/2017.

⁴Allocation factors based on 2017/2018 Delivery Year Peak Load Contribution (PLC) values.

Rider GEN Workpaper Page 5 of 8

DEMAND ALLOCATORS

LINE NO.	RATE CODE / COMPANY (A)	JUNE PEAK ¹ kW (B)	JULY PEAK ¹ kW (C)	AUGUST PEAK ¹ kW (D)	SEPTEMBER PEAK ¹ kW (E)	AVERAGE PEAK kW (F)=SUM(B:E)/4	DEMAND ALLOCATION FACTORS (G)
	CEI						
1	RS						35.79%
2	GS						38.33%
3	GP						2.02%
4	GSU						16.59%
5	GT						7.21%
6	Lighting ²						0.06%
7	TOTAL						100.00%
		-					
	OE						
8	RS						44.07%
9	GS						30.13%
10	GP						9.96%
11	GSU						2.95%
12	GT						12.85%
13	Lighting ²						0.04%
14	TOTAL	_					100.00%
		_					
15	TE RS						31.04%
15 16	GS						31.04% 22.45%
17	GP GP						22.45% 10.21%
18	GSU						0.76%
19	GT						35.53%
	Lighting ²						
20 21	Lighting TOTAL	-					0.01% 100.00%
۷۱	IOIAL	=					100.00%

¹⁻Individual company contributions to the monthly ATSI system peaks for the PJM summer months of 2016 (excluding PIPP customer related peak contributions).

²⁻Solely traffic lighting ("Rate TRF") contr butes to the coincident peak.

Column G: Column F/Column F Line 7, Line 14, Line 21 respectively.

Rider GEN Workpaper Page 6 of 8

CONVERSION OF RETAIL KWH SALES TO WHOLESALE


			Retail kWh	Sales (June 2017 - I	May 2018) ¹	Wholesale kWh Sales (June 2017 - May 2018) ²			
Class	Description ³	%	CEI	OE	TE	CEI	OE	TE	TOTAL OH
RS	RS DL as % of Power Supply	6.280%							
GS	GS DL as % of Power Supply	6.280%							
GP	GP DL as % of Power Supply	2.910%							
GSU	GSU DL as % of Power Supply	0.100%							
GT	GT DL as % of Power Supply	0.000%							
STL	STL DL as % of Power Supply	6.280%							
POL	POL DL as % of Power Supply	6.280%							
TRF	TRF DL as % of Power Supply	6.280%							


¹Billing units based on forecast as of March 2017 (excluding 2016 actual PIPP kWhs).


²WS=RS / (1-WLF) where the wholesale loss factor is a percentage of supply.

³ Distr bution Losses ("DL")

RATE CALCULATION FOR CAPACITY PORTION OF RIDER GEN








Source: For Column (A), please see page 3, lines 3-5. For Column (B), please see page 5 column G, lines 1-6, 8-13, and 15-20.

¹ Estimated June 2017 - May 2018 Retail kWh Sales (excluding PIPP customers). Billing units based on forecast as of March 2017.

Rider GEN Workpaper Page 8 of 8

ESTIMATED AUCTION COSTS



NOTES:

- 1-Estimated POLR auction expenses for an annual period, as of March 2017.
- 2-Billing units based on forecast as of March 2017 (excluding 2016 actual PIPP kWhs).
- 3-Line 11 Line 1/ Line 10/ (1-.0026)

Case No. 17-0338-EL-RDR
Ohio Edison Company
The Cleveland Electric Illuminating Company
The Toledo Edison Company

TOD Option Workpapers Page 1 of 2

Development of Allocation Factors for Time-of-Day Option Under Rider GEN *

	(A)	(B)	(C)	(D)	(E)
Line	Season	Total Hrs.	ΣLMP	Avg. LMP	Factor
	Summer				
1	Off-Peak	3,462	112,656.36	\$32.54	0.6700
2	Midday-Peak	1,182	101,044.84	\$85.49	1.7602
3	Shoulder-Peak	1,980	108,006.13	\$54.55	1.1232
4	Total	6,624	321,707.33	\$48.57	1.0000
	Winter				
5	Off-Peak	10,553	334,625.01	\$31.71	0.7573
6	Midday-Peak	3,420	168,289.37	\$49.21	1.1753
7	Shoulder-Peak	5,707	321,057.48	\$56.26	1.3437
8	Total	19,680	823,971.86	\$41.87	1.0000
	Total				
9	Off-Peak	14,015	447,281.37	\$31.91	0.7327
10	Midday-Peak	4,602	269,334.21	\$58.53	1.3437
11	Shoulder-Peak	7,687	429,063.61	\$55.82	1.2815
12	Total	26,304	1,145,679.19	\$43.56	1.0000

NOTES

(A) Summer = June 1 through August 31; Winter = September 1 through May 31

Midday-Peak = noon to 6:00pm EST, Monday through Friday, excluding holidays

Shoulder-Peak = 6:00am to noon and 6:00pm to 10:00pm EST, Monday

through Friday, excluding holidays

Off-Peak = All other hours

- (B) Total number of hours from August 2006 July 2009.
- (C) Sum of hourly LMPs at FESR node in MISO from August 2006 July 2009.
- (D) Calculation: Column C / Column B.
- (E) Calculation: Column D / (Seasonal Total from Column D)
 - * Source: Historical LMP data (\$ / MWH) at the FESR load zone in MISO for the 36-month time period August 2006 July 2009.

Case No. 17-0338-EL-RDR
Ohio Edison Company
The Cleveland Electric Illuminating Company
The Toledo Edison Company

TOD Option Workpapers Page 2 of 2

Calculation of Time-of-Day Option Pricing Under Rider GEN*

			RIDER GEN	TOTAL ENEI	RGY CHARGE	S		RIDER GEN - TIME-OF-DAY OPTION					
			(A)	(B)	(C)	(D)	(E)	(F)	(G)	(H)	(I)	(J)	(K)
1	BLENDED	COMPETI	TIVE BID PRI	CE (\$/MWH)	\$50.62								
2	ESTIMATE	ED CAPACI	TY PRICE (\$	PER MWH)	\$12.51								
3	COMMER	CIAL ACTIV	ITY TAX RA	ΓΕ	0.26%								
4													
5	Rate	Season	Fac	ctors	Energy	PJM &	Total Energy		Factors			Prices (\$/kWh)
6	Schedule	Season	Loss	Season	Charge	Auction Costs	Charges	Midday	Shoulder	Off-Peak	Midday	Shoulder	Off-Peak
7													
8	GS	Summer	0.0628	1.1151	\$0.047006	\$0.000094	\$0.047100	1.7602	1.1232	0.6700	\$0.082905	\$0.052903	\$0.031557
9		Winter	0.0628	0.9613	\$0.038677	\$0.000094	\$0.038771	1.1753	1.3437	0.7573	\$0.045568	\$0.052097	\$0.029361
10													
11	GP	Summer	0.0291	1.1151	\$0.045374	\$0.000094	\$0.045468	1.7602	1.1232	0.6700	\$0.080033	\$0.051070	\$0.030464
12		Winter	0.0291	0.9613	\$0.037335	\$0.000094	\$0.037429	1.1753	1.3437	0.7573	\$0.043990	\$0.050293	\$0.028345
13													
14	GSU	Summer	0.0010	1.1151	\$0.044098	\$0.000094	\$0.044192	1.7602	1.1232	0.6700	\$0.077787	\$0.049636	\$0.029609
15		Winter	0.0010	0.9613	\$0.036285	\$0.000094	\$0.036379	1.1753	1.3437	0.7573	\$0.042756	\$0.048882	\$0.027550
16													
17	GT	Summer	0.0000	1.1151	\$0.044054	\$0.000094	\$0.044148	1.7602	1.1232	0.6700	\$0.077709	\$0.049587	\$0.029579
18		Winter	0.0000	0.9613	\$0.036248	\$0.000094	\$0.036342	1.1753	1.3437	0.7573	\$0.042713	\$0.048833	\$0.027522

NOTES

- (C) Calculation: {[(Col. C, Row 1) x Col. B (Col. C, Row 2)] / (1 Col. A)} x [1 / (1 (Col. C, Row 3))] / 1,000
- (D) See page 8, line 12 of the Rider GEN Workpaper.
- (E) Calculation: Column C + Column D.
- (F) See page 1, Col. E lines 2 & 6.
- (G) See page 1, Col. E lines 3 & 7.
- (H) See page 1, Col. E lines 1 & 5.
- (I) Calculation: Column E x Column F.
- (J) Calculation: Column E x Column G.
- (K) Calculation: Column E x Column H.
 - * The capacity pricing under the TOD Option is the same as Rider GEN, therefore the above workpaper only includes the energy charges of Rider GEN-TOD.

Akron, Ohio

Effective: June 1, 2017

TABLE OF CONTENTS

The following rates, rules and regulations for electric service are applicable throughout the Company's service territory except as noted.

Company's service territory except as noted.		Tff a ations
	<u>Sheet</u>	Effective <u>Date</u>
TABLE OF CONTENTS	1	06-01-17
DEFINITION OF TERRITORY	3	01-23-09
ELECTRIC SERVICE REGULATIONS	4	06-01-16
ELECTRIC SERVICE SCHEDULES		
Residential Service (Rate "RS")	10	01-23-09
General Service - Secondary (Rate "GS") General Service - Primary (Rate "GP") General Service - Subtransmission (Rate "GSU") General Service - Transmission (Rate "GT") Street Lighting Provisions Street Lighting (Rate "STL") Traffic Lighting (Rate "TRF")	20 21 22 23 30 31 32	01-23-09 01-23-09 01-23-09 01-23-09 06-01-09 01-23-09
Private Outdoor Lighting (Rate "POL") Experimental Company Owned LED Lighting Program	33 34	06-01-09 06-01-16
MISCELLANEOUS CHARGES	75	07-05-12
OTHER SERVICE		
Cogeneration and Small Power Production Pole Attachment Residential Renewable Energy Credit Purchase Program Interconnection Tariff	50 51 60 82	01-01-03 09-29-16 10-01-09 05-06-16

Sheet 1

Akron, Ohio P.U.C.O. No. 11 76th Revised Page 2 of 2

TABLE OF CONTENTS

RIDERS	<u>Sheet</u>	Effective <u>Date</u>
Partial Service	24	01-01-09
Summary	80	01-01-17
Residential Distribution Credit	81	05-21-10
Transmission and Ancillary Services	83	11-29-10
Alternative Energy Resource	84	04-01-17
School Distribution Credit	85	06-01-09
Business Distribution Credit	86	01-23-09
Hospital Net Energy Metering	87	10-27-09
Universal Service	90	01-01-17
State kWh Tax	92	01-23-09
Net Energy Metering	94	10-27-09
Delta Revenue Recovery	96	04-01-17
Demand Side Management	97	01-01-16
Reasonable Arrangement	98	06-01-09
Distribution Uncollectible	99	04-01-17
Economic Load Response Program	101	06-01-16
Generation Cost Reconciliation	103	04-01-17
Fuel	105	12-08-09
Advanced Metering Infrastructure / Modern Grid	106	04-01-17
Line Extension Cost Recovery	107	01-01-15
Delivery Service Improvement	108	01-01-12
PIPP Uncollectible	109	04-01-17
Non-Distribution Uncollectible	110	04-01-17
Experimental Real Time Pricing	111	06-01-16
Experimental Critical Peak Pricing	113	06-01-16
Generation Service	114	06-01-17
Demand Side Management and Energy Efficiency	115	01-01-17
Economic Development	116	04-01-17
Deferred Generation Cost Recovery	117	06-01-09
Deferred Fuel Cost Recovery	118	06-21-13
Non-Market-Based Services	119	03-01-17
Residential Deferred Distribution Cost Recovery	120	12-26-11
Non-Residential Deferred Distribution Cost Recovery	121	12-14-11
Residential Electric Heating Recovery	122	01-01-17
Residential Generation Credit	123	10-31-16
Delivery Capital Recovery	124	03-01-17
Phase-In Recovery	125	01-01-17
Government Directives Recovery	126	06-01-16
Automated Meter Opt Out	128	01-01-15
Ohio Renewable Resources	129	06-01-16
Commercial High Load Factor Experimental TOU	130	06-01-16
Distribution Modernization	132	01-01-17

Filed pursuant to Orders dated August 25, 2010, July 18, 2012, March 31, 2016 and May 4, 2016, in Case Nos. 10-388-EL-SSO, 12-

1230-EL-SSO, 14-1297-EL-SSO and 16-936-EL-UNC, respectively and $\,$

Effective: June 1, 2017

RIDER GEN Generation Service Rider

APPLICABILITY:

For customers taking the Standard Service Offer electric generation service ("SSO Generation Service") from the Company, the following Standard Service Offer Generation Charges (SSOGC) by rate schedule, will apply, effective for service rendered beginning June 1, 2017, for all kWhs per kWh, unless otherwise noted. For billing purposes, the winter rates shall be applicable during each winter billing period as defined in the Electric Service Regulations.

Capacity costs will be developed based on the results from annual PJM capacity auctions (including incremental auctions) and allocated to each Company and tariff schedule based on the average of coincident peaks, including distribution losses, for the months of June through September of the year prior to the applicable PJM delivery year. The calculated wholesale capacity costs are used to develop capacity charges.

These calculated wholesale capacity costs will be converted to an energy basis and will then be subtracted from the SSO competitive bid process ("CBP") results to develop the non-capacity related energy charges.

RATE:

Capacity Charges	<u>Summer</u>	<u>Winter</u>
RS*	1.6303¢	1.6303¢
GS	1.4407¢	1.4407¢
GP	1.2457¢	1.2457¢
GSU	1.0247¢	1.0247¢
GT	0.8775¢	0.8775¢
STL	0.0000¢	0.0000¢
TRF	1.0901¢	1.0901¢
POL	0.000¢	0.0000¢
Energy Charges	Summer	Winter
	<u> </u>	<u> </u>
RS*	4.7100¢	3.8771¢
RS*	4.7100¢	3.8771¢
RS* GS	4.7100¢ 4.7100¢	3.8771¢ 3.8771¢
RS* GS GP	4.7100¢ 4.7100¢ 4.5468¢	3.8771¢ 3.8771¢ 3.7429¢
RS* GS GP GSU	4.7100¢ 4.7100¢ 4.5468¢ 4.4192¢	3.8771¢ 3.8771¢ 3.7429¢ 3.6379¢
RS* GS GP GSU GT	4.7100¢ 4.7100¢ 4.5468¢ 4.4192¢ 4.4148¢	3.8771¢ 3.8771¢ 3.7429¢ 3.6379¢ 3.6342¢
RS* GS GP GSU GT STL	4.7100¢ 4.7100¢ 4.5468¢ 4.4192¢ 4.4148¢ 4.7100¢	3.8771¢ 3.8771¢ 3.7429¢ 3.6379¢ 3.6342¢ 3.8771¢

^{*} Customers participating in the Percentage of Income Payment Plan (PIPP) program shall pay for all kWh per kWh, in lieu of the Rate RS Capacity and Energy Charges shown above.

,

Effective: June 1, 2017

Sheet 114

Filed pursuant to Orders dated August 25, 2010, July 18, 2012, March 31, 2016, May 25, 2016 and February 8, 2017, in Case Nos. 10-388-EL-SSO, 12-1230-EL-SSO, 14-1297-EL-SSO, 16-541- EL-RDR and

16-936-EL-UNC, respectively and Case No. 17-338-EL-RDR, before

Effective: June 1, 2017

Akron, Ohio 8th Revised Page 2 of 2 P.U.C.O. No. 11

RIDER GEN Generation Service Rider

TIME-OF-DAY OPTION:

For customers with the appropriate qualifying time-of-day metering and who elect to be served under the Time-Of-Day Option, the charge by rate schedule will be as shown below, for all kWhs, per kWh:

Capacity Charges	Midday Peak	Summer Shoulder Peak	Off-Peak	Midday Peak	Winter Shoulder Peak	Off-Peak
GS	1.4407¢	1.4407¢	1.4407¢	1.4407¢	1.4407¢	1.4407¢
GP	1.2457¢	1.2457¢	1.2457¢	1.2457¢	1.2457¢	1.2457¢
GSU	1.0247¢	1.0247¢	1.0247¢	1.0247¢	1.0247¢	1.0247¢
GT	0.8775¢	0.8775¢	0.8775¢	0.8775¢	0.8775¢	0.8775¢
Energy Charges	Midday <u>Peak</u>	Summer Shoulder <u>Peak</u>	Off-Peak	Midday <u>Peak</u>	Winter Shoulder <u>Peak</u>	Off-Peak
GS	8.2905¢	5.2903¢	3.1557¢	4.5568¢	5.2097¢	2.9361¢
GP	8.0033¢	5.1070¢	3.0464¢	4.3990¢	5.0293¢	2.8345¢
GSU	7.7787¢	4.9636¢	2.9609¢	4.2756¢	4.8882¢	2.7550¢
GT						

Midday-peak time shall be noon to 6 p.m. EST, Monday through Friday, excluding holidays.

Shoulder-peak time shall be 6 a.m. to noon and 6 p.m. to 10 p.m. EST, Monday through Friday, excluding holidays.

Holidays are defined as New Year's Day, Memorial Day, Independence Day, Labor Day, Thanksgiving Day, and Christmas Day. Off-Peak shall be all other hours.

A customer may terminate its participation in this time-of-day option at any time effective with the next scheduled meter reading. A qualifying customer may return to the time-of-day option at any time after a hiatus from the time-of-day option of at least one (1) year.

METERING:

The customer must arrange for time-of-day metering consistent with the Company's Miscellaneous Charges, Tariff Sheet 75.

Filed pursuant to Orders dated August 25, 2010, July 18, 2012, March 31, 2016, May 25, 2016 and February 8, 2017, in Case Nos. 10-388-EL-SSO, 12-1230-EL-SSO, 14-1297-EL-SSO, 16-936-EL-UNC and 16-541- EL-RDR, respectively and Case No.17-338-EL-RDR, before

This foregoing document was electronically filed with the Public Utilities

Commission of Ohio Docketing Information System on

3/17/2017 4:19:30 PM

in

Case No(s). 17-0338-EL-RDR, 89-6006-EL-TRF

Summary: Application for update of Rider GEN electronically filed by Ms. Tamera J Singleton on behalf of Ohio Edison Company and Fanelli, Santino L. Mr.