

BOUNDLESS ENERGY

Legal Department

American Electric Power 1 Riverside Plaza Columbus, OH 43215-2373 AEP.com

October 1, 2019

Chairman Sam Randazzo Ohio Power Siting Board 180 East Broad Street Columbus, Ohio 43215

Tanner S. Wolffram Christen M. Blend Senior Counsel – Regulatory Services (614) 716-2914 (P) (614) 716-1915 (P) tswolffram@aep.com cmblend@aep.com

RE: In the Matter of the Amendment Application of AEP Ohio Transmission Company, Inc. for a Certificate of Environmental Compatibility and Public Need for the Dennison-Yager 138 kV Transmission Line Rebuild Project Case No. 19-1435-EL-BTA
Proof of Compliance with Ohio Adm.Code 4906-3-11

Dear Chairman Randazzo:

Pursuant to Ohio Adm.Code 4906-3-11(A), AEP Ohio Transmission Company, Inc. hereby files this proof of compliance with the notice requirements set forth in Rule 4906-3-11 of the Ohio Administrative Code for the above-referenced project application:

- 1. In accordance with Ohio Adm.Code 4906-3-11(A)(2), AEP Ohio Transmission Company, Inc. served a copy of the Amendment Application to each person previously entitled to receive a copy of the application on July 17, 2019.
- 2. In accordance with Ohio Adm.Code 4906-3-11(A)(3), AEP Ohio Transmission Company, Inc., served a copy of the Amendment Application to the main public libraries on July 17, 2019.

Respectfully submitted,

/s/ Tanner S. Wolffram
Christen M. Blend (0086881), Counsel of Record
Tanner S. Wolffram (0097789)

Counsel for AEP Ohio Transmission Company, Inc.

cc: Jon Pawley, OPSB Staff



July 15, 2019

ATTN: IMPORTANT INFORMATION ABOUT YOUR PROPERTY

«Owner_Name» «ADDRESS» «CITY», «STATE» «ZIP»

RE:

Amendment to the Dennison-Yager 138kV Transmission Line Project Case No. 19-1435-EL-BTA

Dear Neighbor,

You are receiving this letter because you own property or live in the area that's part of AEP Ohio's Dennison-Yager 138kV Transmission Line Project. I'm writing to provide an update about the project.

AEP Ohio filed the enclosed amendment with the Ohio Power Siting Board (OPSB) on July 12, 2019 that includes minor changes to an application we previously submitted for the project on July 22, 2016. Since we submitted that application, the following events took place leading up to the recently-filed amendment:

- The OPSB certified the application as complete on September 20, 2016 based on the requirements outlined in the Ohio Administrative Code (OAC) 4906-3-06 (A)(1)
- The OPSB approved the application on May 4, 2017 under Case No. 16-0534-EL-BTX
- The OPSB issued the certificate for the construction, operation and maintenance of the transmission facilities along the preferred power line route.
- As the project continues to develop, we have proposed adjustments to the approved power line route. We have filed two separate amendments with the OPSB.
 - We submitted the first amendment on December 21, 2018.
 - We submitted the second amendment on July 12, 2019.

Plans involve building approximately 7 miles of power line between the Dennison Substation in Tuscarawas County and the Yager Substation in Harrison County. The project helps ensure electric service reliability and supports economic development.

For additional details about the OPSB and this project, please visit http://www.opsb.ohio.gov. To view an electronic version of the application, search Case No. 19-1435-EL-BTA. You can visit AEPOhio.com/DennisonYager and follow the directions to obtain an electronic copy or hard copy.

Sincerely,

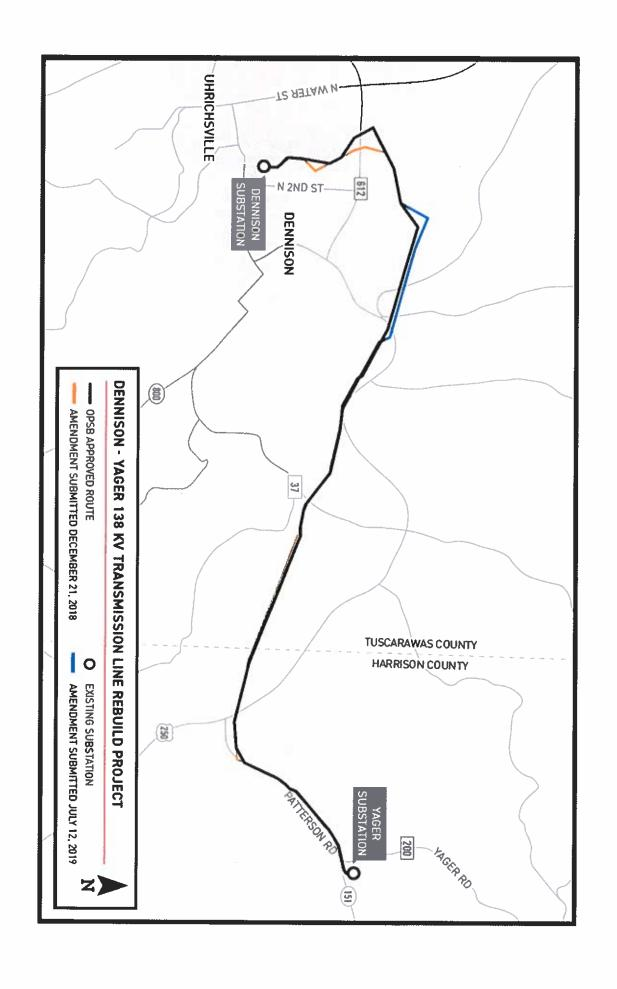
Joe Demaree

Joe Dimarie

AEP Ohio Project Outreach Specialist

(380) 205-5046

jkdemaree@aep.com





1. Use the 'Print' button on this page to print your label to your laser or inkjet printer.

2. Fold the printed page along the horizontal line.

3. Place label in shipping pouch and affix it to your shipment so that the barcode portion of the label can be read and scanned.

Warning: Use only the printed original label for shipping. Using a photocopy of this label for shipping purposes is fraudulent and could result in additional billing charges, along with the cancellation of your FedEx account number.



1. Use the 'Print' button on this page to print your label to your laser or inkjet printer.

2. Fold the printed page along the horizontal line.

3. Place label in shipping pouch and affix it to your shipment so that the barcode portion of the label can be read and scanned.

Warning: Use only the printed original label for shipping. Using a photocopy of this label for shipping purposes is fraudulent and could result in additional billing charges, along with the cancellation of your FedEx account number.



1. Use the 'Print' button on this page to print your label to your laser or inkjet printer.

Fold the printed page along the horizontal line.

3. Place label in shipping pouch and affix it to your shipment so that the barcode portion of the label can be read and scanned.

Warning: Use only the printed original label for shipping. Using a photocopy of this label for shipping purposes is fraudulent and could result in additional billing charges, along with the cancellation of your FedEx account number.



1. Use the 'Print' button on this page to print your label to your laser or inkjet printer.

2. Fold the printed page along the horizontal line.

3. Place label in shipping pouch and affix it to your shipment so that the barcode portion of the label can be read and scanned.

Warning: Use only the printed original label for shipping. Using a photocopy of this label for shipping purposes is fraudulent and could result in additional billing charges, along with the cancellation of your FedEx account number.

Use of this system constitutes your agreement to the service conditions in the current FedEx Service Guide, available on



1. Use the 'Print' button on this page to print your label to your laser or inkjet printer.

2. Fold the printed page along the horizontal line.

Warning: Use only the printed original label for shipping. Using a photocopy of this label for shipping purposes is fraudulent and could result in additional billing charges, along with the cancellation of your FedEx account number.

Use of this system constitutes your agreement to the service conditions in the current FedEx Service Guide, available on fedex.com.FedEx will not be responsible for any claim in excess of \$100 per package, whether the result of loss, damage, delay, non-delivery,misdelivery,or misinformation, unless you declare a higher value, pay an additional charge, document your actual loss and file a timely claim.Limitations found in the current FedEx Service Guide apply. Your right to recover from FedEx for any loss, including intrinsic value of the package, loss of sales, income interest, profit, attorney's fees, costs, and other forms of damage whether direct, incidental,consequential, or special is limited to the greater of \$100 or the authorized declared value. Recovery cannot exceed actual documented loss.Maximum for items of extraordinary value is \$1,000, e.g. jewelry, precious metals, negotiable instruments and other items listed in our ServiceGuide. Written claims must be filed within strict time limits, see current FedEx Service Guide.

^{3.} Place label in shipping pouch and affix it to your shipment so that the barcode portion of the label can be read and scanned.



1. Use the 'Print' button on this page to print your label to your laser or inkjet printer.


2. Fold the printed page along the horizontal line.

3. Place label in shipping pouch and affix it to your shipment so that the barcode portion of the label can be read and scanned.

Warning: Use only the printed original label for shipping. Using a photocopy of this label for shipping purposes is fraudulent and could result in additional billing charges, along with the cancellation of your FedEx account number.

Use of this system constitutes your agreement to the service conditions in the current FedEx Service Guide, available on fedex.com.FedEx will not be responsible for any claim in excess of \$100 per package, whether the result of loss, damage, delay, non-

delivery, misdelivery, or misinformation, unless you declare a higher value, pay an additional charge, document your actual loss and file a timely claim. Limitations found in the current FedEx Service Guide apply. Your right to recover from FedEx for any loss, including intrinsic value of the package, loss of sales, income interest, profit, attorney's fees, costs, and other forms of damage whether direct, incidental, consequential, or special is limited to the greater of \$100 or the authorized declared value. Recovery cannot exceed actual documented loss. Maximum for items of extraordinary value is \$1,000, e.g. jewelry, precious metals, negotiable instruments and other items listed in our ServiceGuide. Written claims must be filed within strict time limits, see current FedEx Service Guide.



1. Use the 'Print' button on this page to print your label to your laser or inkjet printer.

2. Fold the printed page along the horizontal line.

3. Place tabel in shipping pouch and affix it to your shipment so that the barcode portion of the tabel can be read and scanned.

Warning: Use only the printed original label for shipping. Using a photocopy of this label for shipping purposes is fraudulent and could result in additional billing charges, along with the cancellation of your FedEx account number.



1. Use the 'Print' button on this page to print your label to your laser or inkjet printer.

Fold the printed page along the horizontal line.

3. Place label in shipping pouch and affix it to your shipment so that the barcode portion of the label can be read and scanned.

Warning: Use only the printed original label for shipping. Using a photocopy of this label for shipping purposes is fraudulent and could result in additional billing charges, along with the cancellation of your FedEx account number.



1. Use the 'Print' button on this page to print your label to your laser or inkjet printer.

2. Fold the printed page along the horizontal line.

3. Place label in shipping pouch and affix it to your shipment so that the barcode portion of the label can be read and scanned.

Warning: Use only the printed original label for shipping. Using a photocopy of this label for shipping purposes is fraudulent and could result in additional billing charges, along with the cancellation of your FedEx account number.



1. Use the 'Print' button on this page to print your label to your laser or inkjet printer.

2. Fold the printed page along the horizontal line.

3. Place label in shipping pouch and affix it to your shipment so that the barcode portion of the label can be read and scanned.

Warning: Use only the printed original label for shipping. Using a photocopy of this label for shipping purposes is fraudulent and could result in additional billing charges, along with the cancellation of your FedEx account number.

525 VINE ST STE 1 CINCINNATI, 0H 45202-9998 381618-0202 (800)275-8777 07/17/2019 11:27 AM

	=====	*********	
Product		Unit Price	Price
PM 2-Day (Domestic) (UHRICHSVILLE, (Weight:0 Lb 9 (Expected Deliv. (Friday 07/19/2) (USPS Tracking (9505 5140 5093) Insurance (Up to \$50.00 in	1 OH 44 20 Oz) ery Da 019) #) 9198 :	y) 2265 06)	\$7.70 \$0.00
Total :			\$7,70
Credit Card Remitd (Card Name:VISA (Account #:XXXX)	XXXXXX	(X7145)	\$7.70
(Approval #:083 (Transaction #: (AID:AOOOOOOO3 (AL:VISA CREDIT (PIN:Not Require	339) 1010)	Cia	ip)

Includes up to \$50 insurance

Text your tracking number to 28777 (2USPS) to get the latest status. Standard Message and Data rates may apply. You may also visit www.usps.com USPS Tracking or call 1-800-222-1811.

Save this receipt as evidence of insurance. For information on filing an insurance claim go to https://www.usps.com/help/claims.htm

Preview your Mail Track your Packages Sign up for FREE @ www.informeddelivery.com

All sales final on stamps and postage. Refunds for guaranteed services only. Thank you for your business.

HELP US SERVE YOU BETTER

TELL US ABOUT YOUR RECENT POSTAL EXPERIENCE


Go to:

https://postalexperience.com/Pos

840-5450-0148-003-00022-06022-02

or scan this code with your mobile device:





1. Use the 'Print' button on this page to print your label to your laser or inkjet printer.

2. Fold the printed page along the horizontal line.

3. Place label in shipping pouch and affix it to your shipment so that the barcode portion of the label can be read and scanned.

Warning: Use only the printed original label for shipping. Using a photocopy of this label for shipping purposes is fraudulent and could result in additional billing charges, along with the cancellation of your FedEx account number.



1. Use the 'Print' button on this page to print your label to your laser or inkjet printer.

2. Fold the printed page along the horizontal line.

3. Place label in shipping pouch and affix it to your shipment so that the barcode portion of the label can be read and scanned.

Warning: Use only the printed original label for shipping. Using a photocopy of this label for shipping purposes is fraudulent and could result in additional billing charges, along with the cancellation of your FedEx account number.



1. Use the 'Print' button on this page to print your label to your laser or inkiet printer.

2. Fold the printed page along the horizontal line.

3. Place label in shipping pouch and affix it to your shipment so that the barcode portion of the label can be read and scanned.

Warning: Use only the printed original label for shipping. Using a photocopy of this label for shipping purposes is fraudulent and could result in additional billing charges, along with the cancellation of your FedEx account number.

Use of this system constitutes your agreement to the service conditions in the current FedEx Service Guide, available on fedex.com.FedEx will not be responsible for any claim in excess of \$100 per package, whether the result of loss, damage, delay, non-



1. Use the 'Print' button on this page to print your label to your laser or inkjet printer.

2. Fold the printed page along the horizontal line.

3. Place label in shipping pouch and affix it to your shipment so that the barcode portion of the label can be read and scanned.

Warning: Use only the printed original label for shipping. Using a photocopy of this label for shipping purposes is fraudulent and could result in additional billing charges, along with the cancellation of your FedEx account number.



1. Use the 'Print' button on this page to print your label to your laser or inkjet printer.

2. Fold the printed page along the horizontal line.

Warning: Use only the printed original label for shipping. Using a photocopy of this label for shipping purposes is fraudulent and could result in additional billing charges, along with the cancellation of your FedEx account number.

^{3.} Place label in shipping pouch and affix it to your shipment so that the barcode portion of the label can be read and scanned.



1. Use the 'Print' button on this page to print your label to your laser or inkjet printer.

2. Fold the printed page along the horizontal line.

^{3.} Place label in shipping pouch and affix it to your shipment so that the barcode portion of the label can be read and scanned.



1. Use the 'Print' button on this page to print your label to your laser or inkjet printer.

2. Fold the printed page along the horizontal line.

3. Place label in shipping pouch and affix it to your shipment so that the barcode portion of the label can be read and scanned.

Warning: Use only the printed original label for shipping. Using a photocopy of this label for shipping purposes is fraudulent and could result in additional billing charges, along with the cancellation of your FedEx account number.



1. Use the 'Print' button on this page to print your label to your laser or inkjet printer.

Fold the printed page along the horizontal line.

3. Place label in shipping pouch and affix it to your shipment so that the barcode portion of the label can be read and scanned.

Warning: Use only the printed original label for shipping. Using a photocopy of this label for shipping purposes is fraudulent and could result in additional billing charges, along with the cancellation of your FedEx account number.



1. Use the 'Print' button on this page to print your label to your laser or inkiet printer.

2. Fold the printed page along the horizontal line.

3. Place label in shipping pouch and affix it to your shipment so that the barcode portion of the label can be read and scanned.

Warning: Use only the printed original label for shipping. Using a photocopy of this label for shipping purposes is fraudulent and could result in additional billing charges, along with the cancellation of your FedEx account number.
Use of this system constitutes your agreement to the service conditions in the current FedEx Service Guide, available on fedex.com.FedEx will not be responsible for any claim in excess of \$100 per package, whether the result of loss, damage, delay, non-

delivery, misdelivery, or misinformation, unless you declare a higher value, pay an additional charge, document your actual loss and file a timely claim. Limitations found in the current FedEx Service Guide apply. Your right to recover from FedEx for any loss, including intrinsic value of the package, loss of sales, income interest, profit, attorney's fees, costs, and other forms of damage whether direct, incidental, consequential, or special is limited to the greater of \$100 or the authorized declared value. Recovery cannot exceed actual documented loss. Maximum for items of extraordinary value is \$1,000, e.g. jewelry, precious metals, negotiable instruments and other items listed in our ServiceGuide. Written claims must be filed within strict time limits, see current FedEx Service Guide.




1. Use the 'Print' button on this page to print your label to your laser or inkjet printer.

2. Fold the printed page along the horizontal line.

3. Place label in shipping pouch and affix it to your shipment so that the barcode portion of the label can be read and scanned.

Warning: Use only the printed original label for shipping. Using a photocopy of this label for shipping purposes is fraudulent and could result in additional billing charges, along with the cancellation of your FedEx account number.



Warning: Use only the printed original label for shipping. Using a photocopy of this label for shipping purposes is fraudulent and could result in additional billing charges, along with the cancellation of your FedEx account number.

Use of this system constitutes your agreement to the service conditions in the current FedEx Service Guide, available on fedex.com. Fe will not be responsible for any claim in excess of \$100 per package, whether the result of loss, demange, claim, non-delivery, misdefiven will not be responsible for any claim in excess of \$100 per package, whether the result of loss, damage, delay, non-delivery, misdefivery, or misinformation, unless you declare a higher value, pay an additional charge, document your actual loss and file a timely claim. Limitations found in the current FedEx Service Guide apply. Your right to recover from FedEx for any loss, including intrinsic value of the peckage, loss of sales, income interest, profit, attorney's fees, costs, and other forms of damage whether direct, incidental, consequential, or special is limited to the greater of \$100 or the authorized declared value. Recovery cannot exceed actual documented loss. Maximum for items of extraordinary value is \$1,000, e.g. jewelry, precious metals, negotiable instruments and other items listed in our ServiceGuide. Written claims must be filed within strict time limits, see current FedEx Service Guide.

OUR COMPANY		MORE FROM FEDEX	LANGUAGE
About FedEx Our Portfolio	FedEx Blog Corporate Responsibility	FedEx Compatible Developer Resource Center	Change Country
Investor Relations	Newsroom	FedEx Cross Border	English
Careers	Contact Us		***

FOLLOW FEDEX

© FedEx 1995-2018

Security & Privacy

After printing this tabel:

1. Use the Print button on this page to print your label to your laser or inkjet printer.

2. Fold the printed page along the horizontal line,

3. Place label in shipping pouch and affix it to your shipment so that the bercode portion of the label can be read and scanned.

This foregoing document was electronically filed with the Public Utilities

Commission of Ohio Docketing Information System on

10/1/2019 4:07:21 PM

in

Case No(s). 19-1435-EL-BTA

Summary: Notice Proof of Compliance Letter and associated exhibits for the Amendment to the Dennison-Yager Project. electronically filed by Tanner Wolffram on behalf of AEP Ohio Transmission Company, Inc.