2017 MAY 18 PH 4:25

PUCO

RENEWABLE PORTFOLIO STANDARD REPORT

ية ~

TO THE GENERAL ASSEMBLY

BY THE STAFF OF THE PUBLIC UTILITIES COMMISSION OF OHIO

FOR THE 2015 COMPLIANCE YEAR

PUCO Case No. 17-0442-EL-ACP

www.puco.ohio.gov



This is to certify that the images appearing are an accurate and complete reproduction of a case file document delivered in the regular course of business Technician SMA Date Processed MAY 18 2017

Table of Contents

4 S

4.

I.	EXE	CUTIVE SUMMARY	3
II.	2015	5 COMPLIANCE ACTIVITIES	4
	А.	Non-solar compliance	6
	B.	•	
	C.	Additional details on 2015 compliance resources	6
III.	2015	5 AVERAGE REC COSTS	9
IV.	STR	ATEGY AND POLICY CONSIDERATION	10
	А.	Purchasing of RECs and S-RECs	
	В.	Excusing non-compliance	
	C.	Perceived impediments to compliance	

I. EXECUTIVE SUMMARY

Amended Substitute Senate Bill 221 created Ohio's Alternative Energy Portfolio Standard (AEPS). The AEPS originally contained specific compliance benchmarks for the total renewable energy resources and advanced energy requirements for electric distribution utilities (EDUs) and the competitive retail electric service (CRES) providers.

Substitute Senate Bill 310 (SB 310), which became effective on September 10, 2014, revised Ohio's AEPS and, among other things, eliminated the advanced energy provision.¹ Since the advanced energy provision was eliminated, the AEPS will now be referred to as the Renewable Portfolio Standard (RPS).

The Ohio Revised Code (R.C.) section enacting this legislation requires the Public Utilities Commission of Ohio (PUCO) to submit a report detailing information regarding renewable energy compliance with the statutory standards to the General Assembly.² Specifically:

The commission annually shall submit to the general assembly in accordance with section 101.68 of the Revised Code a report describing all of the following:

(1) The compliance of electric distribution utilities and electric services companies with division (B) of this section;

(2) The average annual cost of renewable energy credits purchased by utilities and companies for the year covered in the report;

(3) Any strategy for utility and company compliance or for encouraging the use of qualifying renewable energy resources in supplying this state's electricity needs in a manner that considers available technology, costs, job creation, and economic impacts.

PUCO rules require EDUs and CRES providers to file by April 15 of each year, a renewable energy portfolio status report that analyzes all activities undertaken in the previous calendar year.³ The public may comment on the status report of each EDU and

Additionally, SB 310 eliminated the requirement that 50% of renewable energy credits (RECs) come from in-state renewable facilities and froze the percentages of electric sales required to result from renewable sources at 2014 levels until 2017. Finally, in addition to the ability to use a compliance baseline based on a three year average of sales, an EDU or CRES provider can now choose to use compliance year sales as the compliance baseline.

² See R.C. 4928.64.

³ See Ohio Administrative Code (Ohio Adm.Code) 4901:1-40-05(A).

CRES provider within 30 days of its filing.⁴ While the PUCO reviews status reports for individual company compliance with the renewable energy requirements, the status reports also provide a substantial portion of information necessary for the RPS reports. The information contained in this report reflects the information as filed by the EDUs and CRES providers, and not necessarily as corrected and verified by PUCO review.⁵

The information required to be submitted by the PUCO to the General Assembly is contained herein as the PUCO's seventh annual General Assembly filing (2015 RPS Report). Section II summarizes the 2015 compliance efforts of the EDUs and CRES providers. Section III details the average costs of renewable energy credits (RECs) and solar RECs (S-RECs) used for compliance in 2015. Section IV considers the resources and strategy for encouraging the use of renewable energy resources.

II. 2015 COMPLIANCE ACTIVITIES

The RPS requirements are addressed most specifically in R.C. 4928.64, with additional supporting language found throughout R.C. Chapter 4928. To implement the RPS, the statute includes specific annual benchmarks, including a requirement for solar resources. The requirements for 2015, as specified by R.C. 4928.64(B)(2), were as follows:

Year	Renewable Energy	Solar Energy	Non-Solar Energy
	Resources	Resources	Resources ⁶
2015	2.50%	0.120%	2.38%

Each EDU and CRES provider is subject to a compliance payment if it does not meet the annual benchmarks. EDUs and CRES providers may purchase RECs and S-RECs to comply with this rule and therefore RECs and S-RECs represent the compliance currency for Ohio's RPS.⁷

⁴ See Ohio Adm.Code 4901:1-40-05(B).

⁵ Staff reviews the information filed annually by each EDU and CRES provider in individual PUCO dockets, each of which is then accompanied by a Commission Finding and Order.

⁶ This report uses the term "non-solar energy resources" to represent the total renewable energy resource requirement net of the specific solar requirement.

⁷ Based on the compliance status reports, the companies obtained RECs and S-RECs through several different methods including, but not limited to, self-generation, bilateral transactions, brokers, residential REC programs and the use of requests for proposals.

Attribute tracking systems act as electronic bookkeepers for RECs and S-RECs and maintain an accounting system that facilitates several regulatory processes including compliance verification.⁸ During the 2015 RPS compliance year, Ohio's EDUs and CRES providers used the following tracking systems to monitor their compliance efforts: the PJM Environmental Information Services Generation Attribute Tracking System (GATS) and the Midwest Renewable Energy Tracking System (M-RETS).⁹ The PUCO maintains a regulatory account with each tracking system that permits the PUCO to review the REC and S-REC data associated with each company's compliance efforts.¹⁰

Compliance obligations are a result of a company's historic retail electric sales in the state. As consumers continue to exercise their choice of electric providers, the compliance obligations are gradually shifting from EDUs to CRES providers. Pursuant to the EDUs and CRES providers' 2015 compliance filings, the EDUs were responsible for approximately twenty-nine percent (29.0%) of the overall compliance obligation in 2015 with seventy-one percent (71.0%) assignable to CRES providers.

The information in Table 1 below summarizes the 2015 compliance performances, as presented by the EDUs and CRES providers in their respective annual compliance status reports.¹¹ The 2015 RPS Report combines the details for the CRES providers to protect certain individual company data for which CRES providers have requested confidential treatment. As shown in Table 1, both the EDUs and CRES providers reported meeting, if not exceeding, their compliance obligations during 2015 for both solar and non-solar categories. As noted above, each company's compliance with the RPS is reviewed by the PUCO, and therefore the information contained in the status reports may be subsequently verified or modified based on the PUCO's review. Thus, the data provided in Table 1 is as filed by the companies, and not as verified or modified by the PUCO.

⁸ The tracking systems also provide an avenue for RECs and S-RECs to be retired, officially removing them from circulation and preventing any potential double-counting.

⁹ In 2015, Ohio's EDUs and CRES providers predominantly tracked retired RECs and S-RECs through GATS, with only 5.4% of RECs and S-RECs tracked through M-RETS.

¹⁰ PUCO staff utilized GATS and M-RETS data as the source for many of the charts in this report, with the data having been aggregated in places so as to not disclose specifics that may be deemed confidential.

See R.C. 4928.64(C)(1); see also, Ohio Adm.Code 4901:1-40-05(A). Additionally, the individual compliance status reports can be accessed at the PUCO Ohio Renewable and Advanced Energy Portfolio Standard web page (<u>www.puco.ohio.gov/puco/renewables/</u>) by clicking on the link to <u>Renewable portfolio standard status reports - 2015</u>.

 Table 1:

 EDU and CRES Providers' Reported 2015 Compliance Data in Summary Form

Company	Non-Solar	(MWhs)	Solar (MWhs)
	Total	Total	Total	Total
	Required	Retired	Required	Retired
Cleveland Electric Illuminating	66,688	66,688	3,362	3,362
Dayton Power and Light	93,501	93,501	4,714	4,714
Duke	121,864	121,864	6,144	6,144
Ohio Edison	127,860	127,860	6,447	6,447
Ohio Power	298,592	298,592	15,055	15,055
Toledo Edison	59,005	59, 005	2,975	2,975
EDU Totals	767,510	767,510	38,697	38,697
CRES Providers	1,744,591	1,749,482	88,577	88,790
TOTALS	2,512,101	2,516,992	127,274	127,487

1.

A. <u>Non-solar compliance</u>

The figures reported by EDUs and CRES providers for all non-solar compliance show a total compliance obligation of 2,512,101 megawatt-hours (MWhs), which was exceeded as a result of over-compliance from some CRES providers.

B. <u>Solar compliance</u>

Based on information reported by EDUs and CRES providers, the total solar obligation for 2015 was 127,274 MWhs, which was exceeded as a result of over compliance from some CRES providers.

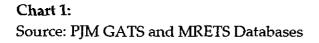
C. <u>Additional details on 2015 compliance resources</u>

The table and charts below provide further details on the state of origin and renewable resource categories used for compliance during the 2015 compliance year. Once a REC or S-REC is used for compliance, it is deemed "retired" in the GATS and M-RETS tracking systems. The below usage data of renewable resources during the compliance year is based on REC and S-REC retirement data gathered from GATS and MRETS.

Table 2:2015 Ohio REC Retirements by State of OriginSource: PJM GATS and MRETS Databases

	Ohio	Indiana	Kentucky	Michigan	West Virginia	Pennsylvania	Total
Total S-REC Retirements	70.4%	5.6%	0.1%	0.1%	0.3%	23.5%	100.0%
Total Non-solar REC Retirements	38.3%	21.2%	7.5%	0.3%	16.5%	16.2%	100.0%
Wind-Specific	30.5%	51.1%			1.1%	17.3%	100.0%
Biomass-Specific	70.4%	9.4%	20.2%			-	100.0%
Hydro-Specific	1.2%	-		-	60.2%	38.6%	100.0%

1.



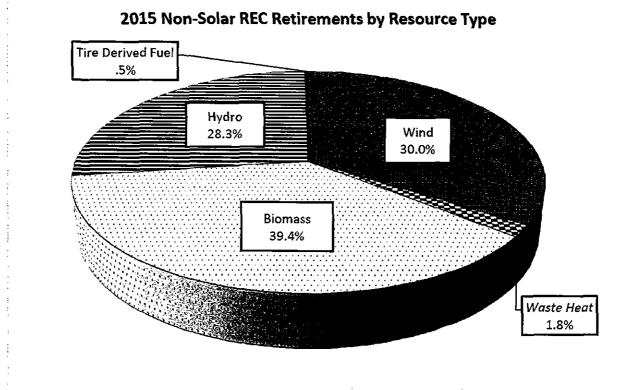
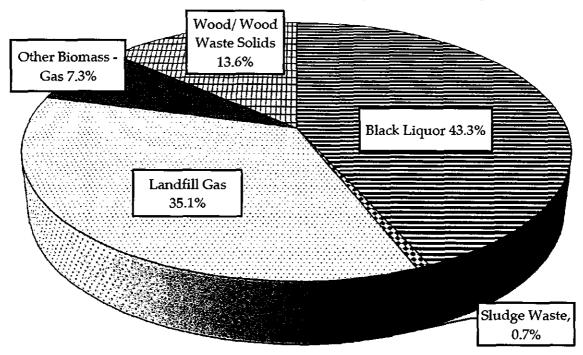


Chart 1 details the REC retirements by resource category from 2015. Biomass energy was a significant contributor to the 2015 REC retirements. By PUCO rule, biomass energy includes several different subcategories of energy produced from organic material derived from plants or animals and available on a renewable basis, including but not limited to biologically derived methane gas, wood/wood waste solids, and sludge waste.¹²

Chart 2 details the different categories of biomass RECs retired for 2015. As shown by Chart 2, black liquor was the single largest subcategory. Landfill gas and wood/wood waste solids also contributed meaningfully to the volume of biomass RECs retired for 2015.

¹² See Ohio Adm.Code 4901:1-40-01(E).

Chart 2: Source: PJM GATS Database¹³



2015 Biomass REC Retirements by Sub-Category

2015 AVERAGE REC COSTS

Ohio law requires that the RPS report describe, "... [t]he average annual cost of renewable energy credits purchased by utilities and companies for the year covered in the report."¹⁴ The PUCO received required cost information from many, but not all, of the CRES providers. PUCO staff used this average cost information reported by the EDUs and CRES providers, along with their respective compliance volumes reported in GATS and MRETS, to calculate weighted average costs for RECs used for 2015 compliance.¹⁵ This weighted average REC cost information is summarized in Table 3 below and divided into categories in recognition of the market differences between the REC and S-REC categories.

¹³ Biomass retirements were only reported in the PJM GATS database for the 2015 compliance year; no biomass retirements were reported in MRETS for that time.

¹⁴ See R.C. 4928.64(D)(2).

¹⁵ For those companies for which the cost data were not available, the REC and S-REC volumes were excluded from the average cost calculations.

Category	Ohio EDUs	Ohio CRES Providers		
Category	Avg. \$/REC	Avg. \$/REC		
Solar	\$168.21	\$93.86		
Non-Solar	\$15.47	\$9.07		

 Table 3:16

 EDU and CRES Providers' Reported 2015 REC and S-REC Cost Information

III. STRATEGY AND POLICY CONSIDERATION

Ohio law requires that the RPS report describe any strategy for utility and company compliance, or encouraging the use of renewable energy resources to satisfy the state's electricity demand, with consideration of such factors as technology, costs, job creation, and economic impacts.¹⁷

A. Purchasing of RECs and S-RECs

With respect to EDU and CRES provider compliance, some entities have self-generated a portion of their needed compliance resources, but the predominant compliance strategy has been the purchase of RECs and S-RECs. The sellers in such instances could be numerous, including independent power producers, aggregators or brokers.

The procurement strategies for the purchase of RECs and S-RECs have varied from longer-term solicitations to spot purchases.¹⁸ The longer-term solicitations, often using an instrument such as a request for proposal, may offer greater assurance for a supply into the future. With such supply certainty, however, comes fixed prices that may preclude a buyer from recognizing any cost reductions in the REC or S-REC spot markets. The long-term renewable contracts have taken different forms including fully-bundled power purchase agreements as well as REC-only unbundled products.

Other companies have exhibited a preference for shorter-term transactions, in part due to uncertainty about their future sales and thus their future compliance obligations.

¹⁶ The costs in Table 3 are an average of the costs for RECs and S-RECs retired for 2015 compliance. As these RECs and S-RECs may have been purchased several years prior, the costs in the table should not be interpreted as indicative of current market costs.

¹⁷ See R.C. 4928.64(D)(3).

¹⁸ A longer-term solicitation typically seeks delivery of a renewable resource over a multi-year period, such as five to 20 years. A spot purchase, on the other hand, typically covers a much shorter period and may entail immediate delivery of the resource.

Long-term cost recovery questions may also be a factor supporting a greater use of shortterm transactions. Shorter-term transactions may offer greater flexibility, but can also expose a buyer to potential market price volatilities. A balanced approach may be used to address potential concerns of future supply that result from shorter commitments.

B. Excusing non-compliance

Ohio law permits EDUs and CRES providers to make a *force majeure* filing to the PUCO to excuse compliance with minimum benchmarks during times when sufficient quantities of renewable energy resources are not reasonably available in the market.¹⁹ The PUCO received no *force majeure* requests in 2015.

C. Perceived impediments to compliance

PUCO rules require affected companies to submit a report annually that describes their non-binding compliance plans over a 10-year planning horizon.²⁰ As part of this report, companies also address perceived impediments to achieving compliance with the RPS requirements and suggest means for addressing such impediments.

Most of the companies either did not mention any perceived impediments or mentioned that they believe there is a lack of perceived impediments in the near-term. However, a few companies did cite potential impediments to achieving compliance. Impediments listed in the 2015 compliance status reports included, but were not limited to, the following concerns:

- Potential future supply and pricing constraints;
- Changes in Ohio law or PUCO rules that may limit the supply of qualified resources or expand the amount of qualified resources required which could create supply constraints that could impede a company's ability to achieve compliance.

The companies offered no suggestions about how to address the perceived impediments.

¹⁹ See R.C. 4928.64(C)(4)(a).

²⁰ See Ohio Adm.Code 4901:1-40-03(C).

The Public Utilities Commission of Ohio John R. Kasich, Governor Asim Z. Haque, Chairman

• •

180 E. Broad Street, Columbus, Ohio 43215-3793 800 | 686-PUCO (7826)

An Equal Opportunity Employer and Service Provider

This foregoing document was electronically filed with the Public Utilities

1.

Commission of Ohio Docketing Information System on

2/28/2017 3:39:59 PM

in

Case No(s). 17-0442-EL-ACP

Summary: Report electronically filed by Kristin L Braun on behalf of PUCO Staff